

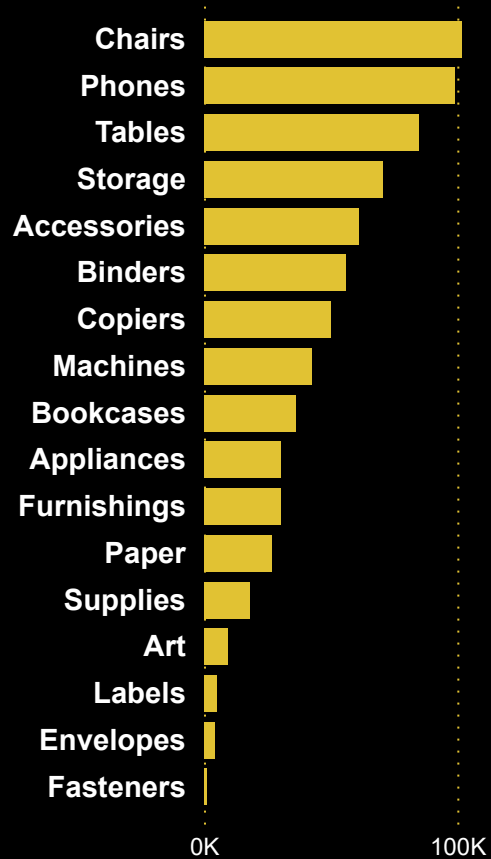


Total Sales (\$) **725K**

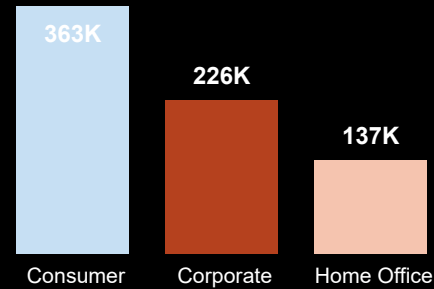
Total Profit (\$) **108K**

Total Quantity sold **12K**

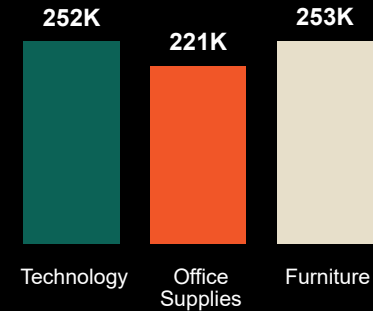
Sales by Sub-Category



Sales by Segment



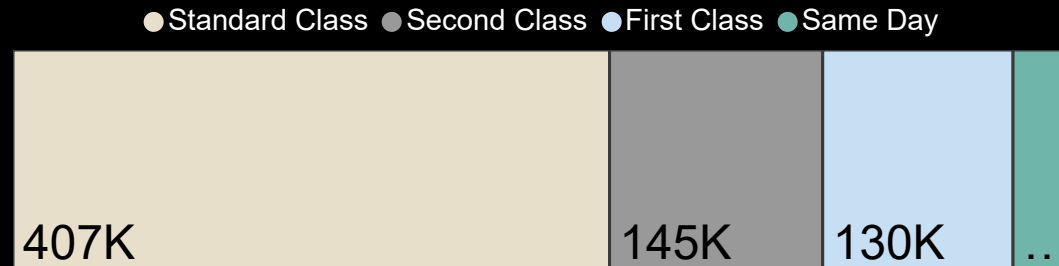
Sales by Category




Sales by State



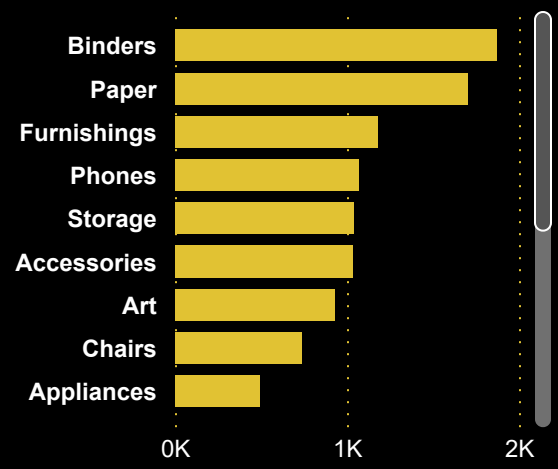
Sales by ShipMode



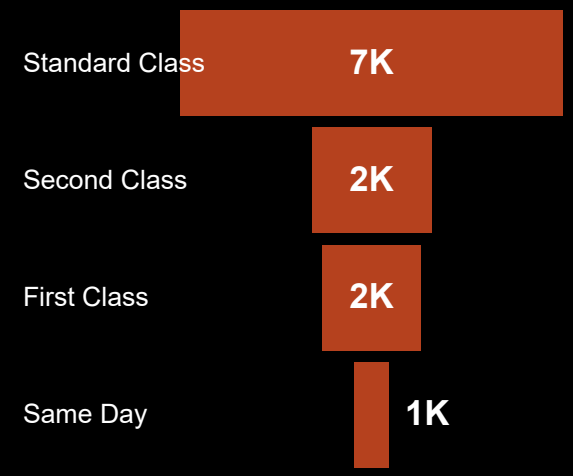
Sales & Profit (\$) by Year



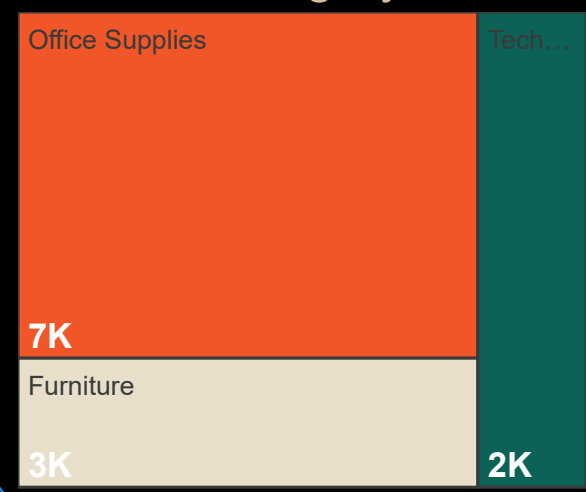
Sub-Category (Quantity Sold)



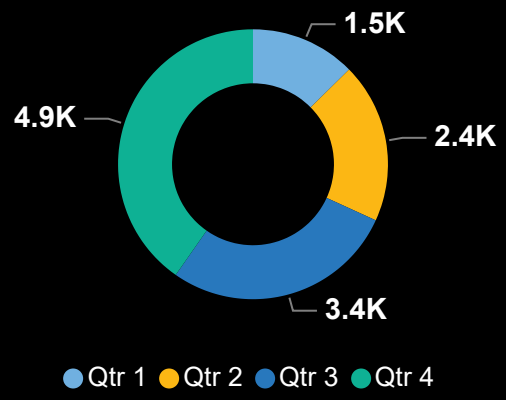
Quantity by ShipMode



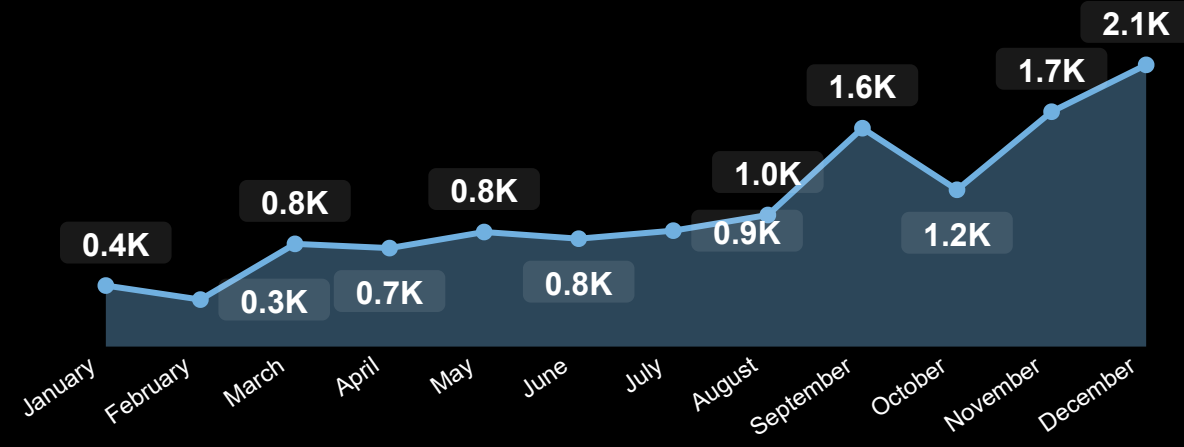
Quantity Sold by Category



Quantity Sold by Quarter



Quantity Sold by Month



Product Name	Sum of Quantity
Staples	216
Wilson Jones Clip & Carry Folder Binder Tool for Ring Binders, Clear	32
Cardinal EasyOpen D-Ring Binders	31
Eldon Wave Desk Accessories	30
Eldon Shelf Savers Cubes and Bins	29
Logitech P710e Mobile Speakerphone	29
Vinyl Sectional Post Binders	29
Dana Halogen Swing-Arm Architect Lamp	28
Memorex Micro Travel Drive 16 GB	28
4009 Highlighters by Sanford	27
Flat Face Poster Frame	27
GuestStacker Chair with Chrome Finish Legs	27
Bevis 36 x 72 Conference Tables	26
Bretford Rectangular Conference Table Tops	26
Fellowes Officeware Wire Shelving	26
Total	12266

Sub-Category
Accessories
Appliances
Art
Binders
Bookcases
Chairs
Copiers
Envelopes
Fasteners
Furnishings
Labels
Machines
Paper
Phones
Storage
Supplies
Tables

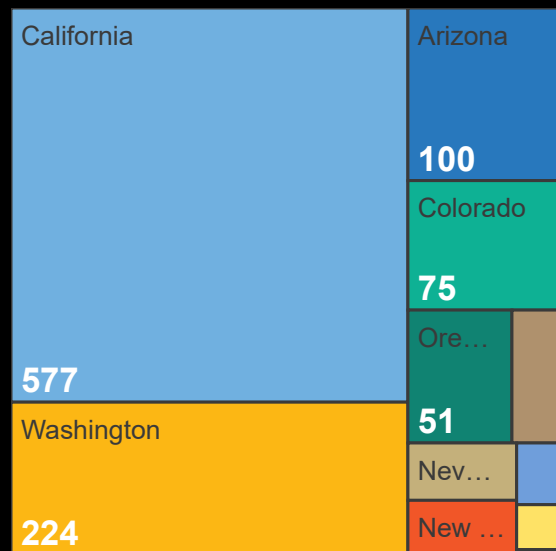
no:of Customers
686

Sales (\$)
725K

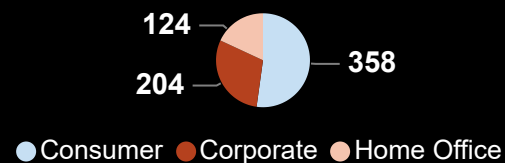
Transactions
3203

Profit (\$)
108K

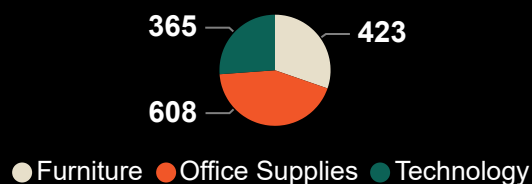
no:of Customers by
State



no:of Customers by
Segment



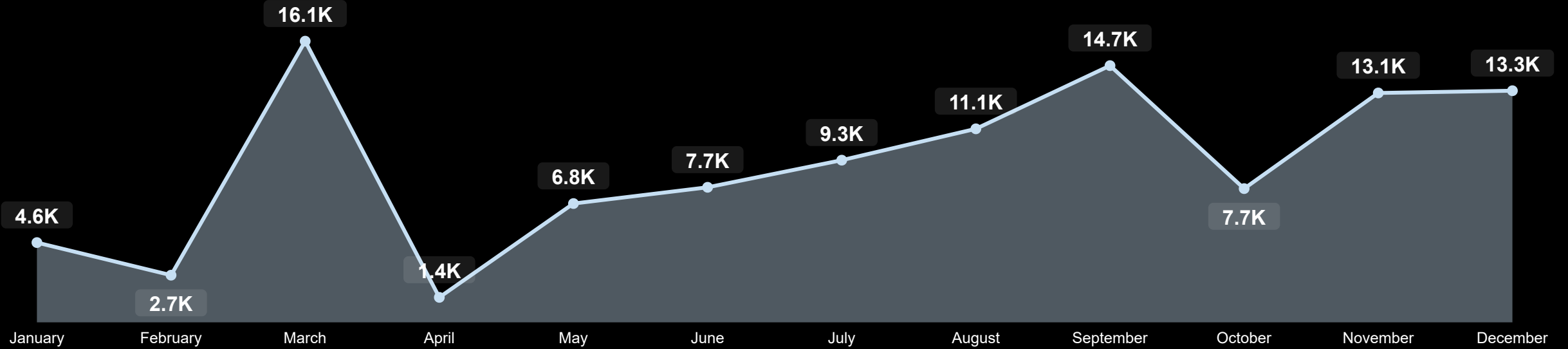
no:of Customers by
Category



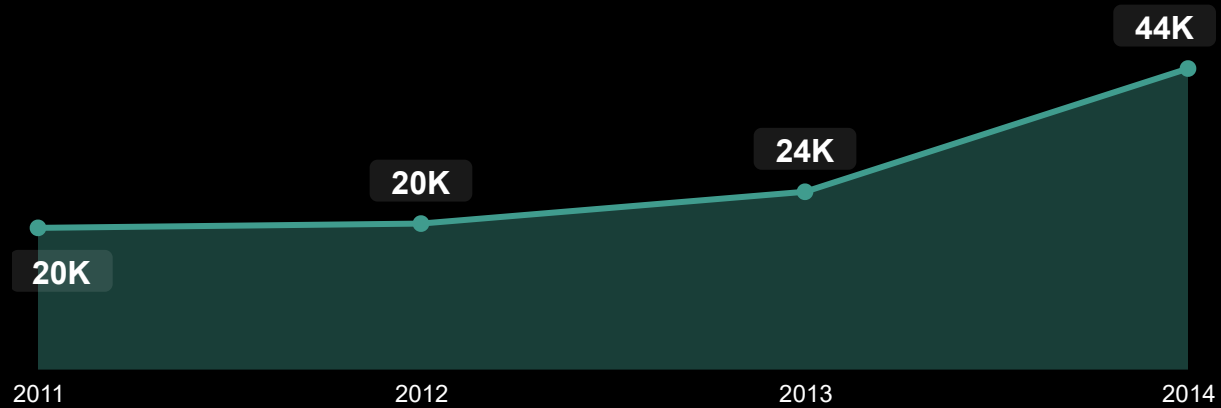
Customer Name	Sum of Profit	Sum of Quantity
Raymond Buch	6,807.09	23
Jane Waco	2,073.28	35
Fred Hopkins	1,991.90	25
Dennis Pardue	1,789.69	26
Robert Marley	1,598.51	17
Yana Sorensen	1,551.59	38
Alan Dominguez	1,535.89	17
Gary Hwang	1,185.40	49
Joseph Holt	1,148.73	31
Penelope Sewall	1,056.31	8
Jim Kriz	1,020.10	20
Harold Ryan	1,019.16	28
Rick Wilson	1,018.50	79
Ionia McGrath	975.77	19
Christopher Conant	965.86	10
Dan Reichenbach	951.53	30
Sample Company A	914.92	27
Erica Smith	910.83	23
Clay Ludtke	890.34	63
Karen Ferguson	878.44	34
William Brown	825.29	93
George Zrebassa	816.17	22
Marv Zewe	793.76	19
Total	1,08,418.45	12266



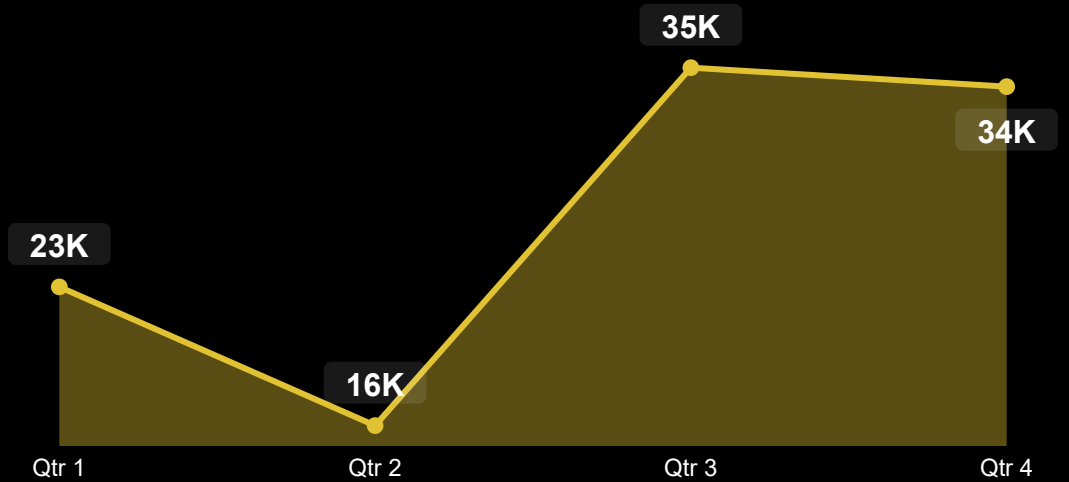
Profit(\$) by Month



Profit(\$) by Year



Profit(\$) by Quarter



Report Summary of Walmart Superstore:

Analysis of Sales:

- . Most sold items are chairs, phones, tables
- . California state has the biggest market for Walmart
- . Compared to previous 3-years, sales boomed in 2014

Analysis of Inventory:

- . Sales peak in 4th quarter during november & december
- . Staples & Clips are the most sold products
- . Office supplies is the most sold category

Analysis of Customers:

- . More than 80% of the customers are from California & Washington state
- . Technology category has the least no:of customers
- . Raymond Buch is the most valuable customer

Analysis of Profits:

- . Profit is least in 2nd quarter, highest in 3rd quarter.
- . Profit is maximum in the month if March
- . Profit increased gradually since 2011, and boomed in 2014.