

# HR ANALYTICS DASHBOARD

Human Resources

Research & Development

Sales

Count of Employee

1470

Attrition

238

Attrition Rate

16.1%

Avg Age

37

Avg Salary

6.5K

Avg Working Years

7.0

Attrition By Gender

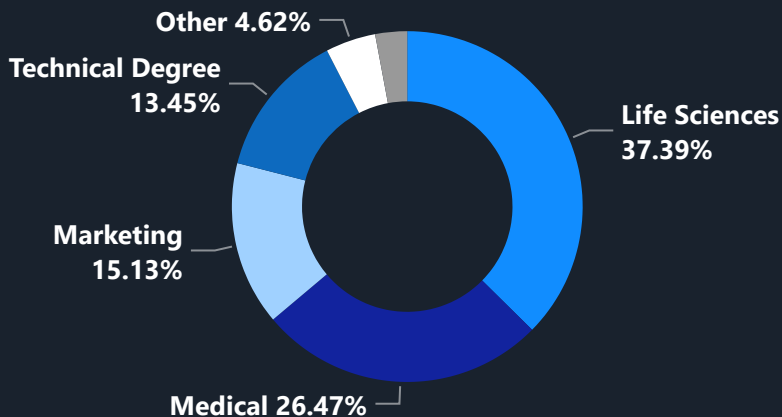
Male

140

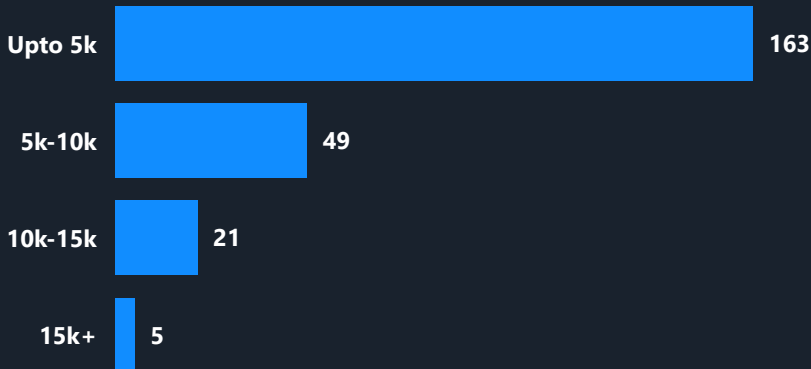
Female

78

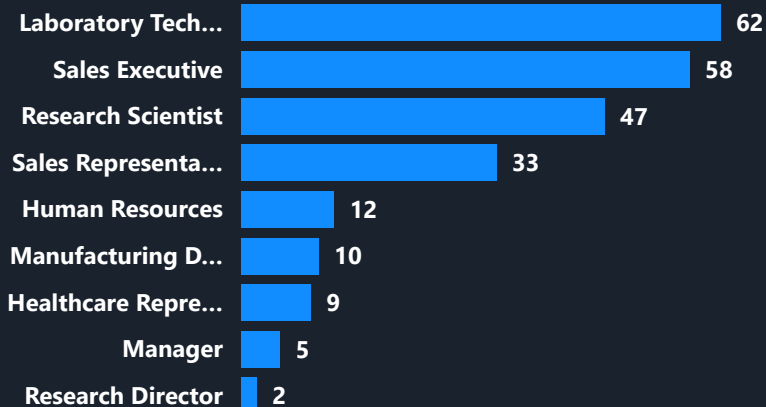
Attrition by Education Field



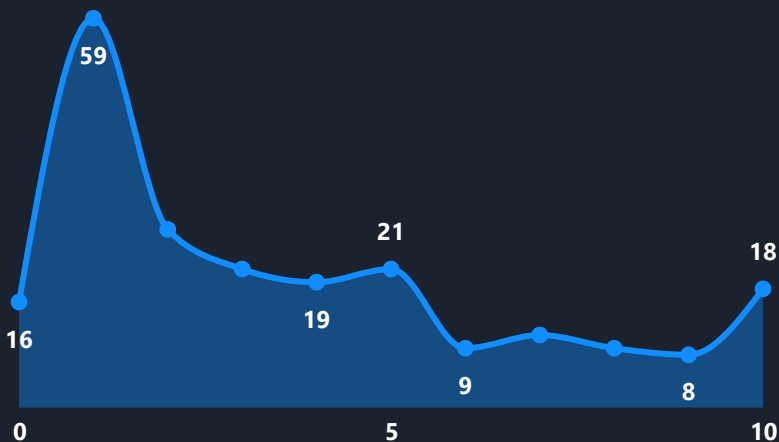
Attrition By SalarySlab



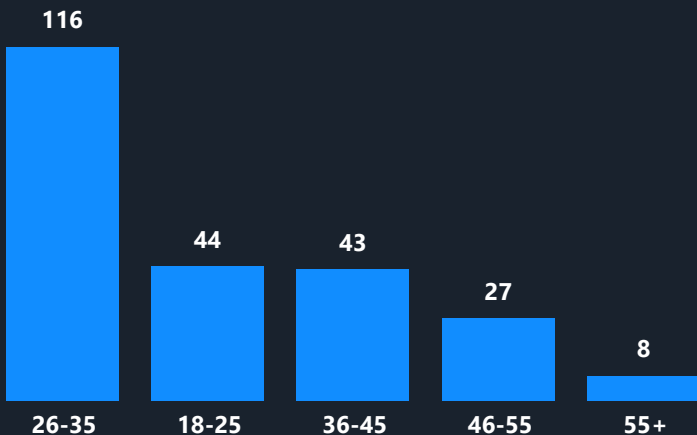
Attrition By Job Role



Attrition By Years At Company



Attrition By Age



Job Satisfaction by Job Role and Attrition Count

JobRole	1	2	3	4	Total
Healthcare Representative	2	2	1	4	9
Human Resources	5	2	3	2	12
Laboratory Technician	20	8	21	13	62
Manager	1	2	1	1	5
Manufacturing Director	2	2	4	2	10
Research Director	0	1	1	0	2
Research Scientist	13	10	15	9	47
Sales Executive	17	9	18	14	58
Sales Representative	7	10	9	7	33
Total	67	46	73	52	238