

Overview

Supply Chain Report

Overview

Product

Supplier

SKU

All

Supplier name

All

Total Revenue

₹578K

Total Cost

₹58K

Total Products Sold

46,099

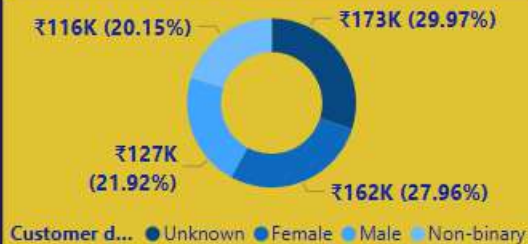
Avg Profit Margin %

86.07

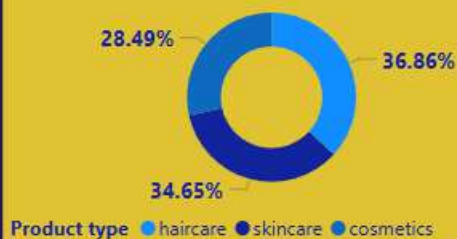
Stock Level

4,777


Total Revenue by Customer demographics




Avg Defect Rate % by Product type



Total Revenue by SKU



Total Revenue by Product type



Total Revenue by Shipping carriers



Product Insights

Supply Chain Report

Overview

Product

Supplier


SKU

All

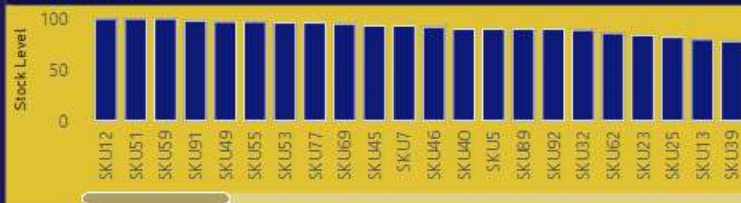
Supplier name

All

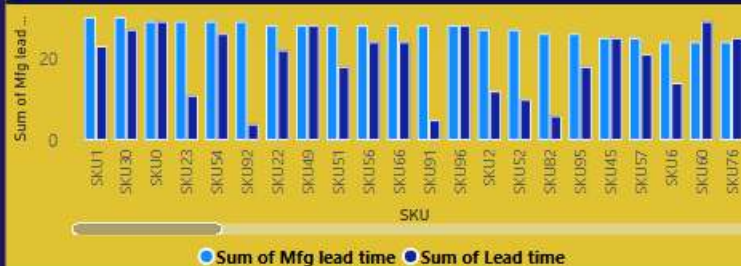
Order Quantities



Stock Levels



Lead Time



Total Revenue

₹578K

Total Products...

46,099

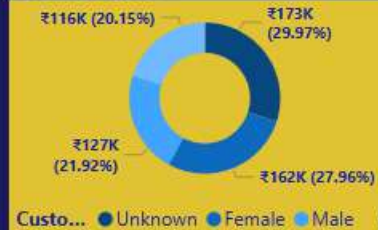
Stock Level

4,777

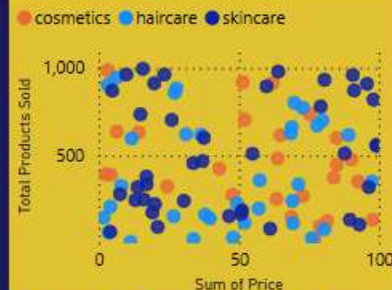
Order Quantity

5K

Total Revenue by Customer demographics



Price and Total Products Sold by SKU and Product Type



Supplier Insights

Supply Chain Report

Overview

Product

Supplier

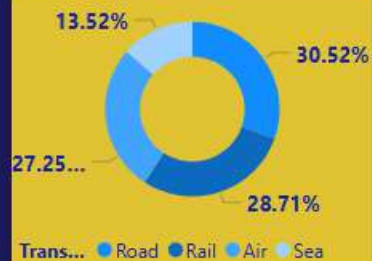
SKU

All

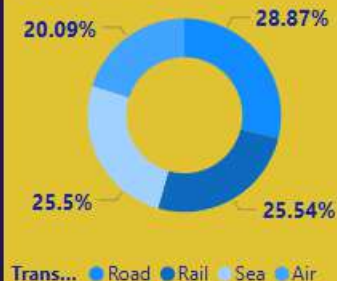
Supplier name

All

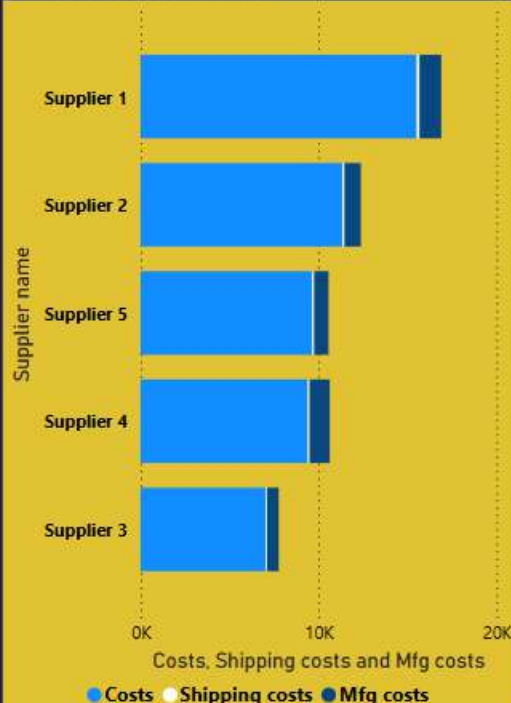
Total Cost by Transportation modes



Avg Defect Rate % by Transportation modes



Different Costs Involved



Supplier name

Stock Level

Supplier 1	1,142
Supplier 2	1,022
Supplier 3	654
Supplier 4	1,061
Supplier 5	898

Price and Total Products Sold by SKU and Product Type

