

# Yplot2d\_wf Presets



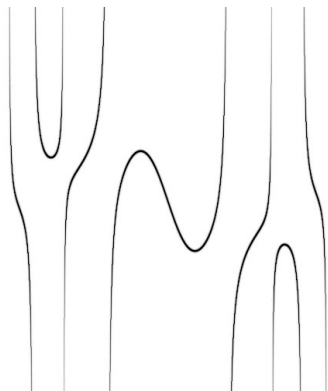
0



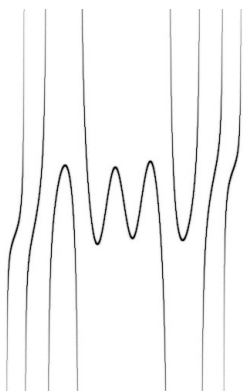
1



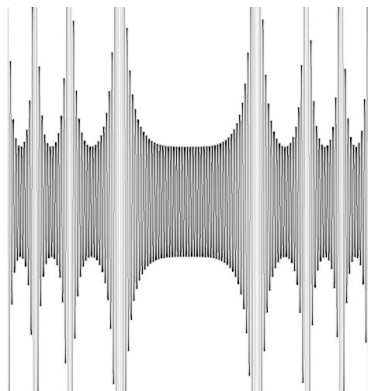
2



3



3, a=6.5



3, a=125



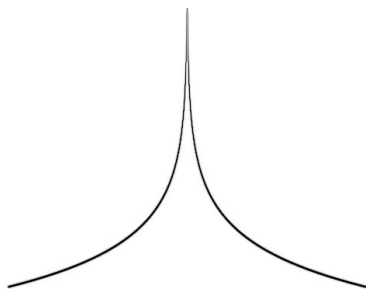
4



4, a=0.25



4, a=0.2



5




6

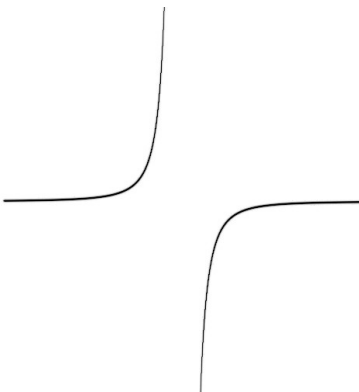


6, a=2.2


# Yplot2d\_wf Presets




7



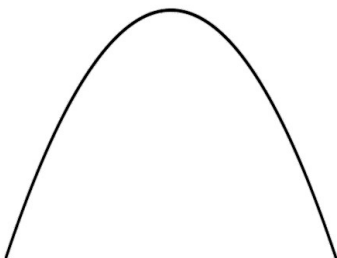
7, a=-2.5



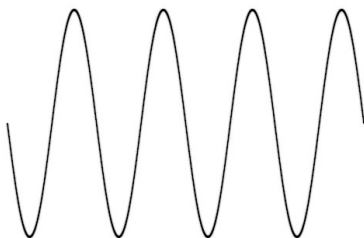
8: Line



9: Power



9: Power, a=2



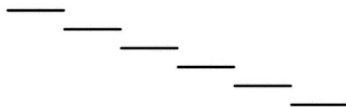
10: Sine wave



11: Square wave



12: Triangle wave



13: Floor