

## Instructions for purchasing Tinkerplots 2.3®

1. Go to the following website: <https://www.tinkerplots.com/get>
2. It should take you to a page that looks like this:

**Download TinkerPlots 2.3**

TinkerPlots will run in Preview mode until you purchase a license (below).

☐ I have read and agree to the [TinkerPlots Software License Agreement](#).

- [TinkerPlots v2.3.0 Mac OS X Installer](#) (26.7 MB)
- [TinkerPlots v2.3.0 Windows Installer](#) (18.1 MB)

**Purchase license(s) for TinkerPlots 2**

Price per computer (United States Dollar)

License duration	1 - 49 computers	50 - 99 computers	100+ computers
1 year		7 USD	
Never expires	20 USD	12 USD	9 USD

**Your purchase**

Number of computers:

Duration: ☒ 1 year ☐ Never expires

Currency of transaction:

**Total cost: 7.00 USD (United States Dollar)**

**License Agreement**

☒ I have read and agree to the [TinkerPlots Software License Agreement](#).

**Proceed to payment**

3. You'll want to leave **Number of Computers** at 1 and a **Duration** of 1 year as shown above.
4. Read the Tinkerplots software License Agreement and check the box if you agree. Next, click **Proceed to payment**.
5. Submit your payment information on the next page.

**Purchase license**

1 license (expires after one year)

Total cost: 7.00 USD (United States Dollar)




**Your details**

Email address your activation codes will be sent to.

☒ Notify me of updates to TinkerPlots

Your name / Institution name (optional) will be printed on your invoice.

**Credit Card Details**

Card Number

Security Code

Expiration: MM / YYYY

**Submit Payment**

6. Once your purchase is complete, you will want to click on **Get Tinkerplots 2.3** on the left-hand side.



Home

About

Get TinkerPlots

**Get TinkerPlots 2.3**

System Requirements

Network Installation

Software License Agreement

## Payment complete

You will receive an email shortly containing your TinkerPlots activation code.

If you do not receive this email, please check your spam filter.

7. Choose the platform (Windows or Mac) that you want to install and click on the appropriate link. You'll have to check the license agreement box again.

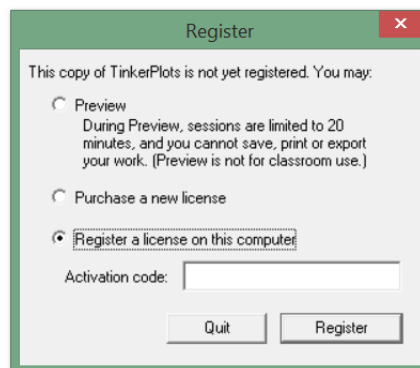
## Download TinkerPlots 2.3

TinkerPlots will run in Preview mode until you purchase a license (below).

☒ I have read and agree to the [TinkerPlots Software License Agreement](#).

- [TinkerPlots v2.3.0 Mac OS X Installer](#) (26.7 MB)
- [TinkerPlots v2.3.0 Windows Installer](#) (18.1 MB)

8. Click **Run** on the installer file that pops up and follow the wizard instructions.
9. Once the installer finishes, click Finish and enter your registration code that pops up as shown below.



10. When Tinkerplots opens it should look like this:

