

---

**CEMA**

# Health Management System Presentation

Approach, Design and Solution

---

# Table of contents

01

Introduction

02

Approach

03

System Design

04

Solution

05

API Exposure

06

Conclusion

---

---

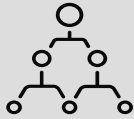
# Introduction

**Purpose:** A basic health information system for managing clients and health programs.

**Objectives:**

- ★ Create and manage health programs
- ★ Register new clients and enroll them to different programs
- ★ Search and view client profiles
- ★ Expose data via a secure API

# Approach



## RAD Methodology

Create and deploy software applications quickly, adapting to new inputs along the process



## Modularity

Independent, self-contained modules to allow managing and scalability



## API-first Approach

Priority on designing and documenting the RESTful API to allow better structure and reusability

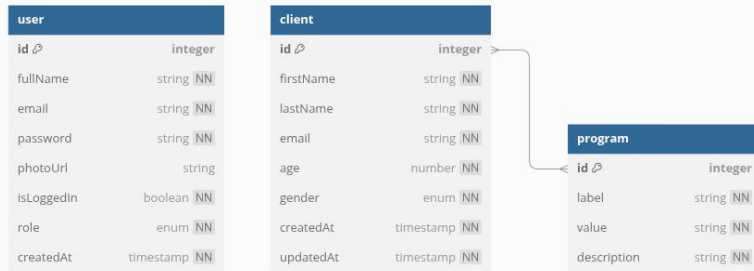
# System Design

## Entities:

- ❖ User (Doctor)
- ❖ Client
- ❖ Program (Health program)

## Relationships:

- ❖ A client can be enrolled in multiple programs
- ❖ A single program can have multiple clients



Entity Relationship Diagram

# Solution

**Frontend:** Modern dashboard made with Vue.js

**Backend:** Secure REST API server made by NestJS

**Database:** Relational Database made with PostgreSQL



*Users*



*API*



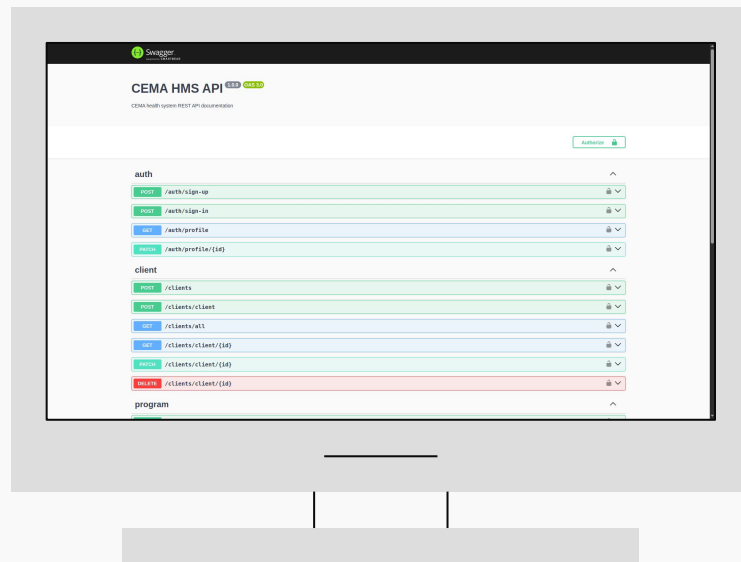
*Database*

# API Exposure

Valid JWTs used for authorization

## Key features:

- ★ Create health programs
- ★ Register new clients
- ★ Enroll clients to programs
- ★ Search clients by name
- ★ Retrieve a client's profile and their enrolled programs - unprotected to allow access by unauthenticated users



---

# Conclusion

The REST API is easy to integrate for consumption by different applications:

- Provides authentication and authorization right out of the box
  - Modularized to allow easy scalability and management
  - Works with PostgreSQL databases which provide extensive features for data retrieval and manipulation
-