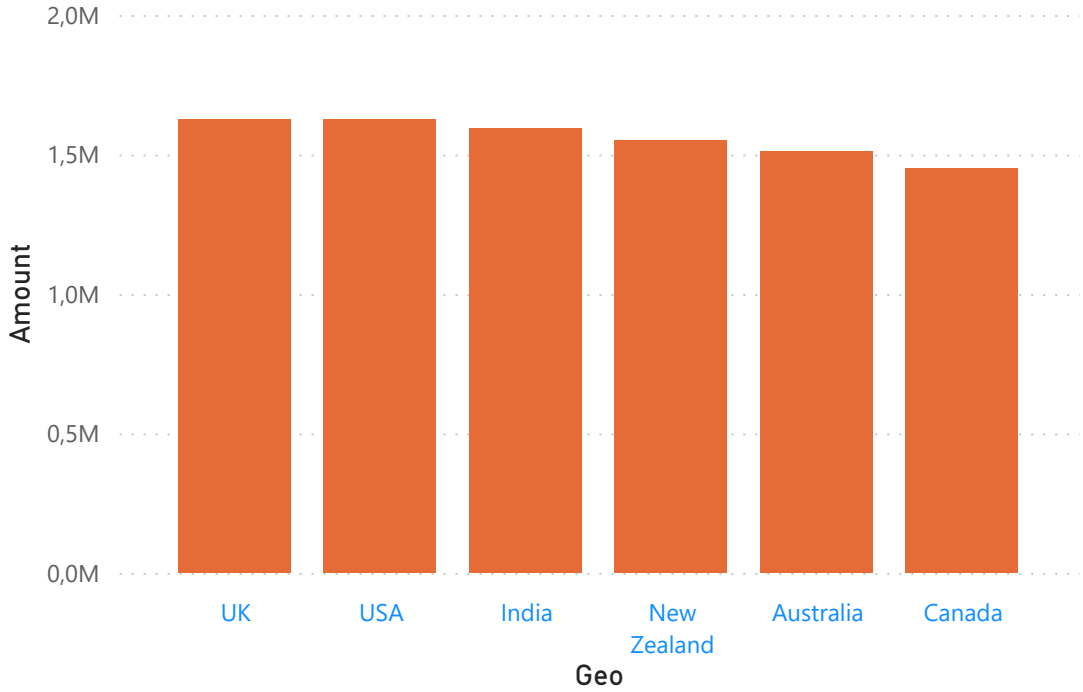
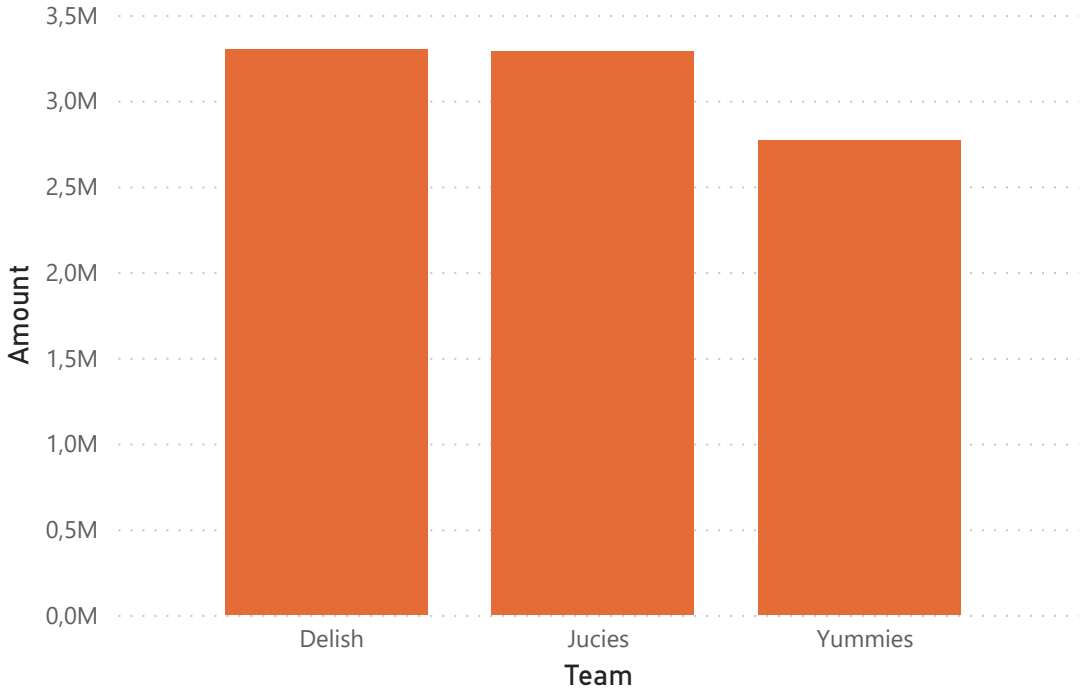


Amount by Geo



Amount by Team



Category

- ☐ Bars
- ☐ Bites
- ☐ Other



\$9M

Total Amount

\$4M

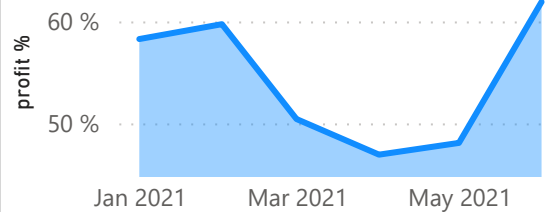
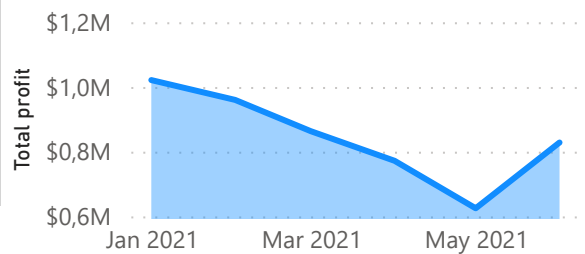
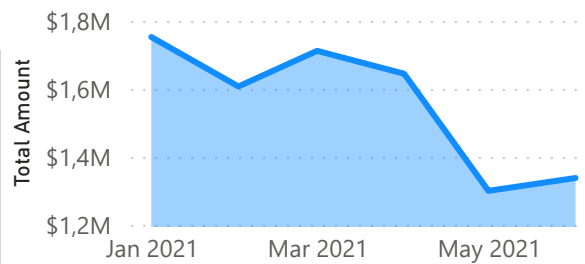
Total cost







\$5M

Total profit

54 %

profit %



Sales person	Picture	Total profit	profit %	?
Barry Faughny		\$192.523	49,38 %	👍
Joby Sorrel		\$239.422	52,58 %	👍
Jennison Crosswaite		\$205.245	47,22 %	👍
Junar Cockshoot		\$260.894	51,55 %	👍
Curtice Advani		\$256.930	61,26 %	👍
Kaine Padly		\$294.063	60,78 %	👍
Total		\$5.070.240	54,20 %	👍

### Team

- ☐ Delish
- ☐ Jucies
- ☐ Yummies

Product	Total Amount	profit %	?
50% Dark Bites	\$375.228	51,43 %	👍
70% Dark Bites	\$421.134	62,35 %	👍
99% Dark & Pure	\$439.628	62,78 %	👍
Almond Choco	\$388.668	63,34 %	👍
Caramel Stuffed Bars	\$428.183	59,57 %	👍
Choco Coated Almonds	\$431.606	84,09 %	👍
Fruit & Nut Bars	\$433.713	76,68 %	👍
Manuka Honey Choco	\$431.655	52,62 %	👍
Milk Bars	\$412.720	63,57 %	👍
Mint Chip Choco	\$431.935	69,81 %	👍
Orange Choco	\$459.263	75,06 %	👍
Peanut Butter Cubes	\$417.760	87,67 %	👍
Total	\$9.354.282	54,20 %	👍