





Instructions for Typing with the Underdot Keyboard



Repeatedly tapping  (semicolon) after typing a letter will rotate through the following list of alternate letters.









Lowercase	Uppercase
a ȁ ǣ	A Ȧ Ǽ
e ȳ	E ȼ
i ȩ	I Ȧ
o ȯ	O Ȱ
u ȱ	U Ȳ
b Ȣ	B Ȥ
c Ȥ	C ȥ
d Ȧ	D Ȩ
g Ȩ	G Ȭ
h Ȭ	
k Ȯ	K Ȱ
n Ȱ ȱ	N Ȳ ȳ
s ȳ	S Ȥ
v Ȥ	V ȥ
y ȥ	Y Ȧ
z Ȧ	Z Ȱ
Special Character Rotations	
\$ Ȭ €	
? ' !	

Typing Tone and Nasalization

Tone characters are typed after the letter. Tap the  key (it is in the upper left corner of your keyboard) to rotate through each of the tones. Tap either  or  to add or remove a nasalization mark.

Typing Control Characters

Keys such as  that have special functions in the Underdot Keyboard are typed by holding  and typing the character.

Type This	To Get
Hold  and tap  to get	;
Hold  and tap  to get	=
Hold  and tap  to get	~
Hold  and tap  to get	`