

Formação Power BI Analyst

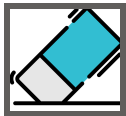
Desafio de projeto da DIO

Sales Report

Selecione a

01/09/2013

01/12/2014



118,73 Mi

Soma de Sales

1,13 Mi

Soma de Units Sold

9,21 Mi

Soma de Discounts

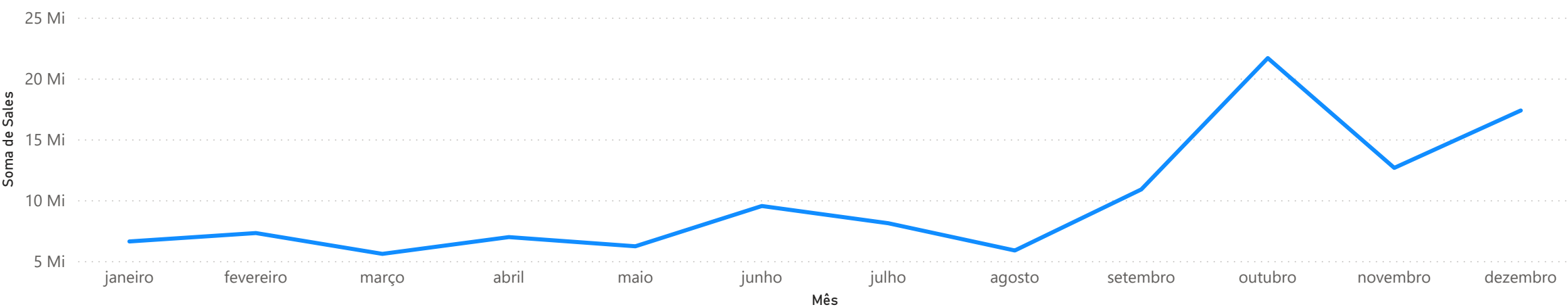
127,93 Mi

Soma de Gross Sales

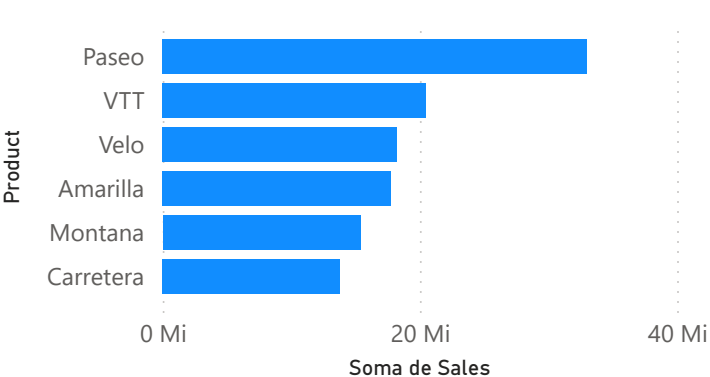
101,83 Mi

Soma de COGS

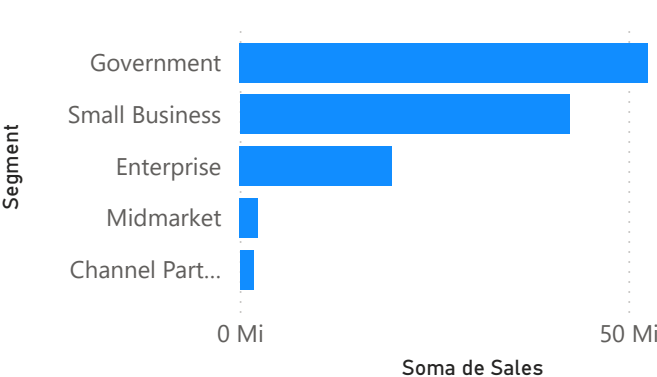
Soma de Sales por Mês



Soma de Sales por Product



Soma de Sales por Segment



Soma de Profit por Country



Formação Power BI Analyst

Desafio de projeto da DIO

Profit Report

2013

2014

Ano 2014

Country

Soma de Profit
16.893.702,26

2013
3.878.464,51

2014
13.015.237,75

Canada
2.725.557,11

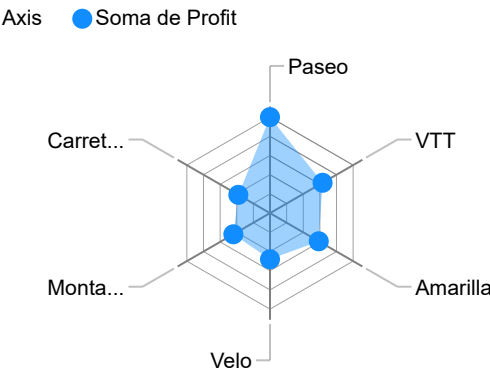
France
2.969.688,61

Germany
2.562.169,35


Mexico
2.314.852,85

United States of Ameri...
2.442.969,84

Soma de Profit por Product



Soma de Profit por Segment



Soma de Profit por Trimestre

