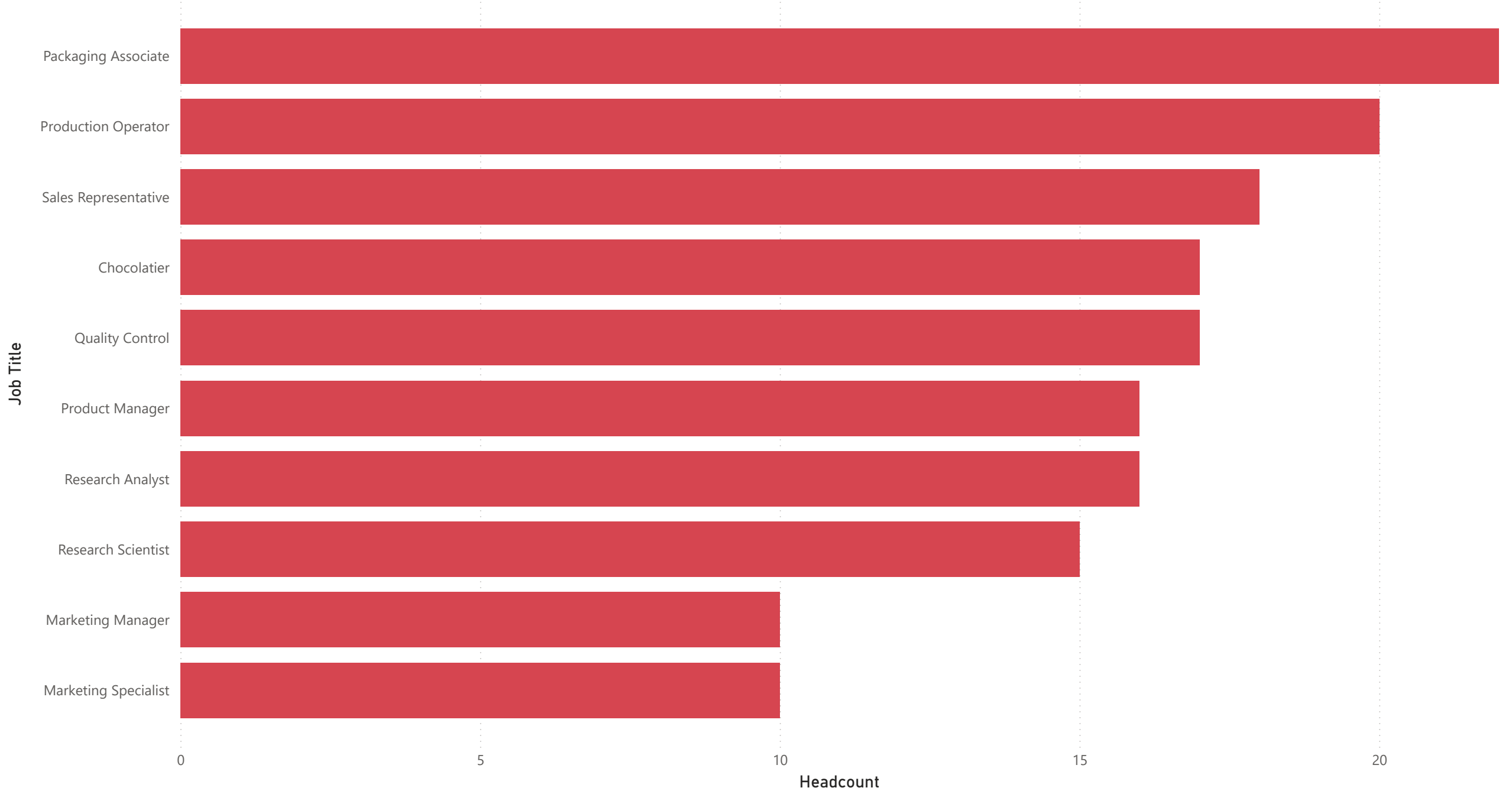
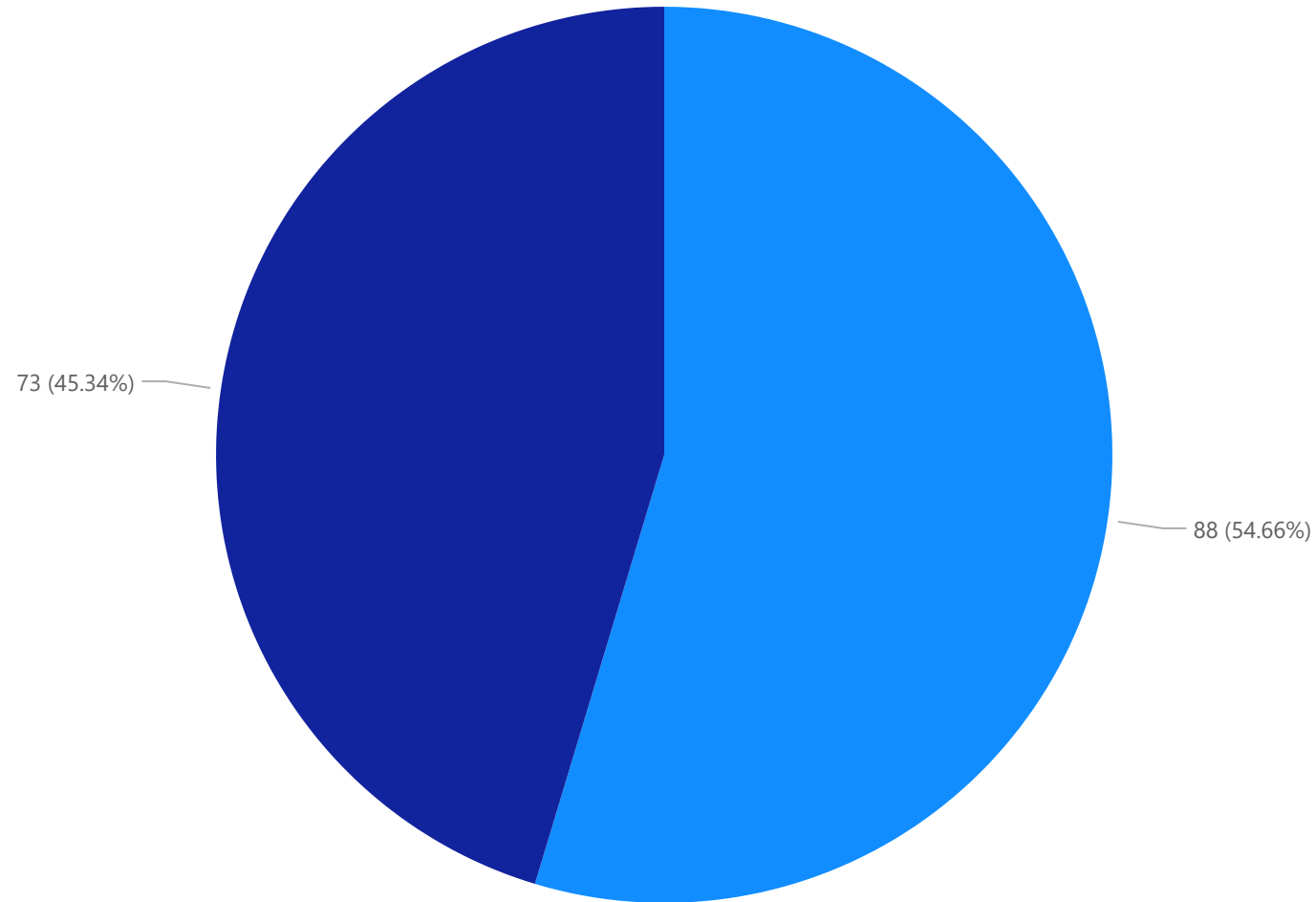


Headcount by Job Title



Headcount by Gender



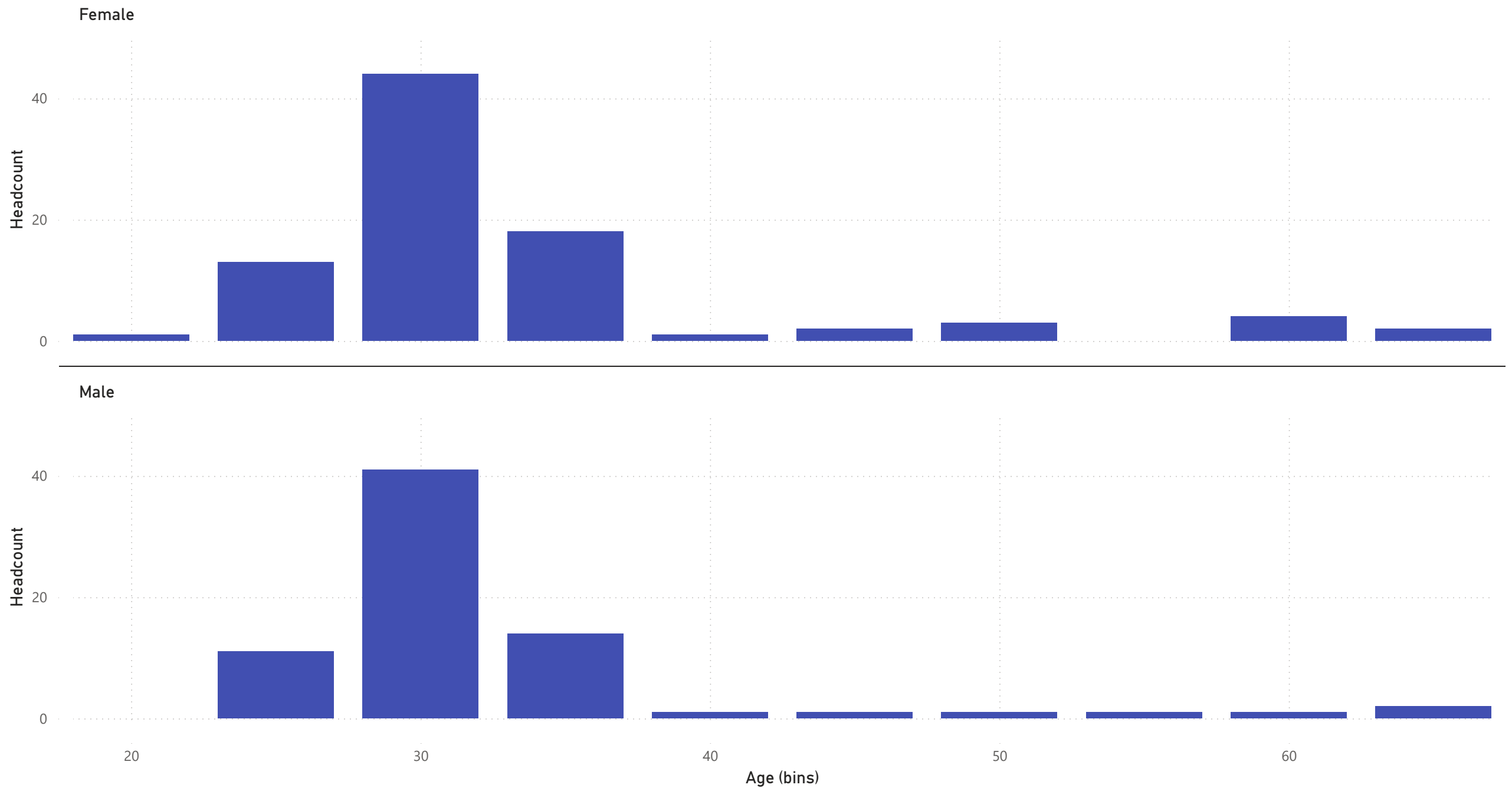
Gender

- Female
- Male

Job Title

- ☐ Chocolatier
- ☐ Marketing Manager
- ☐ Marketing Specialist
- ☐ Packaging Associate
- ☐ Product Manager
- ☐ Production Operator
- ☐ Quality Control
- ☐ Research Analyst
- ☐ Research Scientist
- ☐ Sales Representative

Headcount by Age (groups of 5) and Gender

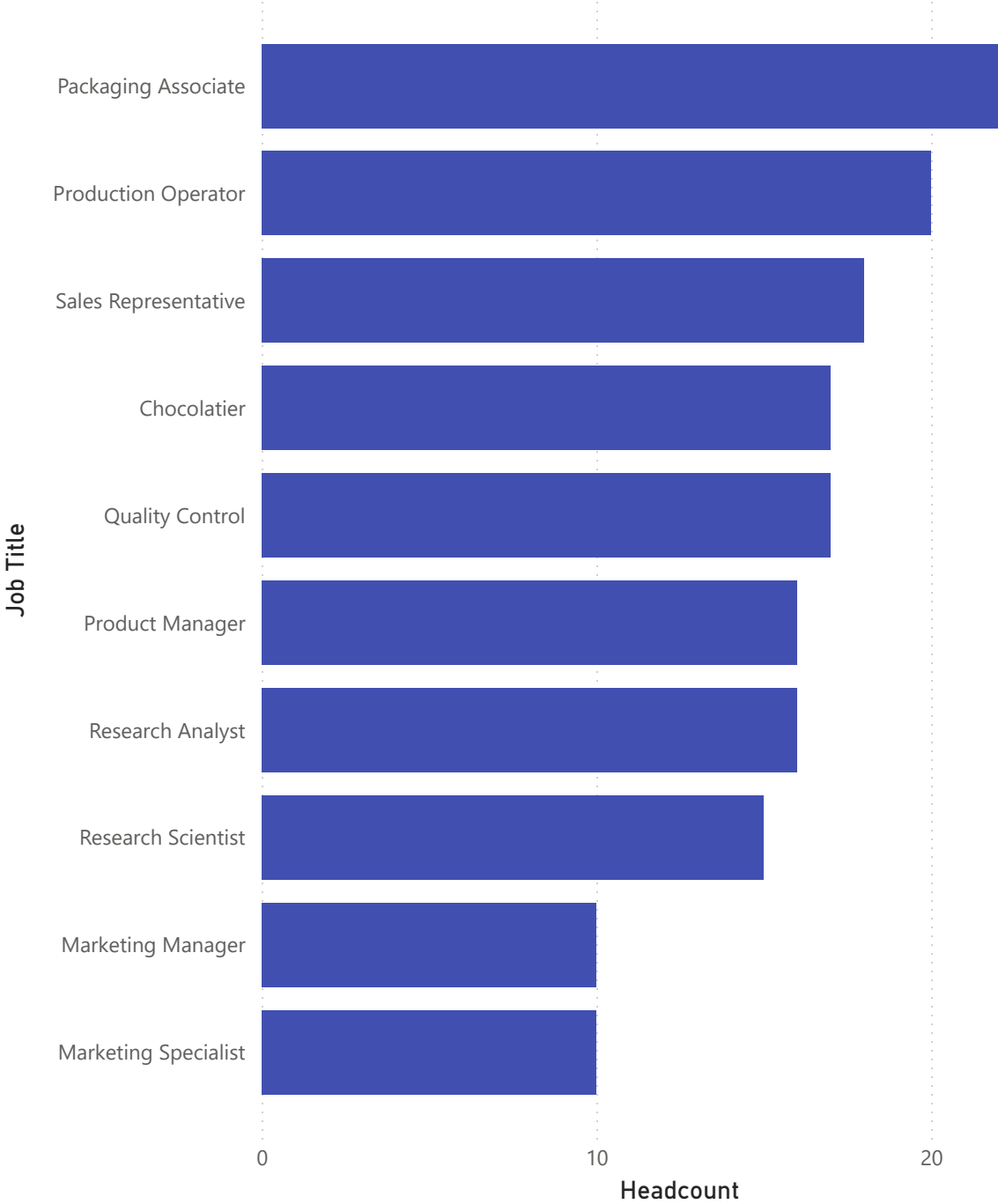


Salary Breakdown by Job Title

Job Title	Avg. Salary	Headcount	Min. Salary	Max. Salary
Product Manager	\$82,825	16	\$80,700	\$85,000
Research Scientist	\$77,567	15	\$76,100	\$79,300
Marketing Manager	\$73,530	10	\$70,800	\$74,900
Marketing Specialist	\$62,170	10	\$60,700	\$63,600
Research Analyst	\$57,813	16	\$55,600	\$60,000
Chocolatier	\$52,176	17	\$51,000	\$54,900
Sales Representative	\$47,511	18	\$45,500	\$49,800
Quality Control	\$43,135	17	\$41,500	\$45,000
Production Operator	\$37,500	20	\$33,000	\$39,800
Packaging Associate	\$33,409	22	\$28,900	\$36,200
Total	\$54,231	161	\$28,900	\$85,000

- Job Title
- ☐ Chocolatier
- ☐ Marketing Manager
- ☐ Marketing Specialist
- ☐ Packaging Associate
- ☐ Product Manager
- ☐ Production Operator
- ☐ Quality Control
- ☐ Research Analyst
- ☐ Research Scientist
- ☐ Sales Representative

Headcount by Job Title



Top 3 Employees by Salary

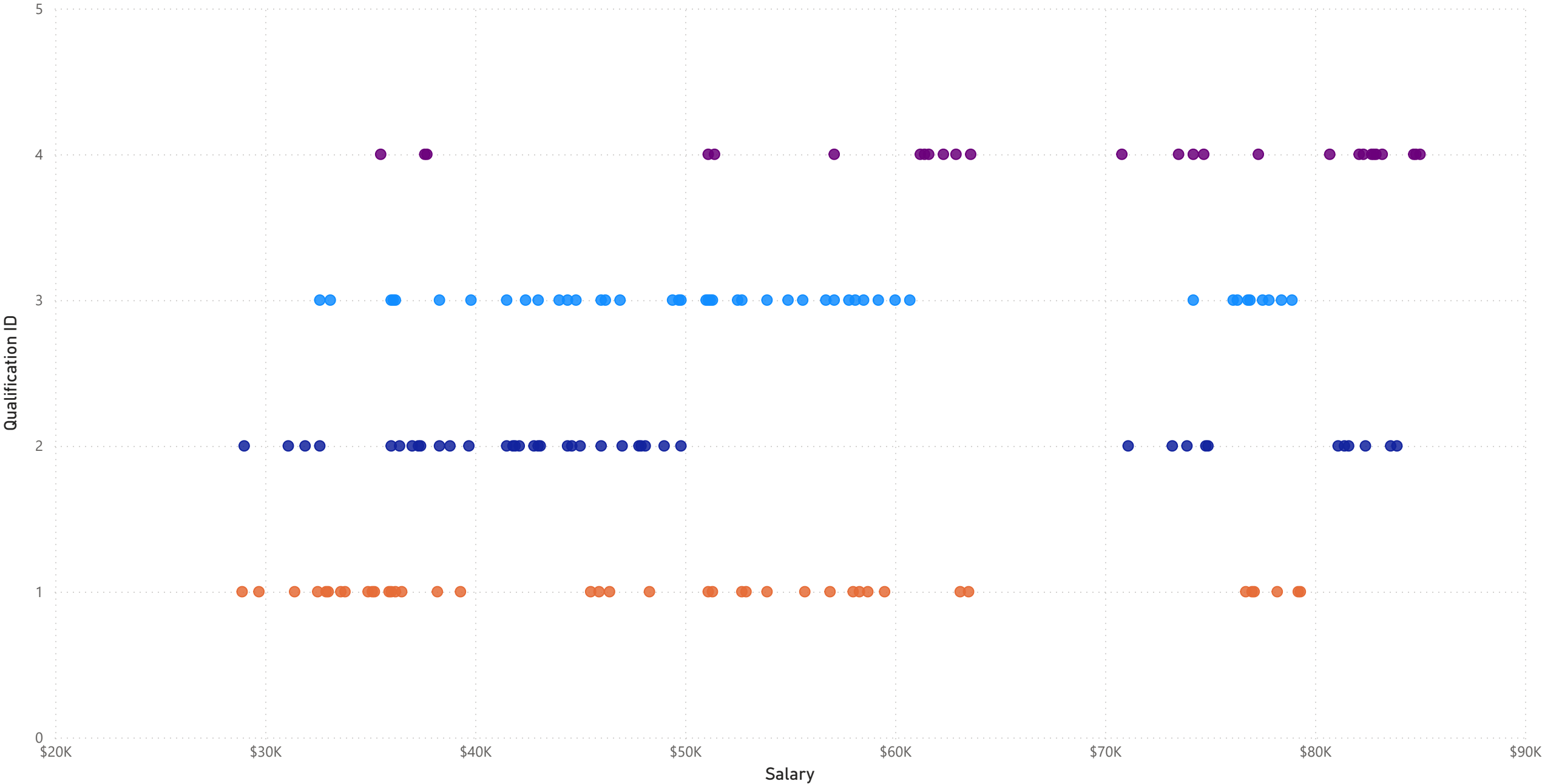
Name	Emp ID	Gender	Job Title	Sum of Salary
Aarav Verma	AC0121	Male	Product Manager	\$85,000
Ambros Murthwaite	AC0052	Female	Product Manager	\$84,800
Shayne Stegel	AC0073	Male	Product Manager	\$84,700

Bottom 3 Employees by Salary

Name	Emp ID	Gender	Job Title	Sum of Salary
Allene Gobbet	AC0054	Male	Packaging Associate	\$29,000
Husein Augar	AC0011	Male	Packaging Associate	\$28,900
Virginia McConville	AC0044	Male	Packaging Associate	\$29,700

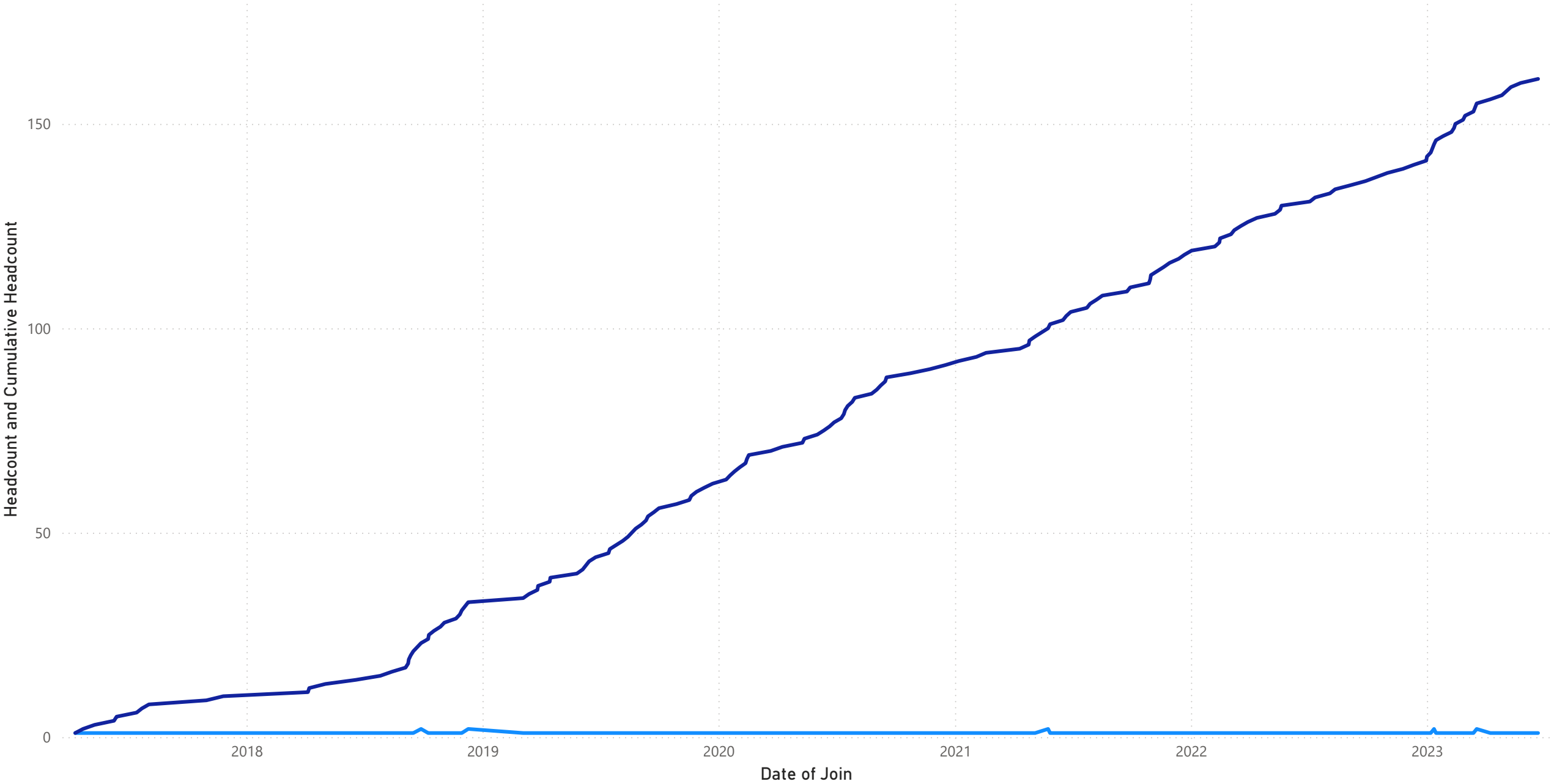
Scatter Chart of Qualification vs. Salary

Qualification ● Bachelor's Degree ● Diploma ● High School Diploma ● Master's Degree



Staff Growth

Headcount Cumulative Headcount



First Letters

- ☒ A
- ☐ B
- ☐ C
- ☐ D
- ☐ E
- ☐ F
- ☐ G
- ☐ H
- ☐ J
- ☐ K
- ☐ L
- ☐ M
- ☐ N
- ☐ O
- ☐ P
- ☐ R
- ☐ S
- ☐ T
- ☐ V
- ☐ W
- ☐ Z



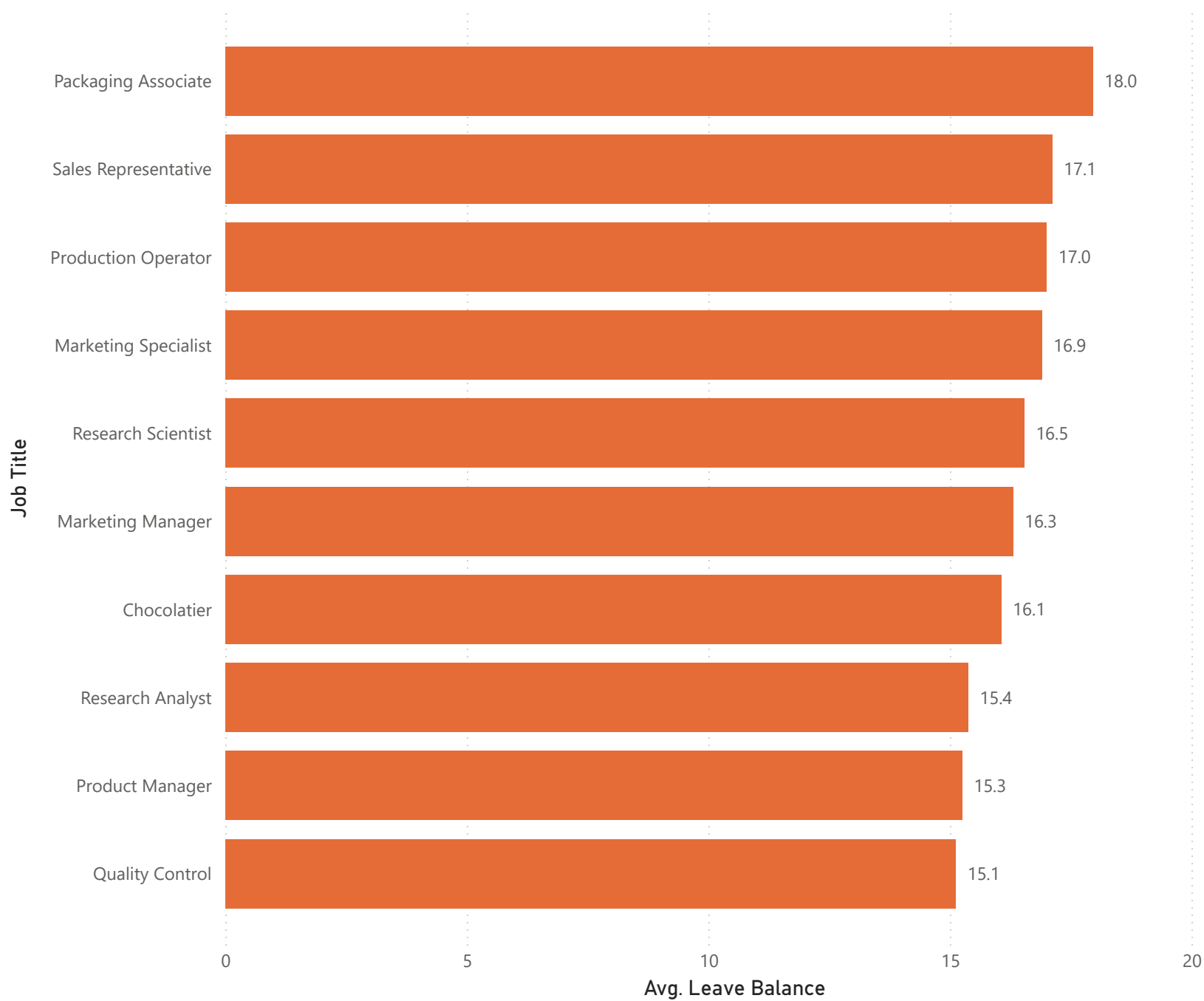
Employee Filter

Emp ID	Name	Job Title	Sum of Salary
AC0121	Aarav Verma	Product Manager	\$85,000
AC0052	Ambros Murthwaite	Product Manager	\$84,800
AC0103	Aarav Shah	Product Manager	\$82,800
AC0093	Anvi Verma	Product Manager	\$81,100
AC0133	Aanya Trivedi	Research Scientist	\$79,200
AC0097	Aanya Kapoor	Research Scientist	\$78,900
AC0151	Aanya Singh	Research Scientist	\$78,200
AC0115	Aanya Singh	Research Scientist	\$77,100
AC0075	Agnes Collicott	Marketing Manager	\$74,800
AC0084	Almond Joy	Marketing Specialist	\$61,400
AC0147	Anika Joshi	Research Analyst	\$59,500
AC0129	Anika Singh	Research Analyst	\$58,300
AC0009	Andria Kimpton	Research Analyst	\$58,100
AC0111	Anika Chawla	Research Analyst	\$58,000
AC0104	Anaya Gupta	Chocolatier	\$53,900
AC0158	Anaya Agarwal	Chocolatier	\$52,900
AC0039	Archibald Filliskirk	Chocolatier	\$52,700
AC0122	Anaya Choudhary	Chocolatier	\$52,700
AC0140	Anaya Agarwal	Chocolatier	\$51,100
AC0119	Avani Agarwal	Production Operator	\$39,700
AC0101	Avani Malhotra	Production Operator	\$38,800
AC0128	Aarush Verma	Production Operator	\$37,600
AC0155	Avani Iver	Production Operator	\$37,400

30

Headcount

Leave Balance over 20 Days



Headcount by Gender

