



HOSPITAL ER ANALYSIS

Count of Patients
9216

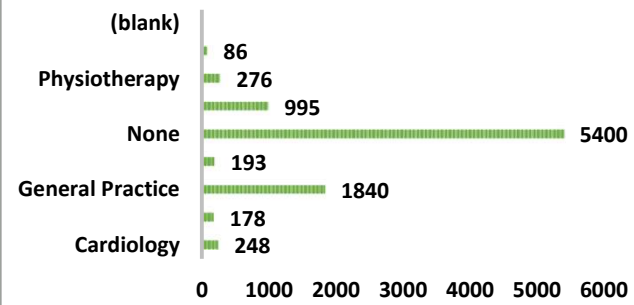
Average patient
waittime
35.260

Average patient age
39.855

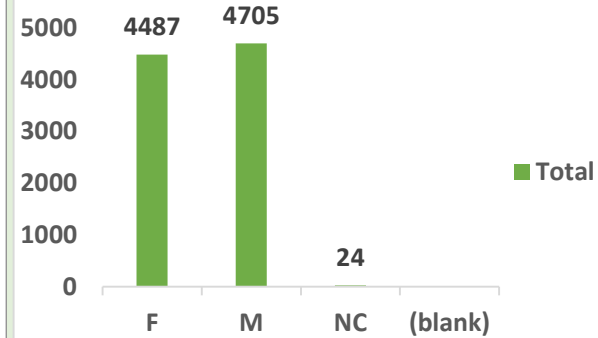
Female Patients
4487

Male Patients
4705

TOTAL PATIENTS AGAINST
DEPARTMENTS REFERRED



Patient Gender Count



COUNT OF PATIENT SAT SCORE



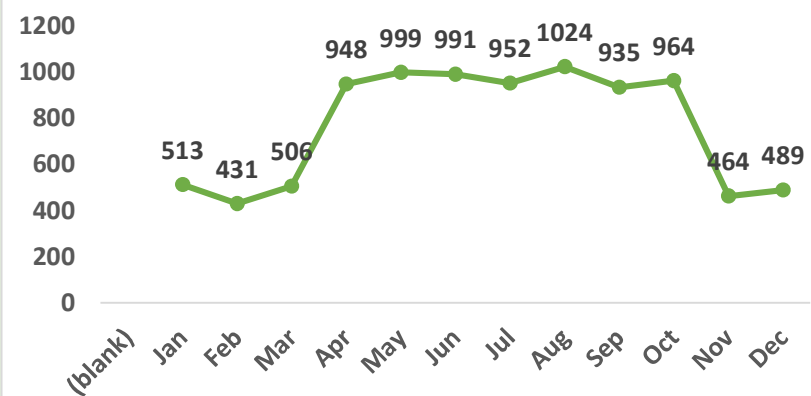
patient_race

African American
Asian
Declined to Identify
Native American/Al...
Pacific Islander

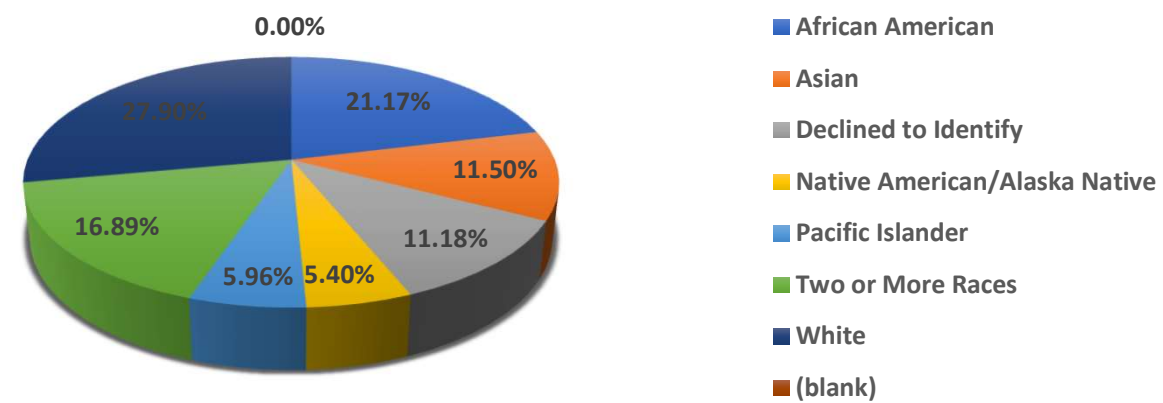
date

All Periods QUARTERS ▾
2019 2...
Q1 Q2 Q3 Q4 Q1
◀ ▶

Monthly Count of Department referral



Percentage of Patients Race



department_refe...

Cardiology
Gastroenterology
General Practice
Neurology