

I decided to attach the final project that I created for the end of the course in Data analyst. The project concerns an analysis of the trips made in the years 2023 and 2024 with further analyses regarding travelers, costs, transportation, accommodation, age of travelers and gender. For this project, I used tools such as Excel, PowerBi and Canva for the logo's creation.



TravellerID

- ☐ 1
- ☐ 2
- ☐ 3
- ☐ 4
- ☐ 5
- ☐ 6
- ☐ 7
- ☐ 8
- ☐ 9

Nationality

- ☐ American
- ☐ Australian
- ☐ Brazilian
- ☐ British
- ☐ Canadian
- ☐ Chinese
- ☐ Dutch
- ☐ Greece
- ☐ Hong Kong

## DESTINATIONS

Top 3 destinations



7  
AverageTripDuration

Trips in 2023 and in 2024 compared



Destination map



Destinations x

Accommodation/Transport

Cost

Travellers info

+



## ACCOMMODATION AND TRANSPORT

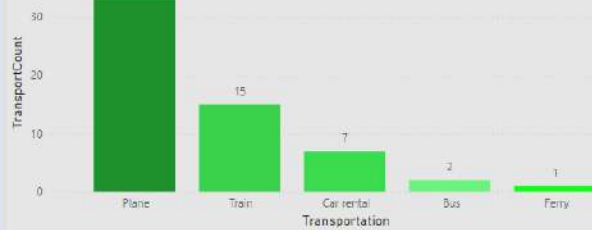
TravellerID

- ☐ 1
- ☐ 2
- ☐ 3
- ☐ 4
- ☐ 5
- ☐ 6
- ☐ 7
- ☐ 8
- ☐ 9

Nationality

- ☐ American
- ☐ Australian
- ☐ Brazilian
- ☐ British
- ☐ Canadian
- ☐ Chinese
- ☐ Dutch
- ☐ Greece
- ☐ Hong Kong

Most used transport



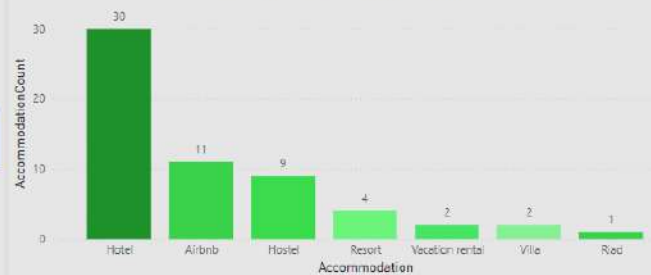
Summary transport table

Transportation	TransportCount
Plane	34
Train	15
Car rental	7
Bus	2
Ferry	1
Totale	59

Summary accommodation table

Accommodation	AccommodationCount
Hotel	30
Airbnb	11
Hostel	9
Resort	4
Vacation rental	2
Villa	2
Riad	1
Totale	59

Most used accommodation



Destinations

Accommodation/Transport <sup>x</sup>

Cost

Travellers info





## TOTAL COST

10500

MaxCost

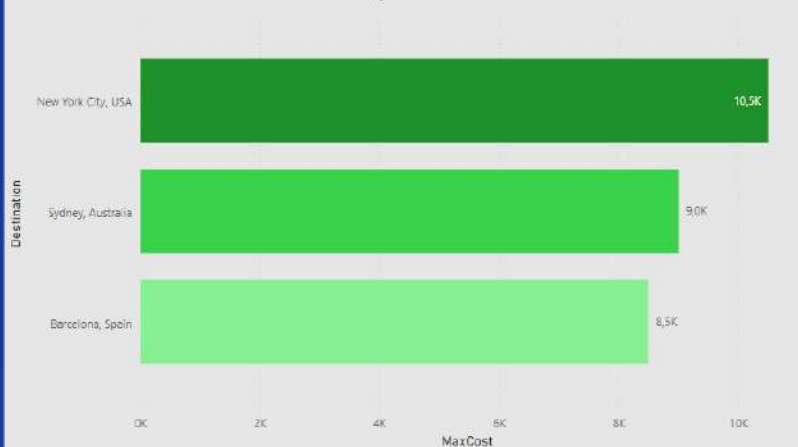
2,05K

Averagecost

300

MinCost

MaxCost per Destination



Summary cost table

MaxCost	Destination	Duration
1400	Amsterdam, Netherlands	7
1800	Amsterdam, Netherlands	8
1600	Athens, Greece	10
2200	Bali, Indonesia	6
2800	Bali, Indonesia	8
2200	Bali, Indonesia	10
1800	Bali, Indonesia	11
900	Bangkok, Thailand	8
800	Bangkok, Thailand	7
9500	Barcelona, Spain	7
1250	Barcelona, Spain	8
10500		

Destinations

Accommodation/Transport

Cost <sup>x</sup>

Travellers info





## TRAVELLERS INFO

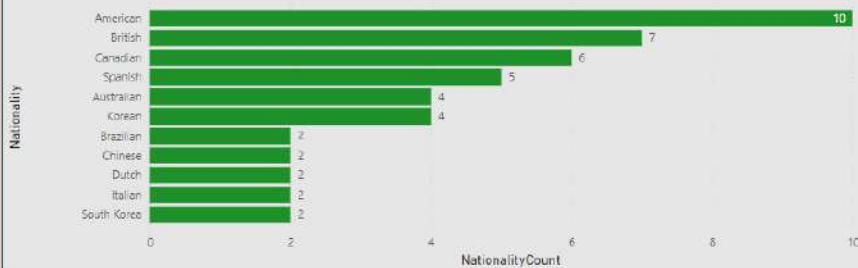
TravellerID

- ☐ 1
- ☐ 2
- ☐ 3
- ☐ 4
- ☐ 5
- ☐ 6
- ☐ 7
- ☐ 8
- ☐ 9

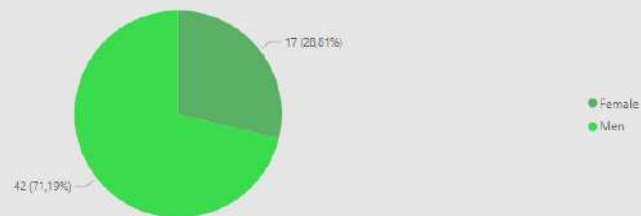
Nationality

- ☐ American
- ☐ Australian
- ☐ Brazilian
- ☐ British
- ☐ Canadian
- ☐ Chinese
- ☐ Dutch
- ☐ Greece
- ☐ Hong Kong

Nationality who travels the most



Female e Men compared



24

MinAge

33

AverageAge

60

MaxAge

Destinations

Accommodation/Transport

Cost

Travellers info

