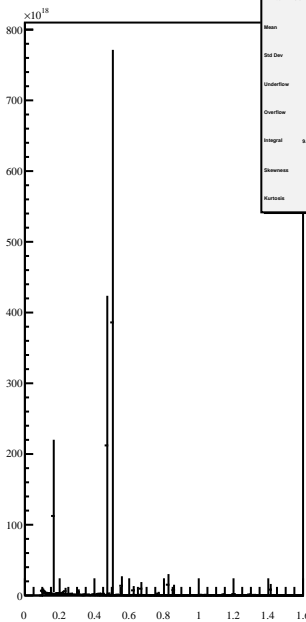
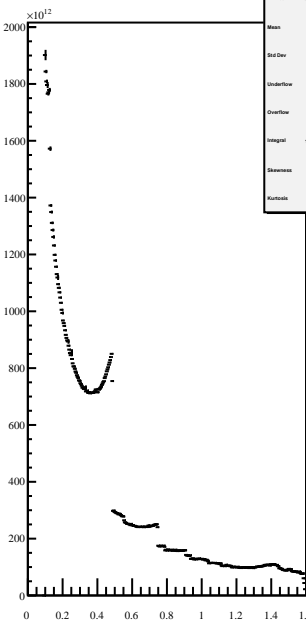


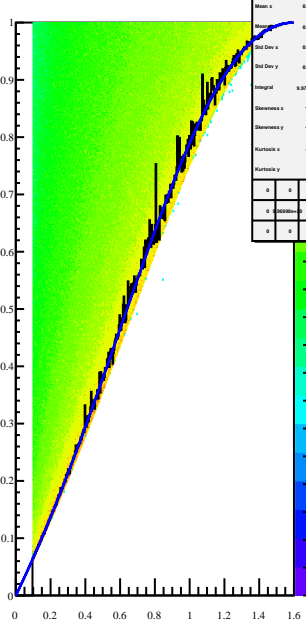
amohist	
Entries	9.321030e+05
Mean	0.4933
Std Dev	0.3253
Underflow	0
Overflow	0
Integral	9.941e+26
Skewness	1.35
Kurtosis	4.364



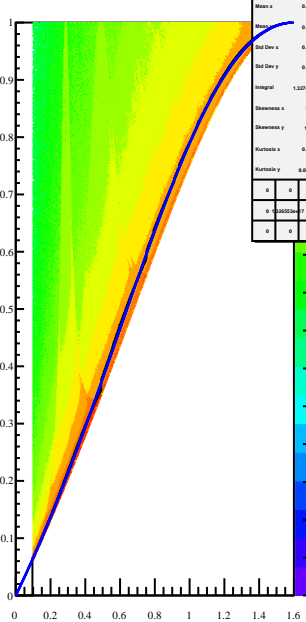
polhist	
Entries	1.703850e+06
Mean	0.4897
Std Dev	0.3036
Underflow	0
Overflow	0
Integral	1.305e+17
Skewness	1.332
Kurtosis	0.9752



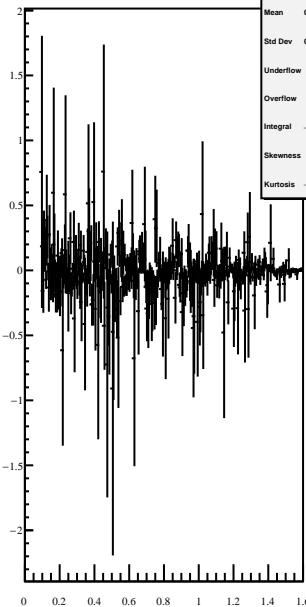
amoCircHist2D	
Entries	9.321030e+05
Mean x	0.4933
Mean y	0.3415
Std Dev x	0.3253
Std Dev y	0.1729
Integral	8.97e+26
Skewness x	1.348
Skewness y	1.122
Kurtosis x	4.361
Kurtosis y	5
x	
y	
x	
y	



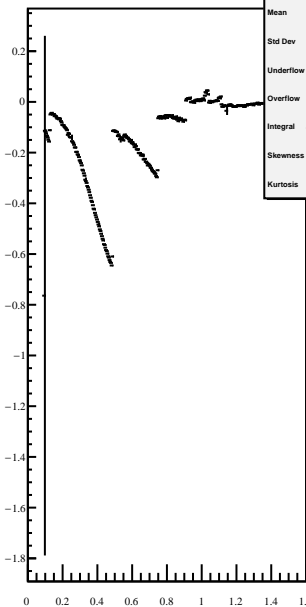
circHist2D	
Entries	1.703850e+06
Mean x	0.4897
Mean y	0.3415
Std Dev x	0.3036
Std Dev y	0.2716
Integral	1.327e+17
Skewness x	1.331
Skewness y	1.091
Kurtosis x	0.9798
Kurtosis y	0.6645
x	
y	
x	
y	



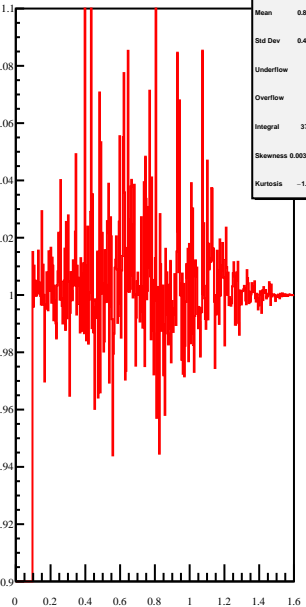
amohistpol	
Entries	7
Mean	0.9578
Std Dev	0.2496
Underflow	0
Overflow	0
Integral	-6.867
Skewness	8.014
Kurtosis	-33.56



polhistpol	
Entries	43
Mean	0.483
Std Dev	0.2076
Underflow	0
Overflow	0
Integral	-43.07
Skewness	1.057
Kurtosis	2.929



divided2	
Entries	1999
Mean	0.9472
Std Dev	0.4338
Underflow	0
Overflow	0
Integral	377.7
Skewness	0.003182
Kurtosis	-1.199



divided	
Entries	89441
Mean	0.947
Std Dev	0.4342
Underflow	0
Overflow	0
Integral	377.4
Skewness	0.003315
Kurtosis	-1.201

