

# COVID 19 INDIA

## coronavirus

TOTAL

confirmed  
217,299

active  
107,128

recovered  
104,071

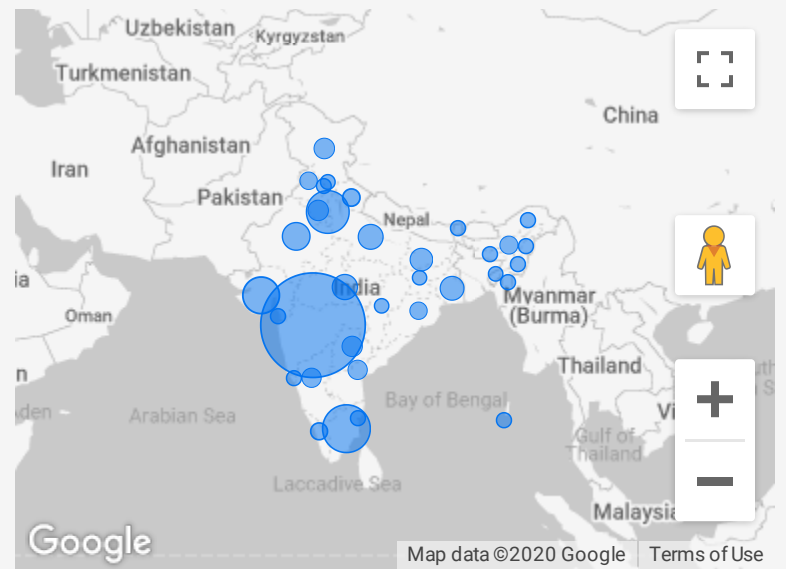
deaths  
6,088

### State wise Covid19 details

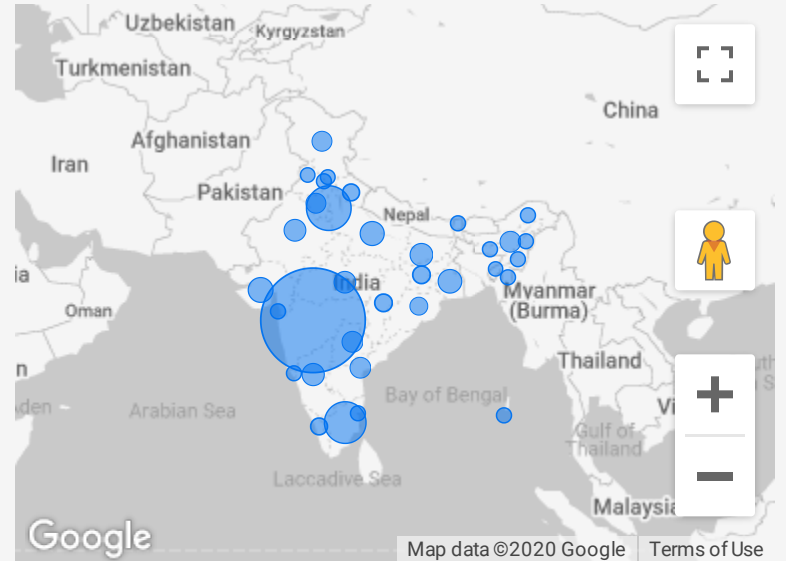
state

state	lastupdatedti...	confirmed	active	recovered	deaths
Maharashtra	Mar 6, 2020	74,860	39,944	32,329	2,587
Tamil Nadu	Mar 6, 2020	25,872	11,348	14,316	208
Delhi	Mar 6, 2020	23,645	13,488	9,542	615
Gujarat	Mar 6, 2020	18,117	4,783	12,212	1,122
Rajasthan	Mar 6, 2020	9,652	2,699	6,744	209
Uttar Pradesh	Mar 6, 2020	8,870	3,383	5,257	230
Madhya Pradesh	Mar 6, 2020	8,588	2,772	5,445	371
State Unassigned	Apr 6, 2020	7,483	7,483	0	0
West Bengal	Mar 6, 2020	6,508	3,583	2,580	345
Bihar	Mar 6, 2020	4,326	2,276	2,025	25
Karnataka	Mar 6, 2020	4,063	2,494	1,514	53
Andhra Pradesh	Mar 6, 2020	3,971	1,439	2,464	68
Telangana	Mar 6, 2020	3,020	1,365	1,556	99
Haryana	Mar 6, 2020	2,954	1,842	1,089	23
Jammu and Kashmir	Mar 6, 2020	2,857	1,816	1,007	34
Odisha	Apr 6, 2020	2,478	1,053	1,416	9
Punjab	Mar 6, 2020	2,376	300	2,029	47
Assam	Mar 6, 2020	1,831	1,410	414	4
Kerala	Mar 6, 2020	1,495	832	651	12
Uttarakhand	Apr 6, 2020	1,085	814	259	8
Jharkhand	Mar 6, 2020	764	462	297	5
Chhattisgarh	Mar 6, 2020	626	455	170	1
Tripura	Apr 6, 2020	573	400	173	0
Himachal Pradesh	Mar 6, 2020	359	204	146	6
Chandigarh	Feb 6, 2020	301	82	214	5
Goa	Mar 6, 2020	126	69	57	0
Manipur	Mar 6, 2020	108	70	38	0
Ladakh	Mar 6, 2020	90	41	48	1
Puducherry	Mar 6, 2020	88	58	30	0
Nagaland	Apr 6, 2020	80	80	0	0
Arunachal Pradesh	Mar 6, 2020	37	36	1	0
Andaman and Nicobar Islan...	Jul 5, 2020	33	0	33	0
Meghalaya	Mar 6, 2020	33	19	13	1
Mizoram	Apr 6, 2020	17	16	1	0
Dadra and Nagar Haveli and...	Mar 6, 2020	11	10	1	0
Sikkim	Mar 6, 2020	2	2	0	0
Lakshadweep	null	0	0	0	0

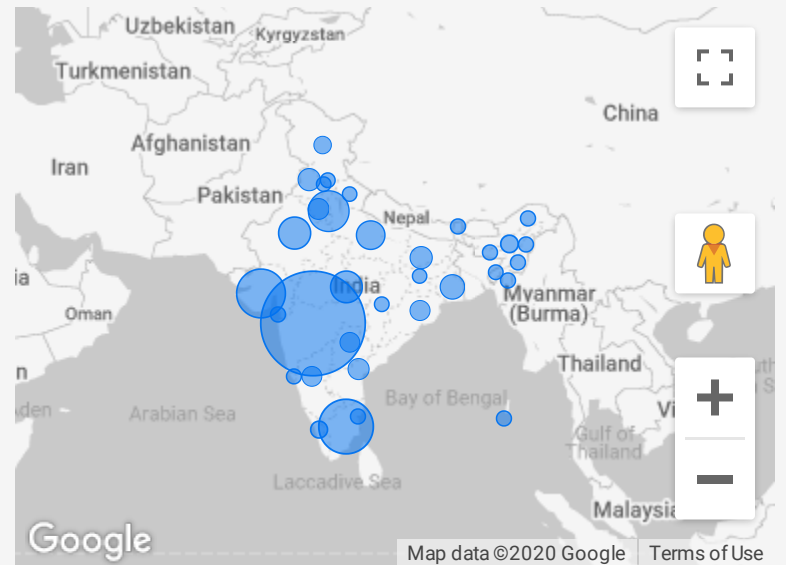
### Confirmed



### Active



### Recovered



### Deaths

