



BANK LOAN ANALYSIS | SUMMARY

Total Loan Applications

38.6K

MTD
4.3K

MOM
6.9%

Total Funded Amount

\$435.8M

MTD
\$54.0M

MOM
13.0%

Total Funded Amount

\$473.1M

MTD
\$58.1M

MOM
15.8%

Avg. Interest Rate

12.0%

MTD
12.4%

MOM
3.5%

Avg. DTI

13.3%

MTD
13.7%

MOM
2.7%

Summary

Overview

Details

State

All

Grades

All

Purpose

All

Good Loan Issued

86.2%

Good Loan Applications

33K

Good Loan Funded Amt

\$370.2M

Good Loan Recieved Amt

\$435.8M

Bad Loan Issued

13.8%

Bad Loan Applications

5K

Bad Loan Funded Amt

\$65.5M

Bad Loan Recieved Amt

\$37.3M

LOAN STATUS							
Loan Status	Total Loan Applications	Total Funded Amount	Total Amount Received	MTD funded Amount	MTD Total Amount Recieved	Avg Interest Rate	Avg DTI
Fully Paid	32145	\$351,358,350	\$411,586,256	\$41,302,025	\$47,815,851	11.64%	13.17%
Current	1098	\$18,866,500	\$24,199,914	\$3,946,625	\$4,934,318	15.10%	14.72%
Charged Off	533	\$65,533,225	\$27,284,763	\$8,733,775	\$5,234,311	13.88%	14.00%
Grand Total	38576	\$435,757,075	\$473,070,933	\$53,981,425	\$58,074,380	12.05%	13.33%



BANK LOAN ANALYSIS | OVERVIEW

Total Loan Applications

38.6K

MTD
4.3K

MOM
6.9%

Total Funded Amount

\$435.8M

MTD
\$54.0M

MOM
13.0%

Total Funded Amount

\$473.1M

MTD
\$58.1M

MOM
15.8%

Avg. Interest Rate

12.0%

MTD
12.4%

MOM
3.5%

Avg. DTI

13.3%

MTD
13.7%

MOM
2.7%

Summary

Overview

Details

Select Measure

Total Loan Applica... ▾

State

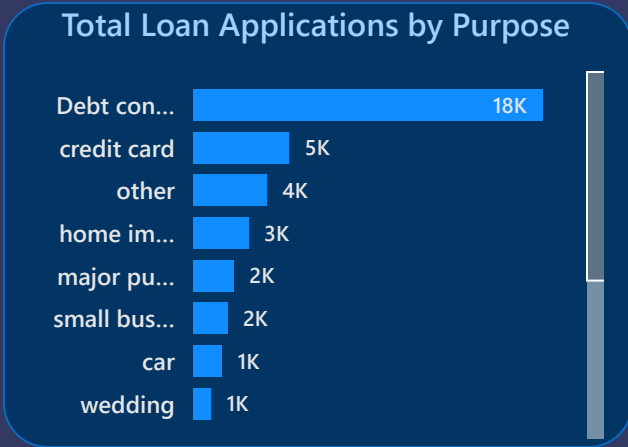

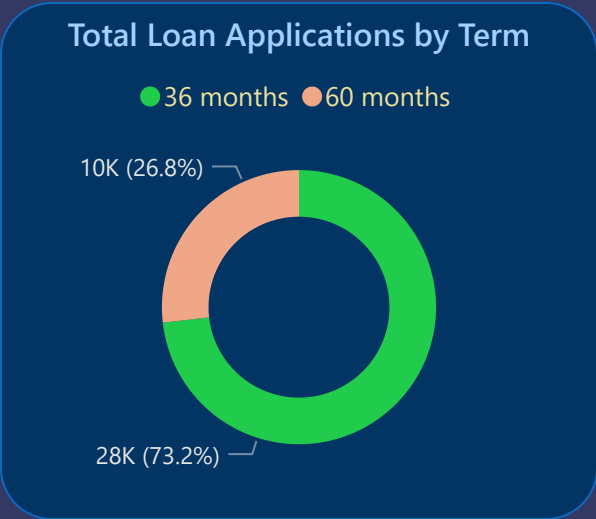
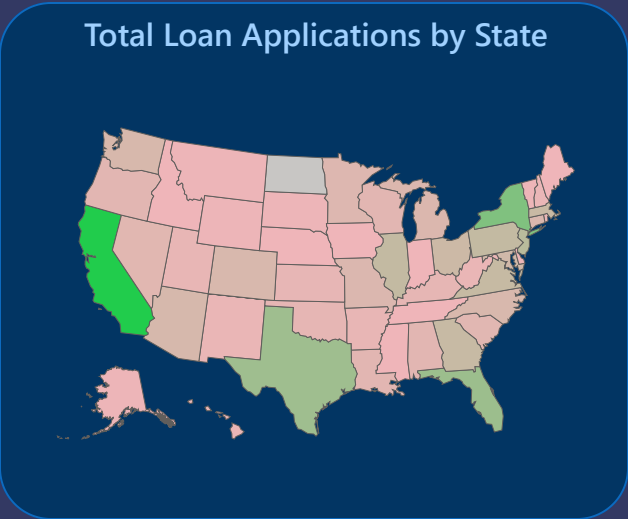
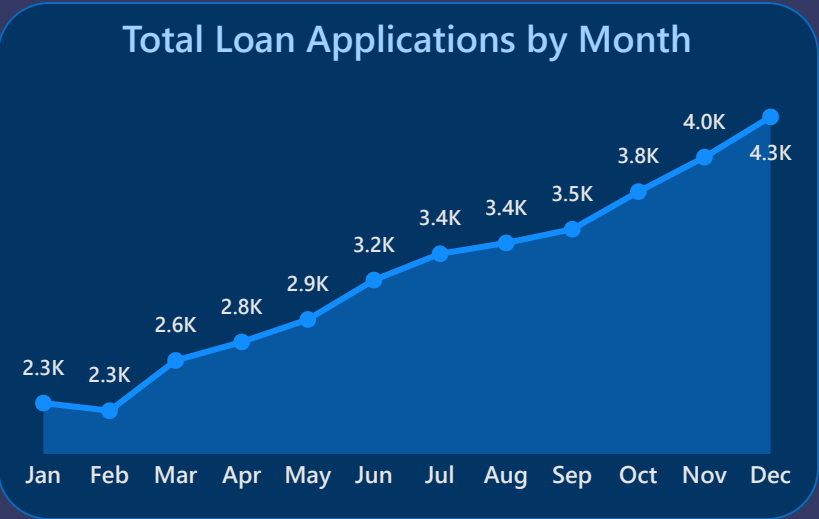
All ▾

Grades

All ▾

Good vs Bad Loan

All ▾



BANK LOAN ANALYSIS | DETAILS



Total Loan Applications

38.6K

MTD 4.3K MOM 6.9%

Total Funded Amount

\$435.8M

MTD \$54.0M MOM 13.0%

Total Funded Amount

\$473.1M

MTD \$58.1M MOM 15.8%

Avg. Interest Rate

12.0%

MTD 12.4% MOM 3.5%

Avg. DTI

13.3%

MTD 13.7% MOM 2.7%

Summary

Overview

Details

State

All

Grades

All

Good vs Bad Loan

All

Customer ID	Purpose	Home Ownership	Grade	Sub Grade	Issue Date	Funded Amount	Int Rate	Installment	Amount Received
54734	Debt consolidation	RENT	B	B4	Monday, August 09, 2021	\$25,000	0.12	829.10	\$29,330
55742	credit card	RENT	B	B5	Saturday, May 08, 2021	\$7,000	0.11	228.22	\$8,216
57245	Debt consolidation	OWN	C	C2	Wednesday, March 10, 2021	\$1,200	0.13	40.50	\$1,458
57416	Debt consolidation	RENT	C	C3	Tuesday, November 09, 2021	\$10,800	0.14	366.86	\$13,208
58915	Debt consolidation	RENT	B	B3	Thursday, April 08, 2021	\$7,500	0.10	162.34	\$5,844
59006	credit card	MORTGAGE	C	C5	Thursday, September 09, 2021	\$3,000	0.14	102.92	\$3,705
61390	credit card	MORTGAGE	A	A5	Wednesday, February 10, 2021	\$4,000	0.08	125.13	\$4,452
61419	Debt consolidation	RENT	D	D2	Wednesday, February 10, 2021	\$5,600	0.15	194.02	\$6,475
62102	Debt consolidation	RENT	B	B1	Saturday, April 10, 2021	\$3,200	0.10	103.08	\$3,414
65426	car	MORTGAGE	B	B1	Monday, August 09, 2021	\$4,000	0.11	131.22	\$2,755
65640	home improvement	MORTGAGE	C	C2	Saturday, May 08, 2021	\$5,000	0.11	87.19	\$3,154
66431	Debt consolidation	RENT	B	B5	Tuesday, February 09, 2021	\$2,525	0.12	84.12	\$3,028
66749	Debt consolidation	MORTGAGE	C	C4	Wednesday, December 08, 2021	\$10,625	0.13	360.43	\$12,975
66943	Debt consolidation	RENT	B	B4	Tuesday, August 10, 2021	\$2,800	0.11	61.57	\$3,144
66964	Debt consolidation	MORTGAGE	D	D3	Tuesday, June 08, 2021	\$7,500	0.13	253.58	\$9,129
67503	Debt consolidation	MORTGAGE	A	A4	Saturday, October 09, 2021	\$10,000	0.09	316.11	\$11,280
68163	small business	MORTGAGE	A	A3	Wednesday, February 10, 2021	\$3,000	0.07	92.82	\$3,342
68381	Debt consolidation	RENT	A	A5	Mondav. March 08. 2021	\$6.625	0.09	209.54	\$7.542