



Healthcare Analysis Dashboard

55.50K

Total Cases

16

Average Duration of Stay

Admission Type



All



Medical Condition



All



Blood Type



All



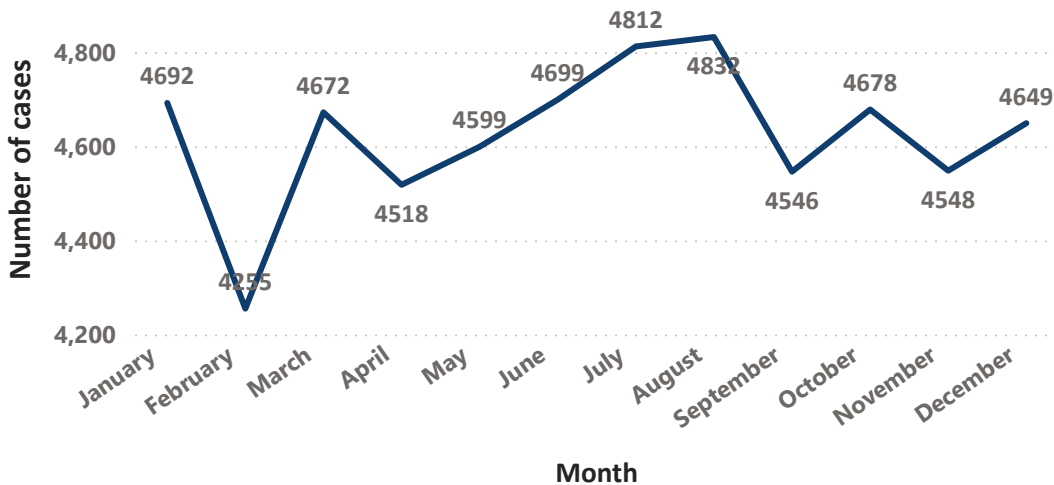
Test Results



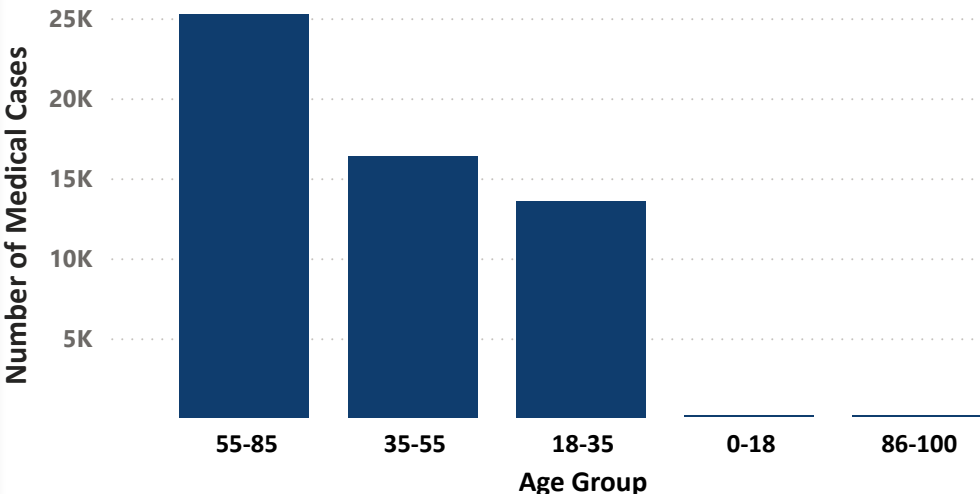
All



Number of cases by Month



Number of Medical Cases by Age Group



List of Doctors

Michael Smith

27

Total Cases

John Smith

22

Total Cases

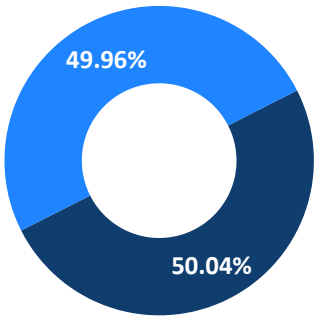
Robert Smith

22

Total Cases

Number of Cases by Gender

Gender ● Male ● Female

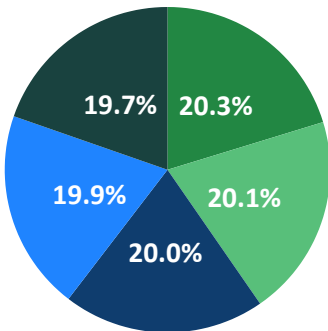


Blood Type Total Cases

Blood Type	Total Cases
A-	6969
A+	6956
AB+	6947
AB-	6945
B+	6945
B-	6944
O+	6917
O-	6877

Insurance Providers

● Cigna ● Medicare ● UnitedHealthcare ● Blue Cross ● Aetna



LLC Smith

Hospital with highest cases

Lipitor

Most prescribed medicine