

EXECUTIVE
OVERVIEW

Sum of total_revenue

13.84M

Sum of total_transactions

10K

Average of average_order_value

1.38K

profit_margin

0.30

year_month

01-01-2024

01-12-2024

state

All

payment_method

All

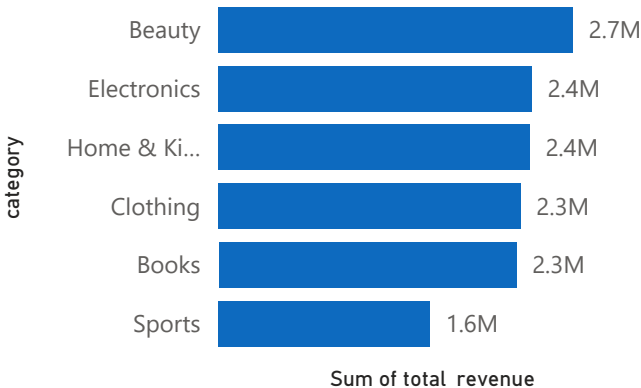
category

- ☐ Books
- ☐ Clothing
- ☐ Electronics
- ☐ Sports

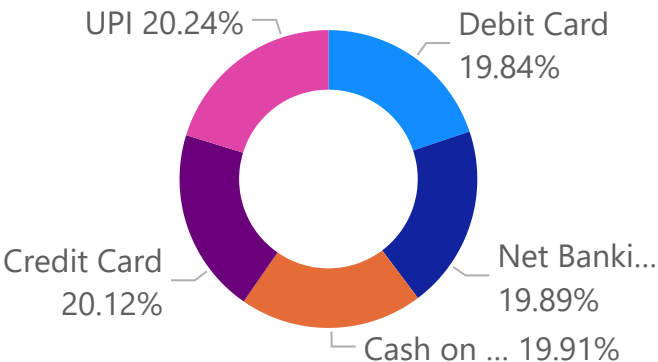
Sum of total_revenue by state and total_revenue



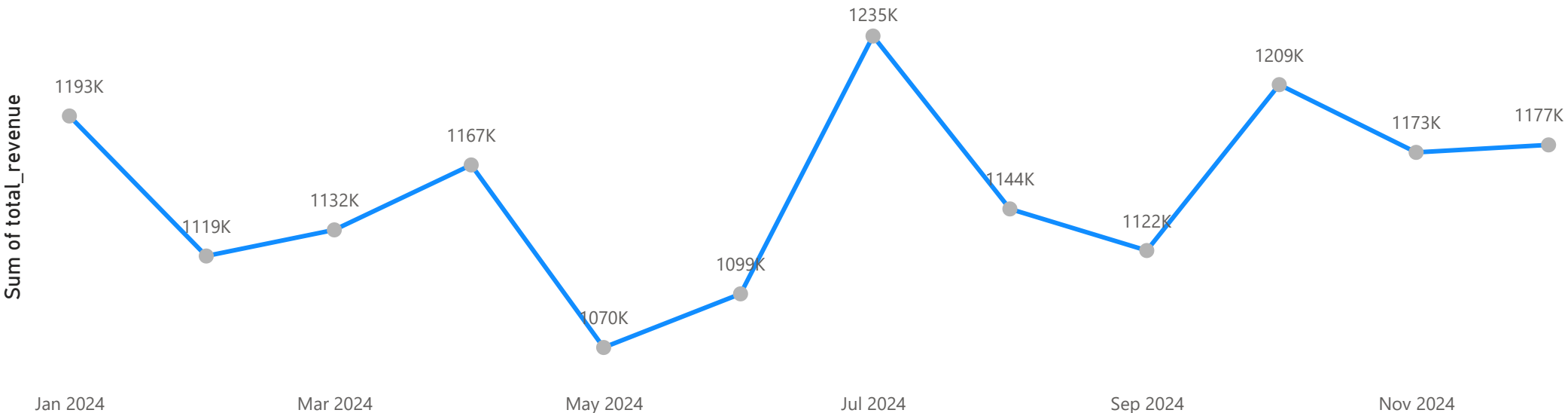
Sum of total_revenue by category



Sum of transaction_count by payment_method

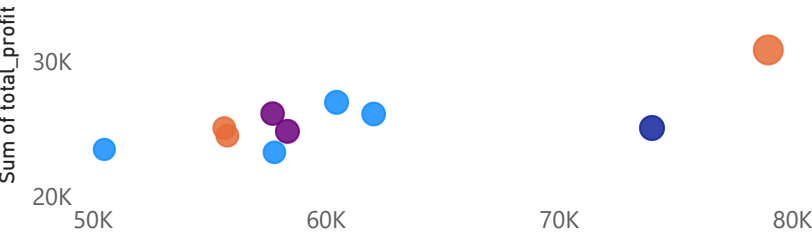


Sum of total_revenue by Year and Month



PRODUCT PERFORMANCE


Sum of total_profit and Sum of units_sold by category and revenue



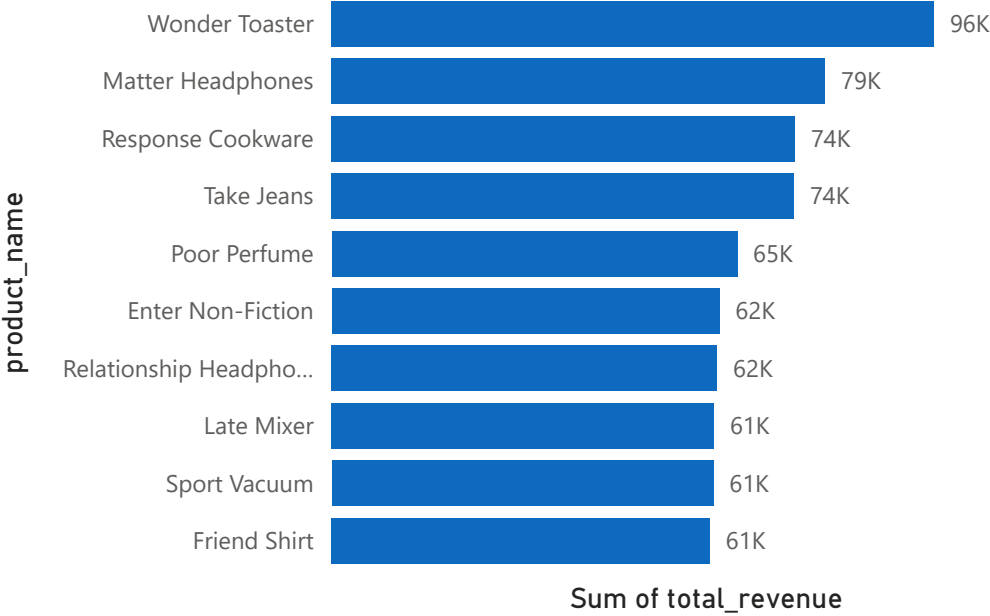
category

- Beauty
- Books
- Clothing
- Electronics
- Home & Kitchen

Sum of total_revenue by category



Sum of total_revenue by product_name

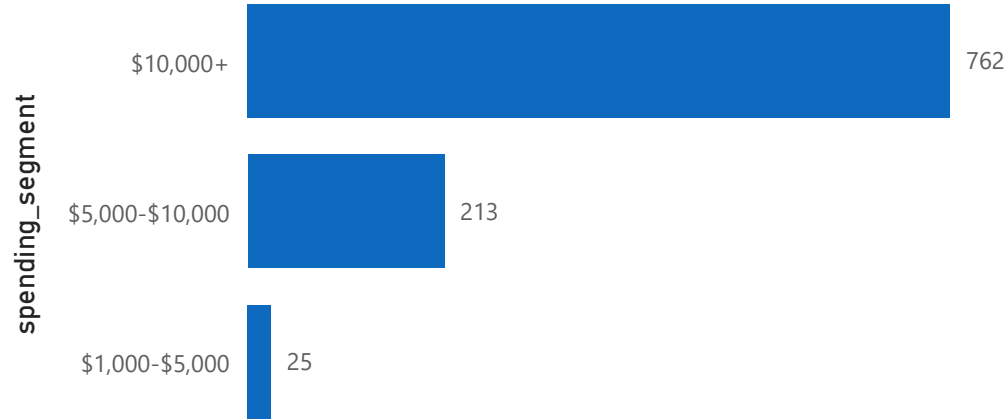


product_name	Sum of units_sold	Sum of revenue	Sum of total_profit	Sum of profit_margin
Well Laptop	130	55,668.67	25,054.97	45.01
Take Jeans	161	74,012.21	25,061.77	33.86
Seem Headphones	131	55,800.48	24,499.34	43.91
Matter Headphones	239	78,999.07	30,829.75	39.03
Manage Tennis Racket	146	58,377.16	24,814.68	42.51
Everything Football	140	57,740.98	26,126.18	45.25
Enter Non-Fiction	142	62,074.55	26,096.01	42.04
Drug Education	127	57,819.49	23,262.79	40.23
Cut Comics	122	50,525.37	23,477.97	46.47
Baby Education	146	60,484.87	26,957.43	44.57
Total	1484	6,11,502.85	2,56,180.89	422.88

CUSTOMER ANALYTICS

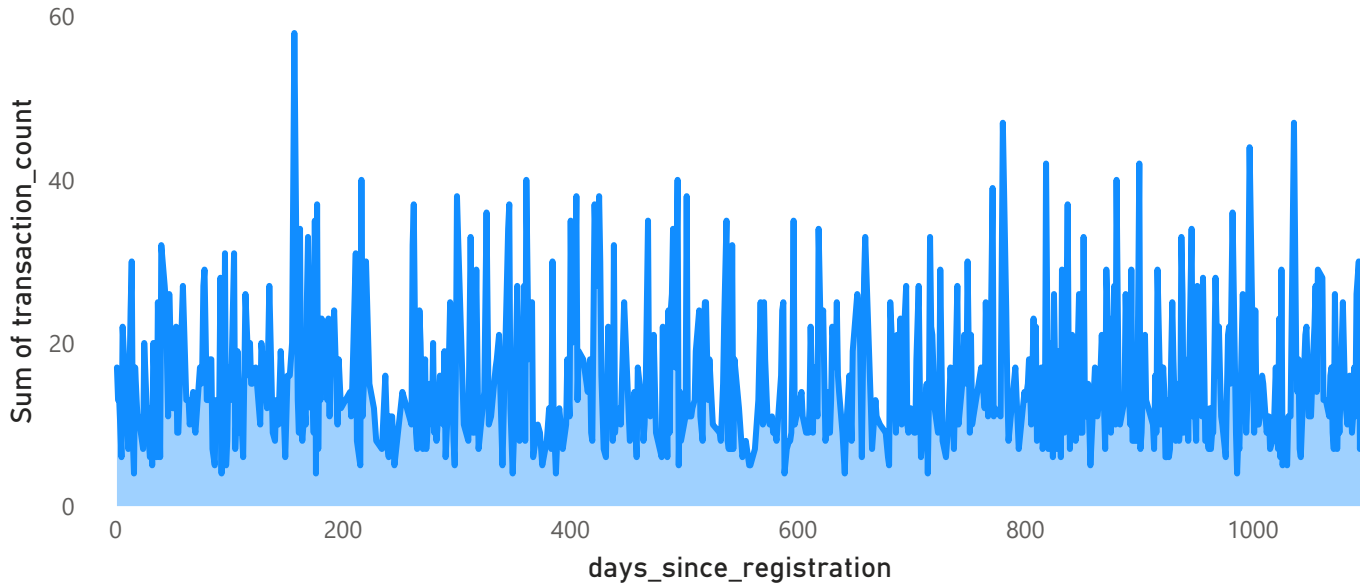


Sum of customer_count by spending_segment



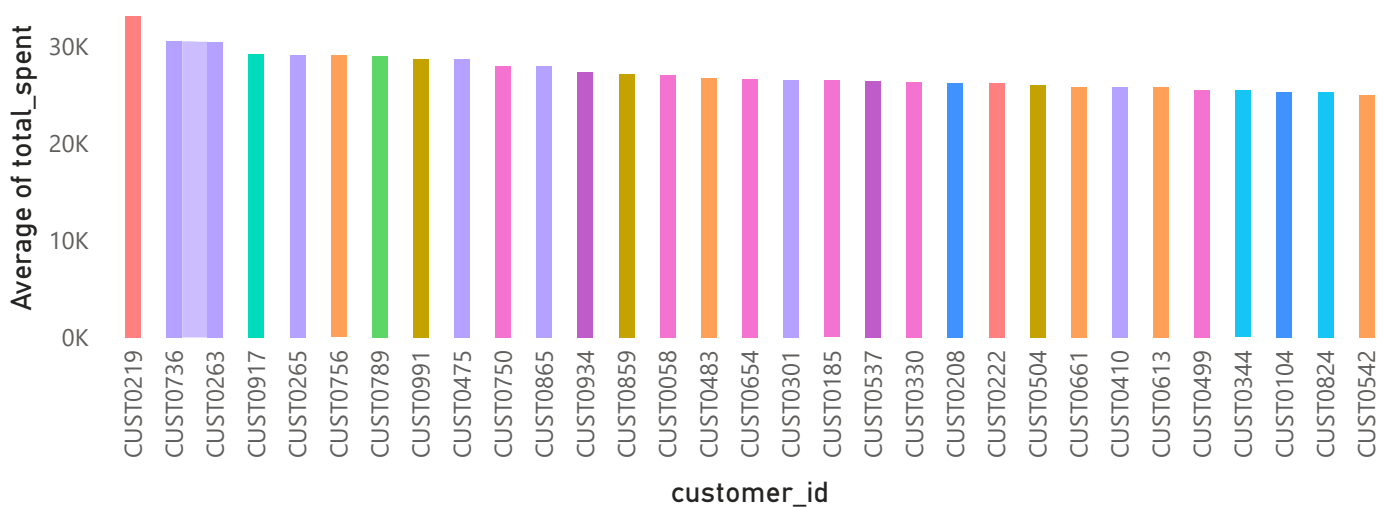
Sum of customer_count

Sum of transaction_count by days_since_registration



full_name	Sum of total_spent	Sum of transaction_count	Average of avg_order_value
Daniel Davis	33,151.83	24	1,381.33
David White	29,072.99	17	1,710.18
Emily Baker	29,687.15	19	1,559.63
Joanne Rogers	30,519.41	17	1,795.26
Joshua Nichols	28,739.87	18	1,596.66
Katrina Wood	29,028.27	21	1,382.30
Michael Cox	33,133.50	19	1,743.87
Monica Cox	30,477.26	17	1,792.78
Nicole Jimenez	29,196.35	20	1,459.82
Robert Lopez	29,059.51	14	2,075.68
Total	3,02,066.14	186	1,619.87

Average of total_spent by customer_id and transaction_count (bins)

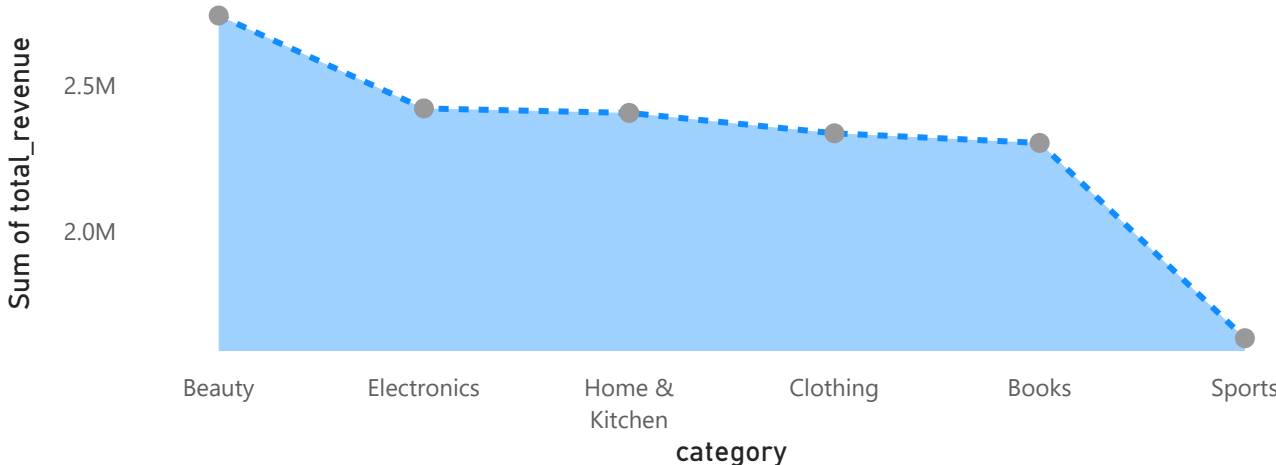


TRENDS & GEOGRAPHY

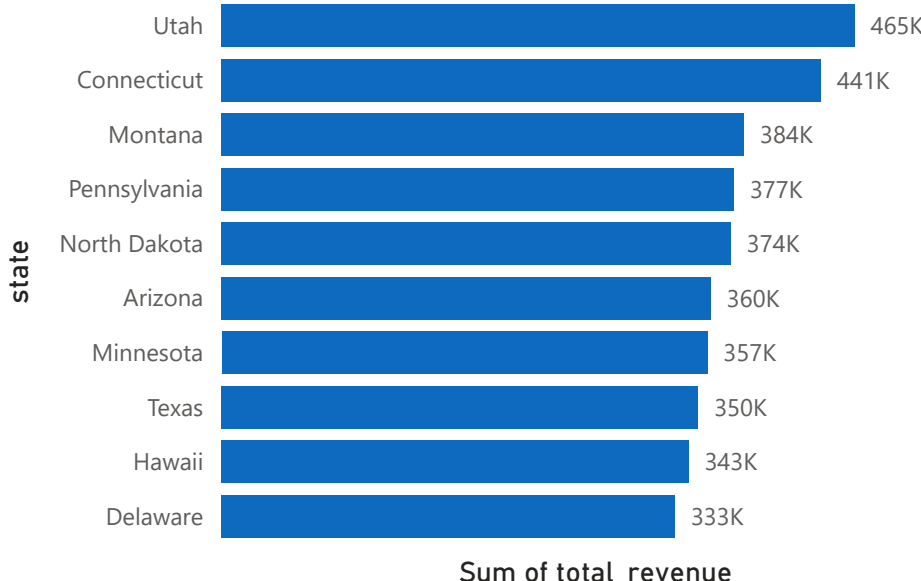
state and total_revenue



Sum of total_revenue by category



Sum of total_revenue by state



Sum of avg_daily_revenue by day_name

