

Patient Readmission
HOSPITAL

PATIENT

3,000

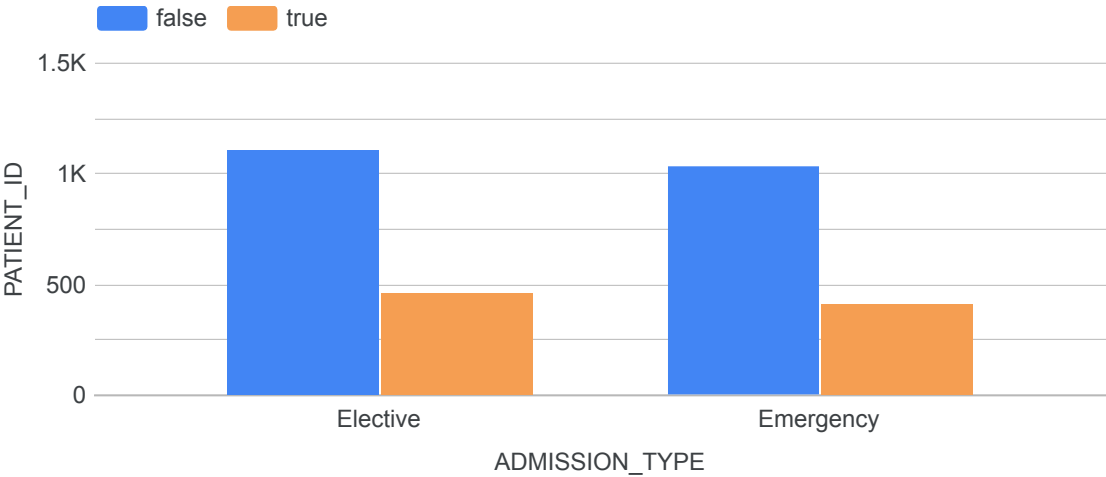
READMISSION_RATE

AVG_LENGTH_OF_STAY

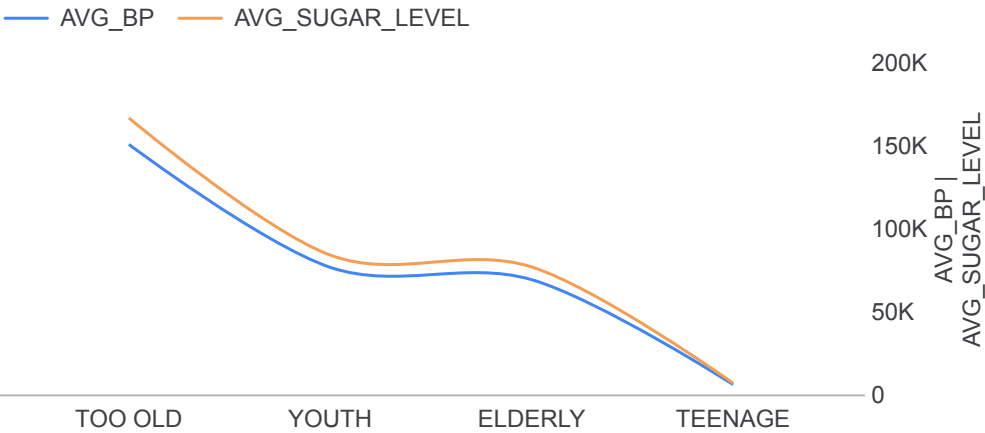
AVG_BP

AVG_SUGAR_LEVEL

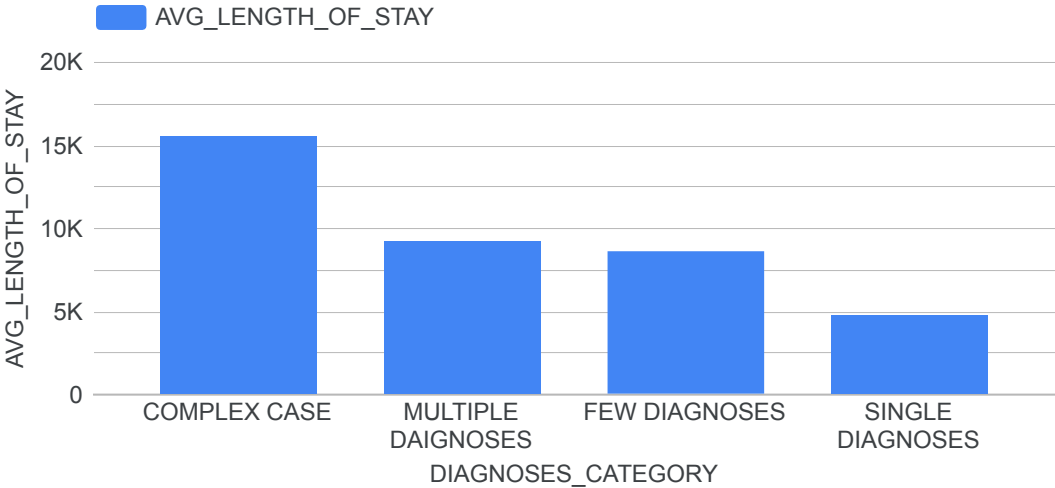
PATIENT_ID by ADMISSION_TYPE and READMISSION



AVG_BP and AVG_SUGAR_LEVEL by AGE_BUCKET



AVG_LENGTH_OF_STAY by DIAGNOSES_CATEGORY



SUMMARY TABLE

	AGE_BUCKET	GENDER	AVG_BP ▾	AVG...	DIAGNOS...
1.	TOO OLD	Male	77,045	85,053	4
2.	TOO OLD	Female	73,467	81,386	4
3.	YOUTH	Male	39,756	43,319	4
4.	YOUTH	Female	36,728	40,536	4
5.	ELDERLY	Male	35,882	40,053	4
6.	ELDERLY	Female	33,181	36,670	4
7.	TEENAGE	Male	3,209	3,589	4