



E-COMMERCE SALES DASHBOARD

Qtr 1

Qtr 2

Qtr 3

Qtr 4

State

All

121K

Sum of Avg_Order_Value

37K

Sum of Profit


5615

Sum of Quantity

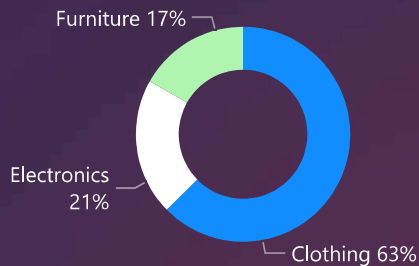
438K

Sum of Amount

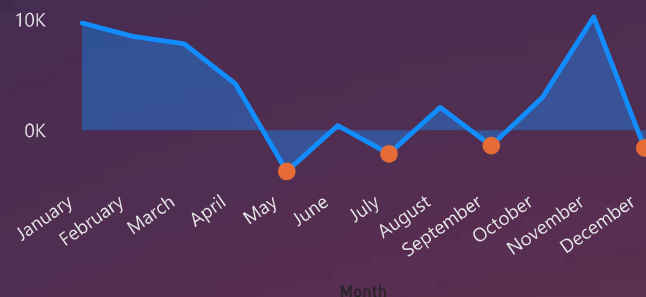
Sum of Amount by State




Sum of Quantity by Category



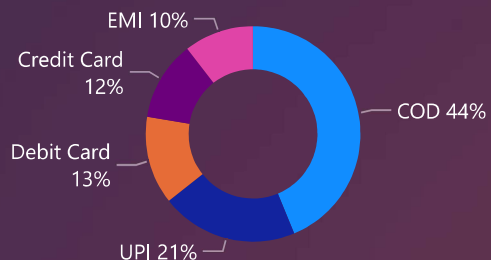
Profit by Month



Sum of Amount by CustomerName



Sum of Quantity by PaymentMode



Sum of Profit by Sub-Category

