

Super Store Sales Dashboard

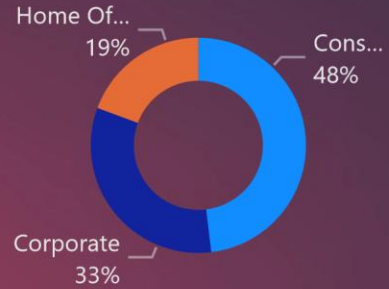
Central

East

South

West

Sales by Segment



Sales
9.10K


Quantity
210

Profit
8.40K

Sales
8

Monthly Sales by Year

Year ● 2019 ● 2020



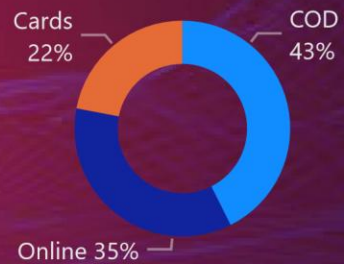
Sales by Ship Mode



Sales and Profit by State

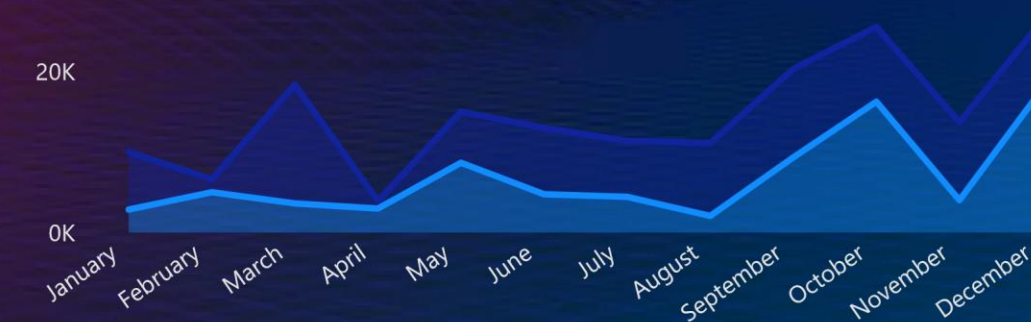


Sales by Payment Mode



Monthly Profit by Year

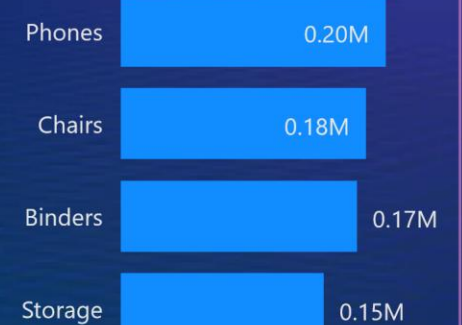
Year ● 2019 ● 2020



Sales by Category



Sales by SubCategory



Sales by Payment Mode

