

## Super Store Sales Dashboard

Central

East

South

West

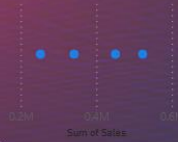
### Sales by Segment



### Sales by Payment Mode



### Sales by Region



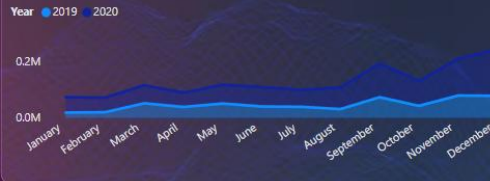
Sales  
9.10K

Quantity  
210

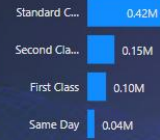
Profit  
8.40K

Sales  
8

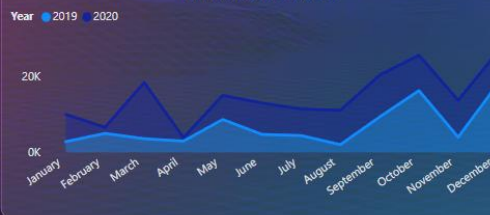
### Monthly Sales by Year



### Sales by Ship Mode



### Monthly Profit by Year



### Sales by Category



### Sales and Profit by State



### Sales by SubCategory

