

# Credit Card Customer Report

Q4

Q3

Q2

Q1

Week\_Start\_Date

All

Revenue

57M

Total Interest

8.0M

Income

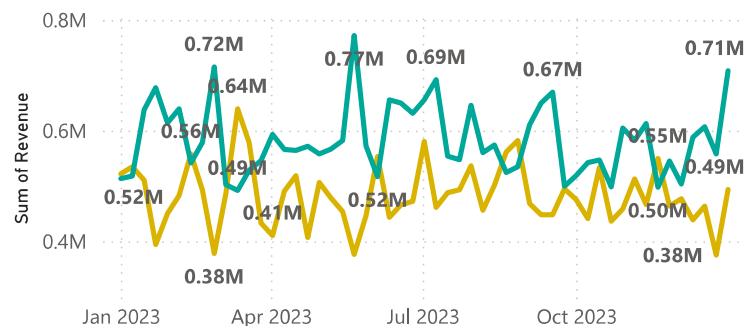
588M

CSS

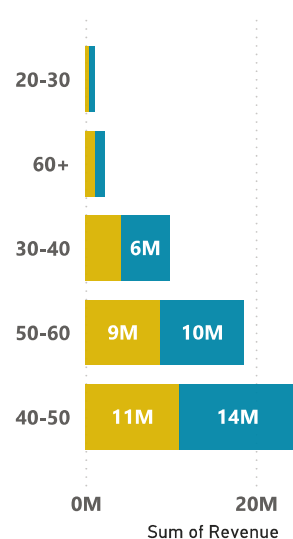
3.19

Revenue By Week

Gender ● F ● M



Revenue by Age Group



M

F

Gold

Silver

Blue

Platinu...

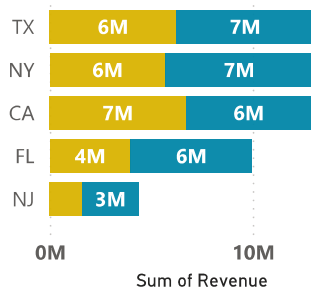
Swipe

Online

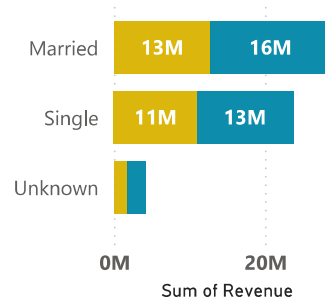
Chip

Customer_Job	Sum of Revenue	Sum of Interest_Earned	Sum of Income
Blue-collar	7040606	9,67,751.42	73516911
Businessman	17697472	25,84,604.01	190350431
Govt	8335534	11,82,230.84	90834727
Retirees	4617448	6,41,692.22	49619308
Selfemployeed	8542826	11,41,510.40	77659931
Total	56517011	79,82,479.81	587599783

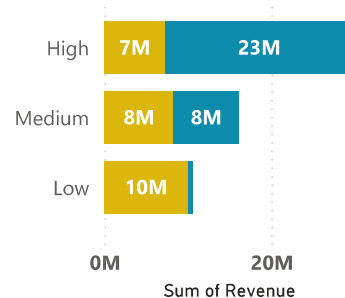
Revenue by Top 5 states



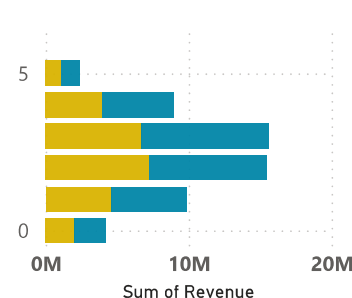
Revenue by marital status



Revenue by Income Group



Revenue by Dependent Count



Revenue by Educational level

