

Credit Card transaction Report

Q4

Q3

Q2

Q1

M

30M

F

25M

Week_Start_Date

All

Total Revenue

55M

Total interest

8M

Total_Trans_Amount

44.5M

Total_Trans_Count

655.7K

Medium Income

LOW Income

High Income

Use Chip

All

Activation_30_Days %GT Count of Activation_30_Days

1

57.47%

0

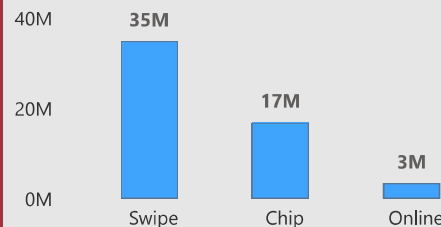
42.53%

Total

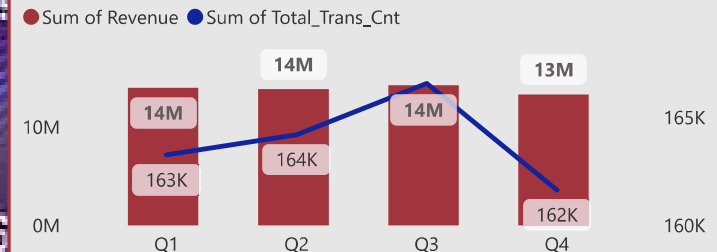
100.00%

Card_Category	Sum of Revenue	Sum of Total_Trans_Amt	Sum of Int
Blue	46139397.7	36957875	6495888
Silver	5586332.3	4586746	812081
Gold	2454072.2	2024078	373784
Platinum	1135608.1	953314	161629

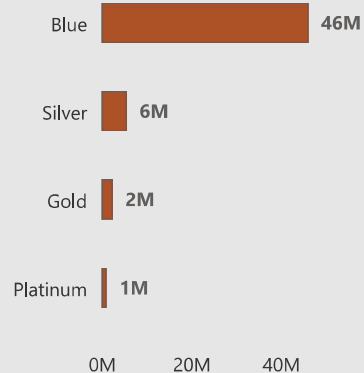
Revenue by Chips



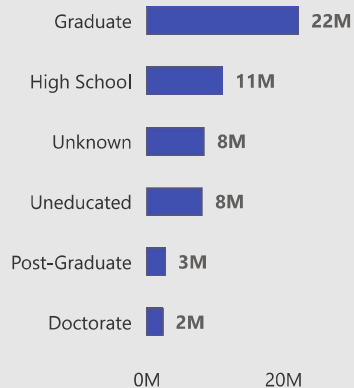
OTR Revenue and Total_Trans_Cnt by Qtr



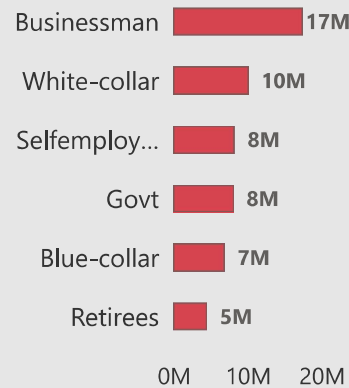
Revenue by cardType



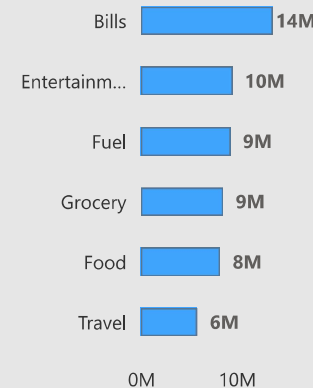
Revenue by Education



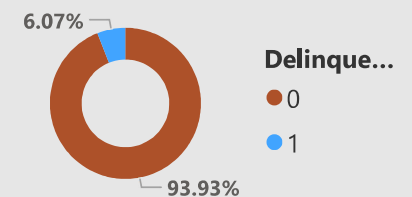
Revenue by Customer_Job



Revenue by Expinature Type



% of Delinquent_Acc



Credit Card Customer Report

Q4

Q3

Q2

Q1

M

30M

F

25M

Week_Start_Date

All

Total
Revenue

55M

Total
interest

8M

Total
income

575.9M

CSS

3.19

Silver

Blue

Gold

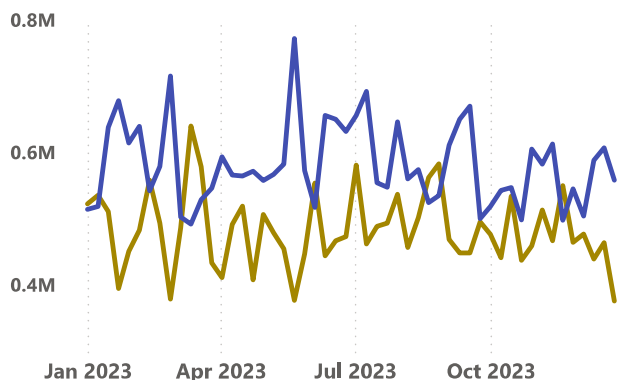
Platinum

Swipe

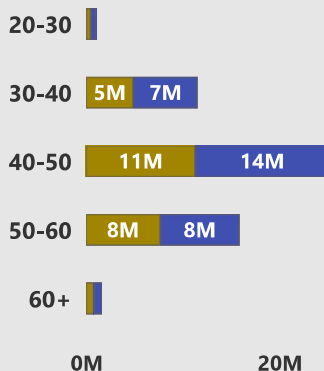
Online

Chip

Revenue by week




Revenue by AgeGroup




Customer_Job	Sum of Revenue	Sum of Income	Sum of Interest_Earned
Blue-collar	6904278.6	72262158	952801
Businessman	17387832.3	186959919	2539390
Govt	8111701.4	88773989	1160016
Retirees	4535184.2	48675030	630359
Selfemployed	8261757.8	75313288	1119742
White-collar	10114655.9	103930055	1441074
Total	55315410.2	575914439	7843382

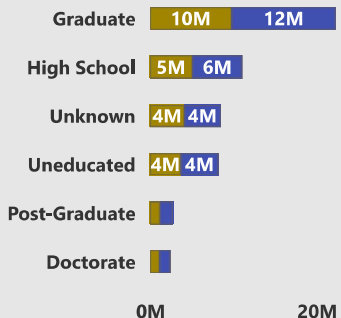
Revenue by IncomeGroup



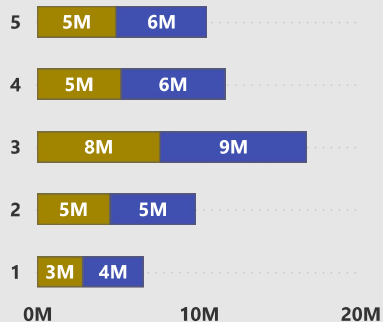
Revenue by marital



Revenue by Education



Revenue by CSS



Revenue by top 5 StateWise

