

<https://github.com/sir-omoreno/vba-challenge>

AutoSave

File Home Insert Draw Page Layout Formulas Data Review View Developer Help

Visual Basic

Macros

Record Macro

Use Relative References

Macro Security

Code

Add-ins

Excel Add-ins

COM Add-ins

Insert

Design Mode

Properties

View Code

Run Dialog

Controls

Source

Map Properties

Expansion Packs

Refresh Data

Import






Export

XML


P12

	A	B	C	D	E	F	G	H	I	J	K	L	M	N	O	P	Q	R
1	<ticker>	<date>	<open>	<high>	<low>	<close>	<vol>		Ticker	Yearly Chang	Percent Chan	Total Stock Volume				TICKER	VALUE	
2	A	20140101	57.19	57.19	57.19	57.19	0		A	-16.25	-28.41%	572978100						
3	A	20140102	57.1	57.1	56.15	56.21	1916100		AA	1548.00%	48.54%	5161412000						
4	A	20140103	56.39	57.35	56.26	56.92	1866600		AA-B	134.00%	2.73%	21618200				Greatest % Increase	DM	38.51
5	A	20140106	57.4	57.7	56.56	56.64	1777400		AAC	10.92	54.60%	9789700				Greatest % Decrease	CBO	-22.4
6	A	20140107	56.95	57.63	56.93	57.45	1463200		AAN	1.17	3.98%	237929300				Greatest Total Volume	BAC	21595474700
7	A	20140108	57.33	58.54	57.17	58.39	2659400		AAP	48.6	43.91%	200376400						
8	A	20140109	58.4	58.68	57.87	58.41	1757600		AAT	8.38	26.66%	40207800						
9	A	20140110	58.51	59.01	58.14	58.93	1623300		AAV	0.45	10.37%	86658700						
10	A	20140113	58.77	59.1	58.6	58.93	2946700		AB	4.49	21.04%	83051600						
11	A	20140114	59.16	59.95	59.02	59.88	2562200		ABB	-5.41	-20.37%	466820000						
12	A	20140115	59.82	60.37	59.59	60.34	2335100		ABBV	12.63	23.92%	2303237600						
13	A	20140116	60.24	60.5	60.04	60.5	1835900		ABC	19.85	28.23%	428969000						
14	A	20140117	60.83	60.83	60.33	60.71	1699500		ABEV	-1.13	-15.37%	3208014300						
15	A	20140120	60.71	60.71	60.71	60.71	0		ABG	22.18	41.27%	81065600						
16	A	20140121	60.69	60.88	59.86	60.85	3008400		ABM	0.06	0.21%	52403000						
17	A	20140122	60.82	61.22	60.71	60.93	2769300		ABR	0.11	1.65%	28348400						
18	A	20140123	60.48	60.51	59.4	59.47	3063500		ABR-A	0.77	3.18%	1798500						
19	A	20140124	59.46	59.46	57.71	57.87	2656300		ABR-B	2.09	9.24%	1722000						
20	A	20140127	57.9	58.37	56.98	58.3	4669000		ABR-C	0.94	3.86%	1758200						
21	A	20140128	58.5	58.88	57.91	58.1	2536200		ABRN	0.49	2.04%	3451100						
22	A	20140129	57.67	58.22	57.41	57.65	2163000		ABT	6.69	17.45%	1516024700						
23	A	20140130	58.42	60.11	58.42	59.51	3743100		ABX	-6.88	-39.02%	3085372400						
24	A	20140131	58.61	59.15	58.05	58.15	3529000		ACC	9.15	28.41%	180543400						
25	A	20140203	58.15	58.48	56.08	56.15	2929200		ACCO	2.29	34.08%	223248000						
26	A	20140204	56.32	57.88	56.09	57.81	2911800		ACH	2.82	32.41%	34117500						
27	A	20140205	57.58	57.7	56.96	57.43	2283800		ACM	0.94	3.19%	303393900						
28	A	20140206	57.51	58.35	57.46	58.29	1609400		ACN	7.09	8.62%	705479100						
29	A	20140207	58.46	59.47	58.13	59.42	1975200		ACP	-2.47	-14.05%	14206700						
30	A	20140210	59.27	59.44	58.29	59.01	1760400		ACRE	-1.62	-12.37%	44197000						
31	A	20140211	59	60	58.88	59.73	2148200		ACW	0.61	16.35%	60360500						
32	A	20140212	60	60.46	59.67	59.89	2347200		ADC	2.07	7.13%	16456400						
33	A	20140213	59.45	60.38	59.37	60.08	3097000		ADM	8.6	19.82%	899905700						
34	A	20140214	57.15	57.77	54.87	55.25	17862700		ADPT	12.24	48.65%	19722500						
35	A	20140217	55.25	55.25	55.25	55.25	0		ADS	23.12	8.79%	178760600						


<https://github.com/sir-omoreno/vba-challenge>


AutoSave     


Multiple_year_stock_data - Excel


 Search


FileHomeInsertDrawPage LayoutFormulasDataReviewViewDeveloperHelp

 Visual Basic

 Macros


 Record Macro


 Use Relative References


 Macro Security

Code

Add-ins

 Add-ins

 Excel Add-ins

 COM Add-ins

Insert

Design Mode

Properties

View Code

Run Dialog

Source

Map Properties

Expansion Packs

Refresh Data

Import

Export

XML

K21

</

<https://github.com/sir-omoreno/vba-challenge>

<https://github.com/sir-omoreno/vba-challenge>

AutoSave Off

Multiple_year_stock_data - Excel

Search

FileHomeInsertDrawPage LayoutFormulasDataReviewViewDeveloperHelp

Visual BasicMacrosRecord MacroUse Relative ReferencesMacro SecurityCode

Add-insExcel Add-insCOM Add-insAdd-ins

InsertDesign ModeView CodeRun DialogControls

SourceMap PropertiesExpansion PacksRefresh DataImportExportXML

M21

	A	B	C	D	E	F	G	H	I	J	K	L	M	N	O	P	Q	R
1	<ticker>	<date>	<open>	<high>	<low>	<close>	<vol>		Ticker	Yearly Chang	Percent Chan	Total Stock Volume				TICKER	VALUE	
2	A	20160101	41.81	41.81	41.81	41.81	0		A	3.75	8.97%	528576200						
3	A	20160104	41.06	41.19	40.34	40.69	3287300		AA	-153.00%	-5.17%	5208239000			Greatest % Increase	SD	23.35	
4	A	20160105	40.73	40.95	40.34	40.55	2587200		AAC	-1182.00%	-62.01%	57179800			Greatest % Decrease	DYN.W	-0.43	
5	A	20160106	40.24	40.99	40.05	40.73	2103600		AAN	9.6	42.88%	184809000			Greatest Total Volume	BAC	27428529600	
6	A	20160107	40.14	40.15	38.81	39	3504300		AAP	18.61	12.36%	262665300						
7	A	20160108	39.22	39.71	38.47	38.59	3736700		AAT	4.73	12.33%	49026400						
8	A	20160111	38.71	38.9	37.41	37.94	2818600		AAV	1.67	32.87%	27358200						
9	A	20160112	38.43	38.58	37.65	38.19	1989300		AB	-0.4	-1.68%	64736300						
10	A	20160113	38.35	38.47	36.72	36.86	4206600		ABB	3.34	18.84%	503779400						
11	A	20160114	36.94	37.88	36.55	37.61	2893300		ABBV	3.38	5.71%	2034231800						
12	A	20160115	36.67	37.56	36.55	37.11	2994300		ABC	-25.52	-24.61%	647239900						
13	A	20160118	37.11	37.11	37.11	37.11	0		ABEV	0.45	10.09%	4199335100						
14	A	20160119	37.64	37.92	36.79	37.2	2506500		ABG	-5.74	-8.51%	89828200						
15	A	20160120	36.68	37.61	36.13	37.26	2469000		ABM	12.37	43.45%	79787400						
16	A	20160121	37.35	37.83	36.81	37.23	2298300		ABR	0.31	4.34%	27556100						
17	A	20160122	37.91	38.18	37.58	37.98	1834400		ABR-A	0.57	2.33%	792500						
18	A	20160125	37.4	38.03	37.4	37.61	1831200		ABR-B	2.02	8.95%	795300						
19	A	20160126	37.89	37.96	37.36	37.51	1755000		ABR-C	0.18	0.72%	521300						
20	A	20160127	37.39	37.92	36.81	37.05	1479400		ABRN	0.7	2.85%	1759800						
21	A	20160128	37.27	37.27	36.01	36.11	3479400		ABT	-6.5	-14.47%	2298099600						
22	A	20160129	36.44	37.69	36.31	37.65	2959800		ABX	8.6	116.53%	4996990800						
23	A	20160201	37.37	37.95	37	37.69	2666500		AC	2.35	7.70%	6530000						
24	A	20160202	37.18	37.55	36.95	37.07	1742300		ACC	8.43	20.39%	258457600						
25	A	20160203	37.27	37.36	36.29	37.19	2128400		ACCO	5.92	83.03%	163653100						
26	A	20160204	37.15	37.79	36.97	37.42	2833400		ACH	1.97	23.91%	11563400						
27	A	20160205	37.26	37.31	35.83	36.04	4424600		ACM	6.33	21.08%	296759000						
28	A	20160208	35.61	35.78	34.39	34.8	3888600		ACN	12.63	12.09%	650155300						
29	A	20160209	34.21	35.77	34.15	35.37	3464400		ACP	2.08	18.33%	21179200						
30	A	20160210	35.63	36.73	35.53	35.85	3169900		ACRE	2.29	20.02%	35062000						
31	A	20160211	35.12	35.61	34.94	35.33	3224000		ACV	0.62	3.41%	12734300						
32	A	20160212	35.84	36.23	35.52	36.22	3923600		ADC	12.06	35.48%	51966400						
33	A	20160215	36.22	36.22	36.22	36.22	0		ADM	8.97	24.45%	909133500						
34	A	20160216	36.72	37.17	36.4	37.08	2903600		ADNT	11.6	24.68%	101270800						
35	A	20160217	35.22	38.13	34.75	37.87	5382300		ADPT	-46.88	-85.99%	181359500						