



CARS SALES DASHBOARD | DETAILS

Sales Insight

Menu

Overview

Filters

Body Style

All

Dealer\_Name

All

Transmission

All

Engine

All

YTD Total Sales

\$70.84M

\$371.2M

MTD Total Sales: \$54....

YTD Avg Price

(\$0.22K) -0.79%

\$28.0K

MTD Total Profit: \$28.26k

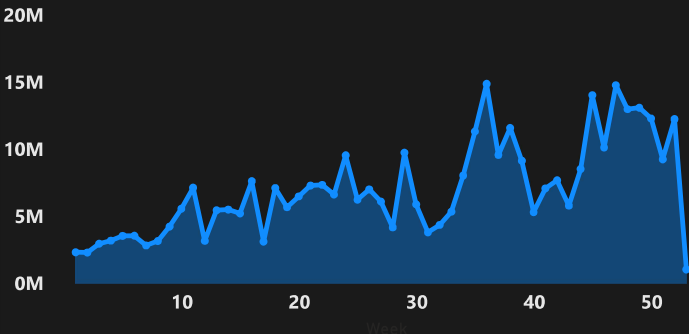
YTD Cars Sold

2.62K 19.73%

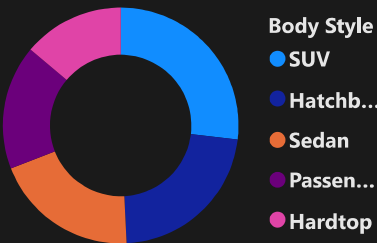
13.3K

MTD Cars Sold: \$1.92k

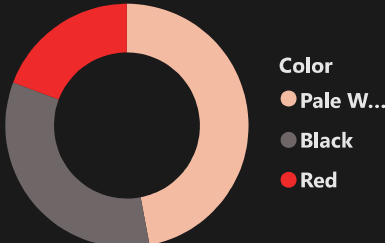
YTD Sales Weekly Trend



YTD Total Sales by Body Style



YTD Total Sales by Color



YTD Cars Sold by Dealer\_Region



Company wise Sales Trend

Company	YTD Avg Price	YTD Cars Sold	YTD Total Sales	%Gt YTD Total Sales
Acura	\$24.9K	376.0	\$93,45,893.0	9345893
Audi	\$22.2K	259.0	\$57,61,502.0	5761502
BMW	\$25.7K	445.0	\$1,14,27,780.0	11427780
Buick	\$32.2K	243.0	\$78,20,952.0	7820952
Cadillac	\$42.2K	363.0	\$1,53,31,669.0	15331669
Chevrolet	\$26.0K	1043.0	\$2,71,12,493.0	27112493
Chrysler	\$25.9K	618.0	\$1,60,13,252.0	16013252
Dodge	\$26.4K	949.0	\$2,50,17,441.0	25017441
Total	\$28.0K	13261.0	\$37,11,85,120.0	371185120