

Movie Industry

1980 - 2020

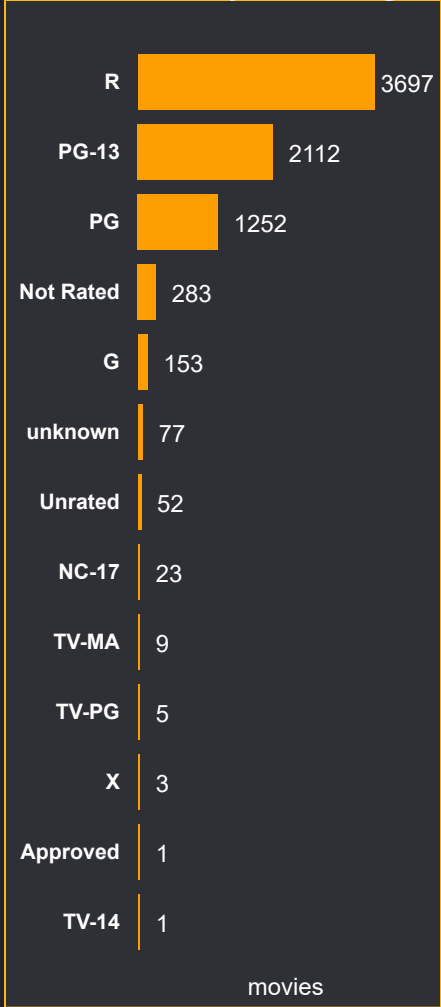
7511
Total Movies

6.39
Average of score

675M
votes

391bn
total profit

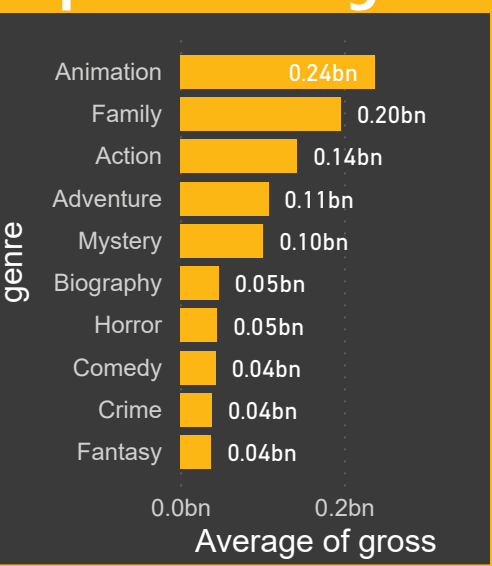
Movie by rating



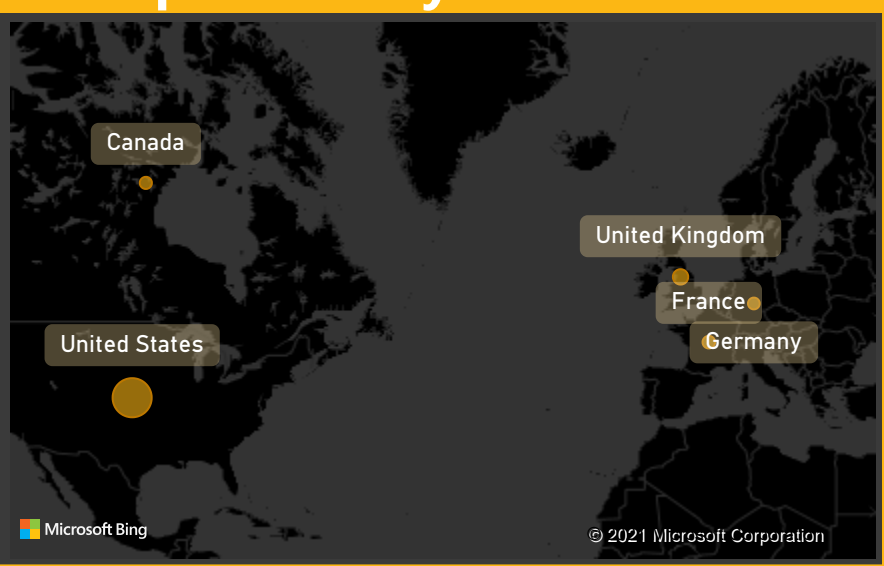
Genre Profit %

Genre	Profit	% Take profit
Family	177581583	855.21%
Horror	34650583	229.53%
Animation	174550224	179.03%
Mystery	74088528	173.44%
Thriller	14288945	141.67%
Adventure	72315074	105.34%
Action	94163714	93.70%
Comedy	28079148	84.66%
Drama	24364817	83.42%
Biography	28795038	59.98%
Crime	22319790	35.78%
Fantasy	21711389	34.70%
Music	110014	
Musical	2595346	
Sport	1067629	
Sci-Fi	10261987	-35.00%
Romance	6819500	-43.27%
Western	3675295	-47.50%
History	-323562	-200.00%

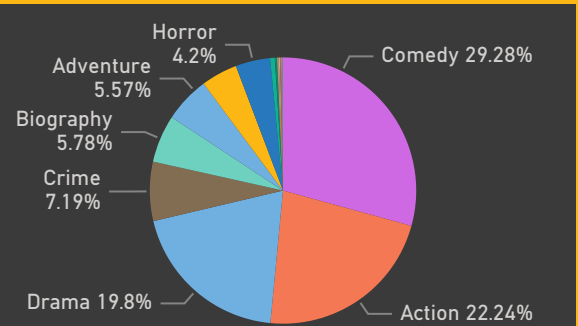
Top 10 Genre gross



Top 5 Country movie maker



Total Genre



score and profit by year

