

Work Permits Issued by Year & Program

IMP Program

Program	Year	Work Permits
IMP	2000	44,070
IMP	2001	46,815
IMP	2002	50,325
IMP	2003	54,265
IMP	2004	64,395
IMP	2005	73,695
IMP	2006	83,490
IMP	2007	92,830
IMP	2008	115,660
IMP	2009	139,720
IMP	2010	158,765
IMP	2011	197,180
IMP	2012	225,870
IMP	2013	253,800
IMP	2014	269,015
IMP	2015	261,555
IMP	2016	302,140
IMP	2017	335,920
IMP	2018	380,860
IMP	2019	453,110
IMP	2020	457,710
IMP	2021	429,915
IMP	2022	647,135
IMP	2023	1,075,270
IMP	2024	1,263,030
Total		7,476,540

TFW Program

Program	Year	Work Permits
TFW	2000	22,435
TFW	2001	26,105
TFW	2002	29,175
TFW	2003	33,950
TFW	2004	37,140
TFW	2005	43,290
TFW	2006	53,920
TFW	2007	78,195
TFW	2008	110,490
TFW	2009	112,455
TFW	2010	92,060
TFW	2011	81,495
TFW	2012	86,515
TFW	2013	103,890
TFW	2014	93,750
TFW	2015	59,950
TFW	2016	51,035
TFW	2017	46,015
TFW	2018	56,015
TFW	2019	73,325
TFW	2020	76,380
TFW	2021	81,450
TFW	2022	119,120
TFW	2023	187,450
TFW	2024	236,120
Total		1,991,725

H&C Program

Program	Year	Work Permits
H&C	2015	17,923
H&C	2016	22,444
H&C	2017	39,533
H&C	2018	53,410
H&C	2019	64,081
H&C	2020	49,297
H&C	2021	52,047
H&C	2022	76,979
H&C	2023	132,636
H&C	2024	189,327
H&C	2025	100,611
Total		798,288

Work Permits Issued by Category & Program

IMP Program

Category 1	Work Permits
Agreements	635,515
Canadian Interests	5,587,875
Not stated	550,330
Other IMP Participants	693,470
Vulnerable workers	9,350
<b>Total</b>	<b>7,476,540</b>

TFW Program

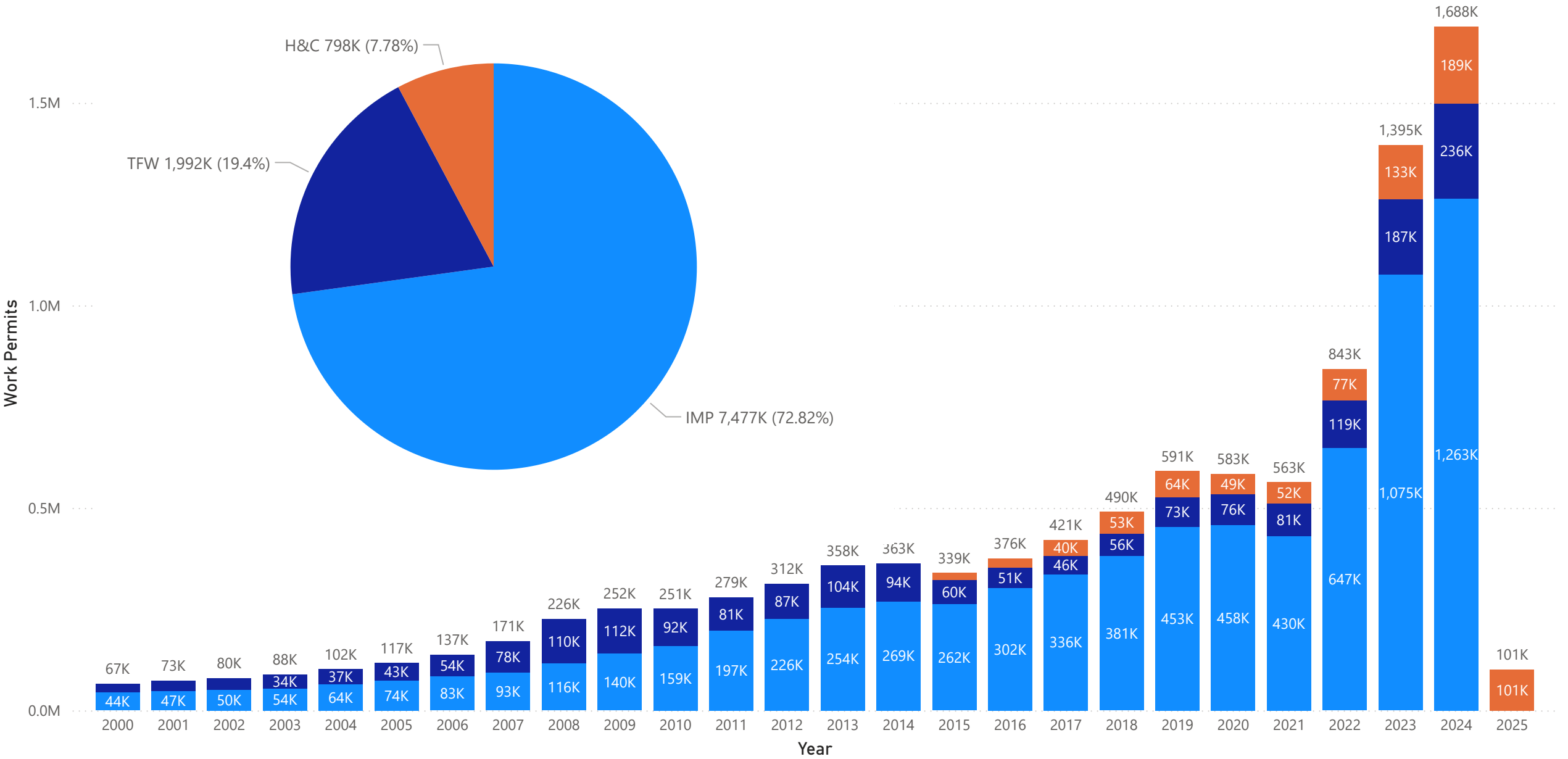
Category 1	Work Permits
Agricultural Workers	298,025
Caregivers	22,525
Live-In Caregivers	347,635
Not stated	1,955
Other Temporary Foreign Workers with LMIA	1,321,585
<b>Total</b>	<b>1,991,725</b>

H&C Program

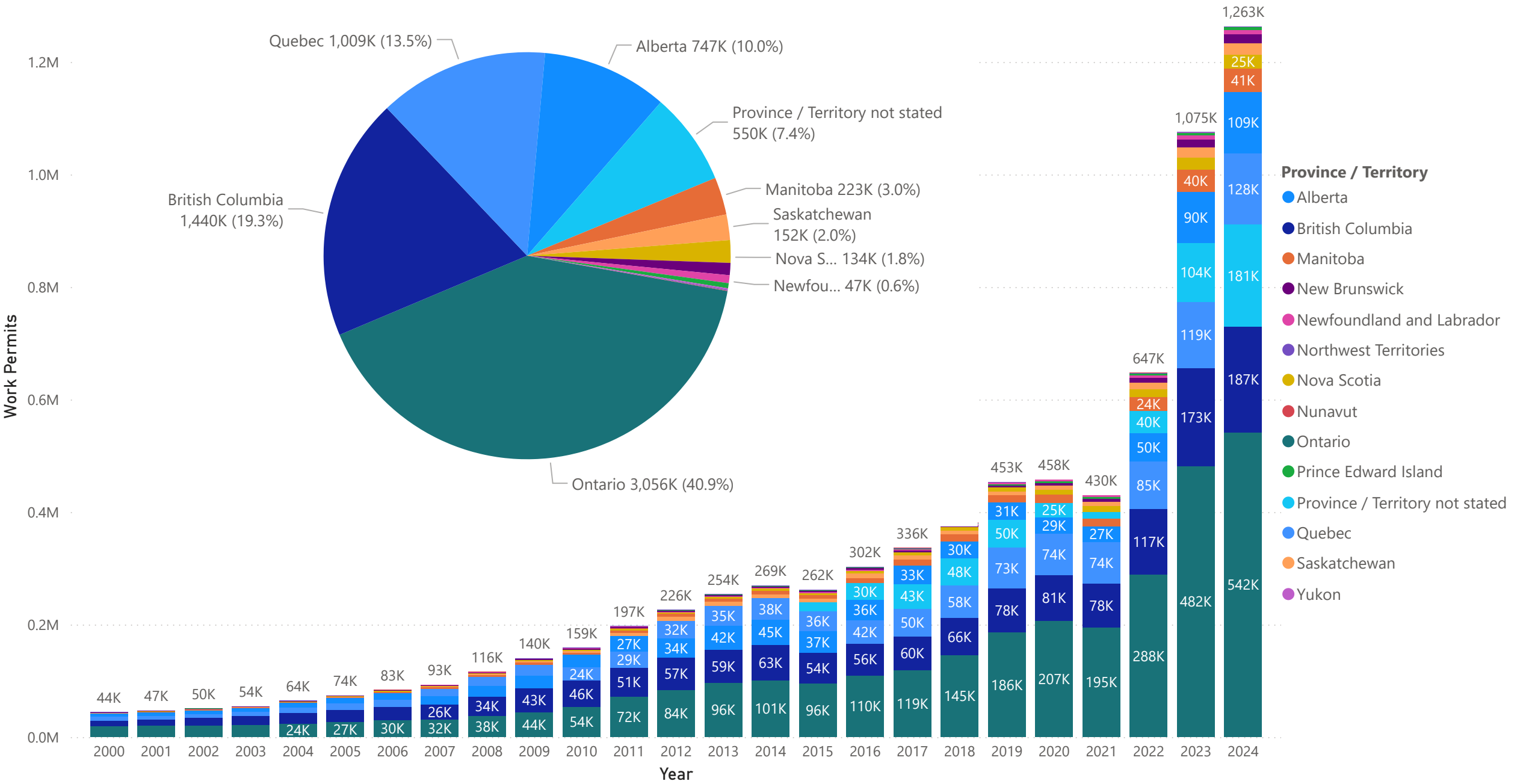
Country	Work Permits
Afghanistan	8,975
Albania	2,349
Algeria	8,641
Andorra	8
Angola	4,698
Antigua and Barbuda	198
Argentina	333
Armenia	175
Australia	127
Austria	42
Azerbaijan	1,958
Bahama Islands, The	2,577
Bahrain	150
Bangladesh	26,710
Barbados	1,157
Belarus	169
Belgium	134
Belize	62
Benin, Republic of	1,002
Bhutan	37
Bolivia	343
Bosnia-Herzegovina	105
Botswana, Republic of	300
Brazil	2,028
Brunei	10
Bulgaria	246
Burkina-Faso	1,907
<b>Total</b>	<b>798,288</b>

Work Permits Issued by Year & Program

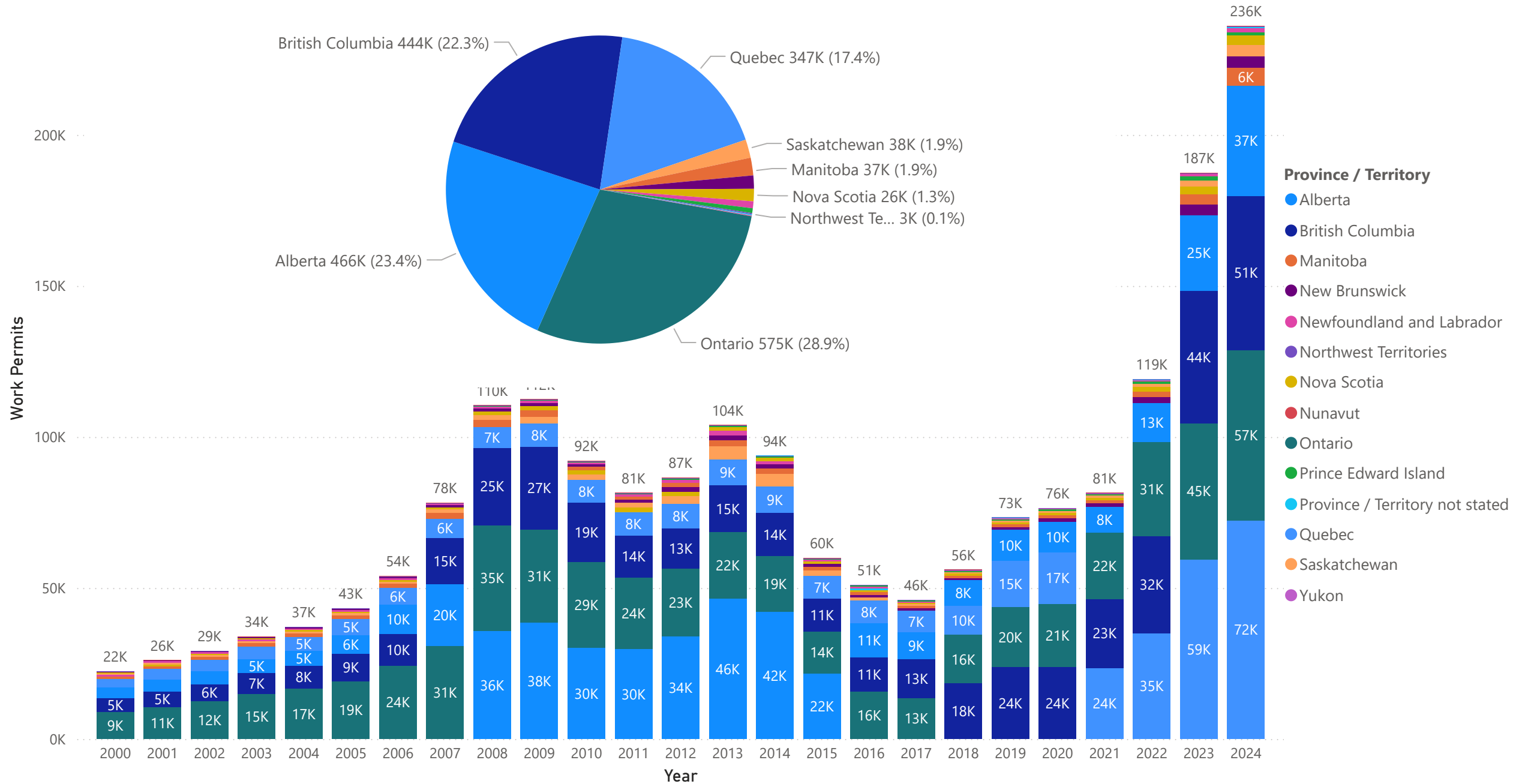
Program H&C IMP TFW



IMP Program - Work Permits Issued by Year & Province / Territory

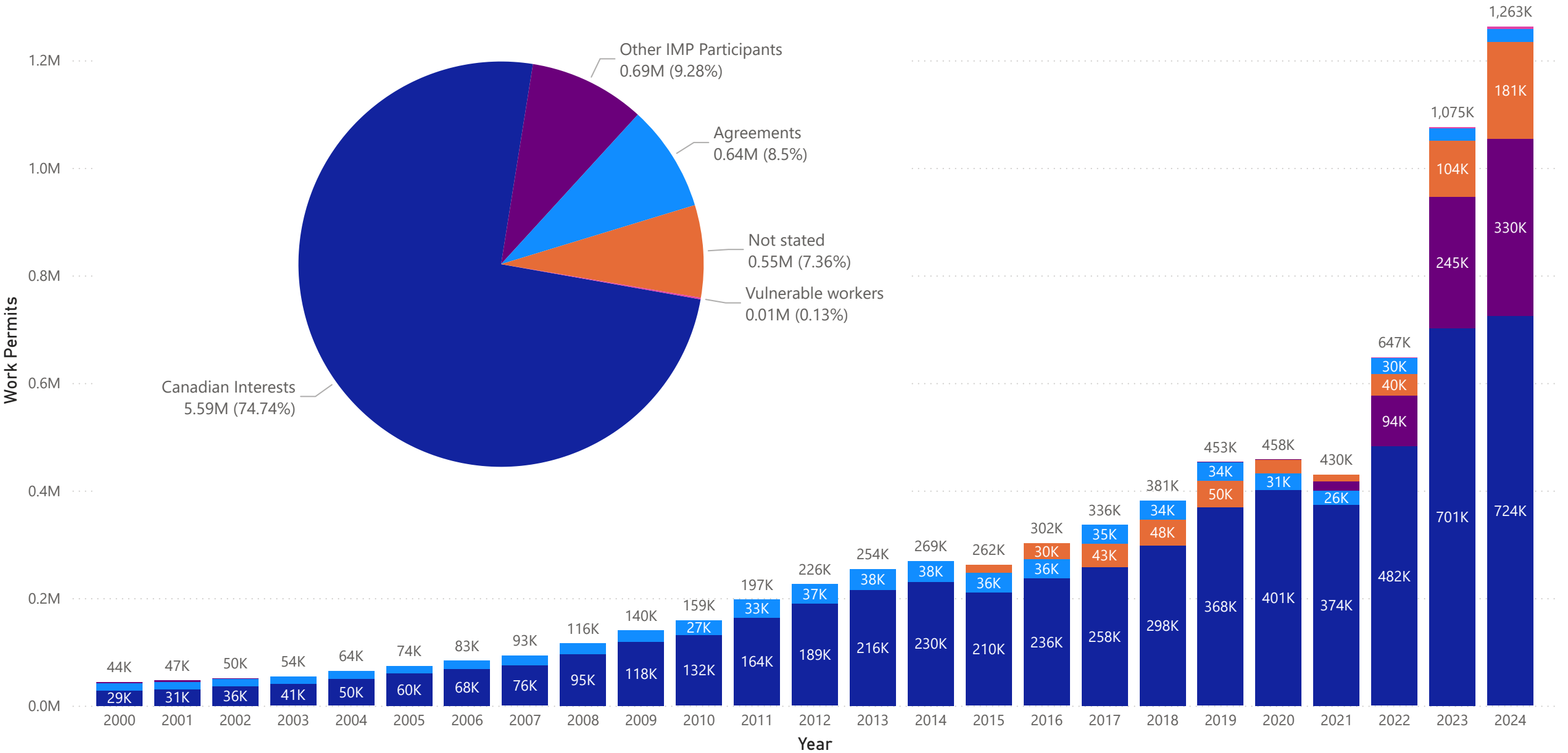


## TFW Program - Work Permits Issued by Year & Province / Territory



IMP Program - Work Permits Issued by Year & Category 1

Category 1   Agreements   Canadian Interests   Not stated   Other IMP Participants   Vulnerable workers



TFW Program - Work Permits Issued by Year & Category 1

Category 1 ● Agricultural Workers ● Caregivers ● Live-In Caregivers ● Not stated ● Other Temporary Foreign Workers with LMIA

