

HR ANALYTICS DASHBOARD

Human Resources

Research & Development

Sales

Gender

Male

32.40K

Female

21.98K

Overall Employees

1473

Overall Employees

100.0%

Avg Age

37

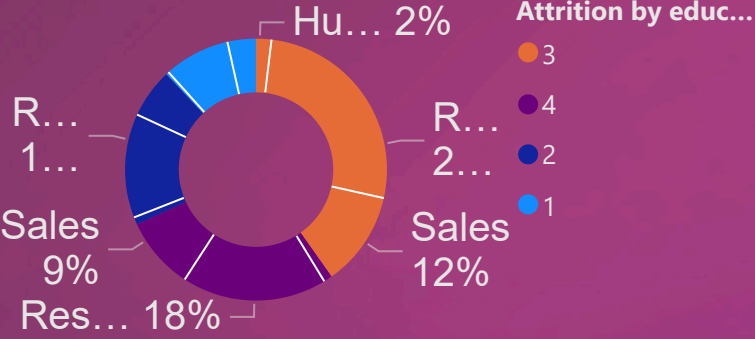
Overall Employees

6.5K

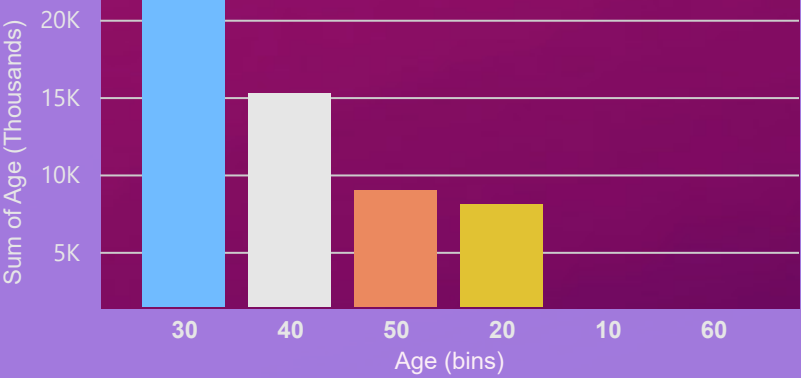
Overall Employees

7.0

Attrition by education



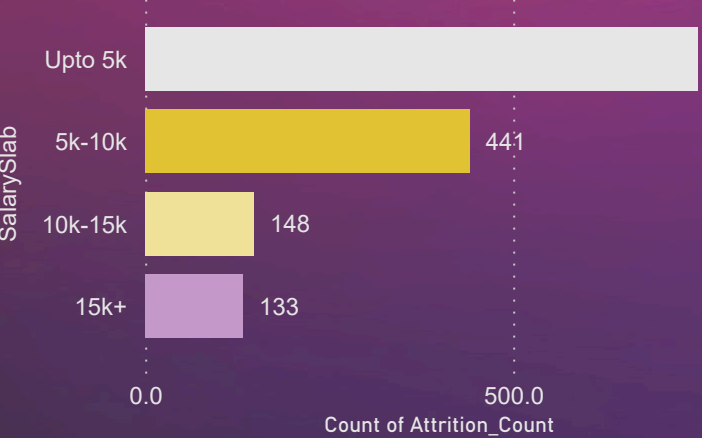
Attrition by Age



JobRole

JobRole	1	2	3	4	Total
Healthcare Representative	27	19	43	43	132
Human Resources	10	16	13	13	52
Laboratory Technician	56	48	75	81	260
Manager	21	21	27	33	102
Manufacturing Director	26	32	49	38	145
Research Director	15	16	27	22	80
Research Scientist	54	53	90	95	292
Sales Executive	69	54	91	112	326
Sales Representative	12	21	28	23	84
Total	290	280	443	460	1473

Age by Salary Slab



Attrition by years at Company



Attrition by JobRole

