



Live Sessions

Improve your coding skills

Live class

📅 Start Time: 18 April, 24 • 7:20 PM | ⌚ Duration: 15 mins |

Live Class Starts in

0
Days

:

1
Hrs

:

9
Mins

:

14
Secs

⏮️ Start Live Class

→|

📝 Notes

Modern India - Mcq's Practice for Pre 2025 All changes saved

• Type your notes here

🖨️ Take Screenshot

📄 Download PDF

Core Java Lesson 1 – Oops Concept

About Trainer



Shaik Arafath
History Expert | 7+ Years Experience | Wrote UPSC Mains Thrice

Rate the Video



Logical Reasoning

Analytical Puzzles

7 models

Core Java

View Series

Logical Reasoning

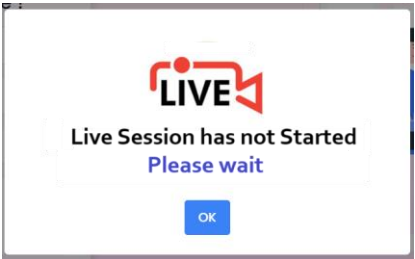
Analytical Puzzles

7 models

Python

View Series

(1) When clicked it show a pop up like we have given in the home page form

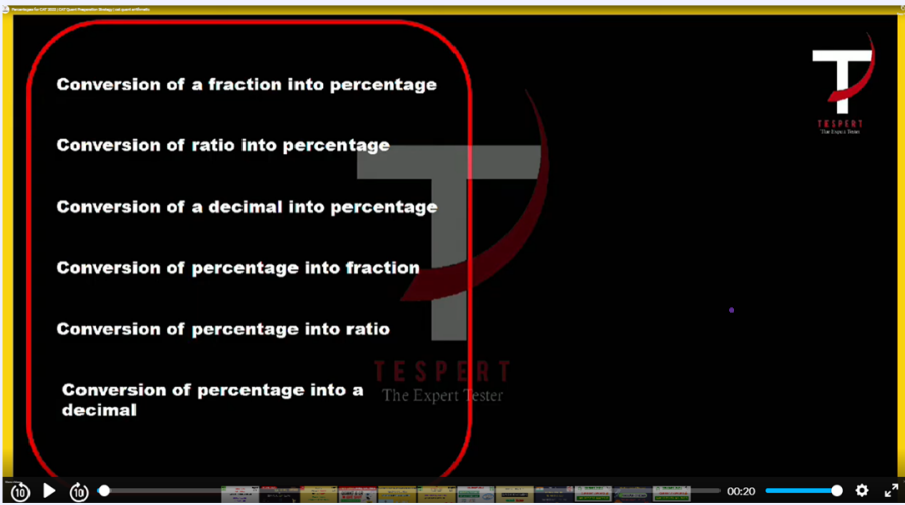


(2) When the student wants to watch the previous lessons – He clicks on **View Series** and then it should open another page, where it shows video player – playing the video and on the right side showing the list of the topics on the right hand side





Core Java


Improve your coding skills




Up Next

- 

Important Formulas & Tips: Percentages
Doc | 18 pages
- 

Practice Test: Percentages - 1
Test | 10 ques
- 

CAT Previous Year Questions: Percentages
Doc | 1 page
- 

Solved Examples: Percentages
Doc | 6 pages

Core Java

Lesson 1 – Oops Concept

In the mobile view the video should be on the **top without header** and sections below

