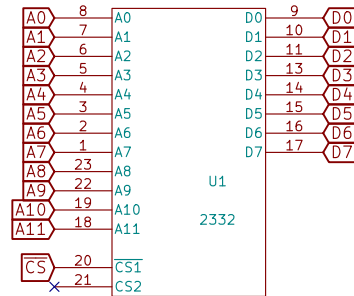
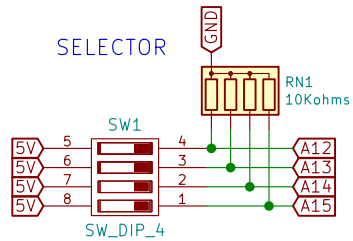


2332 ROM SOCKET

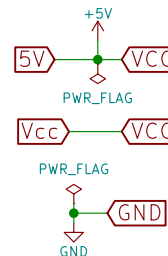
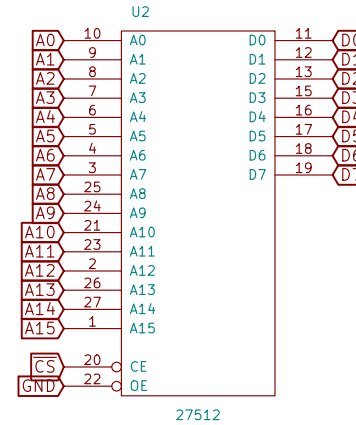


SELECTOR

J1  
Conn\_01x01

Common for  
External Switch Option

27512 EPROM



## DESCRIPTION:

This adapter will work in the Editor ROM or Character ROM sockets, allowing selection of one of 16 different ROM images. It has a header for external switches and room for a DIP block. NOTE: This adapter does NOT work in SuperPET Editor socket.

## PET/CBM Multi-ROM Adapter

Steve J. Gray

Sheet: /  
File: Multi-PET-ROM.sch

**Title: PET/CBM Multi-ROM**

Size: USLetter | Date: 2018-10-17  
KiCad E.D.A. kicad (5.0.0)

Rev: 1.0  
Id: 1/1