



Tata Open  
2.73M

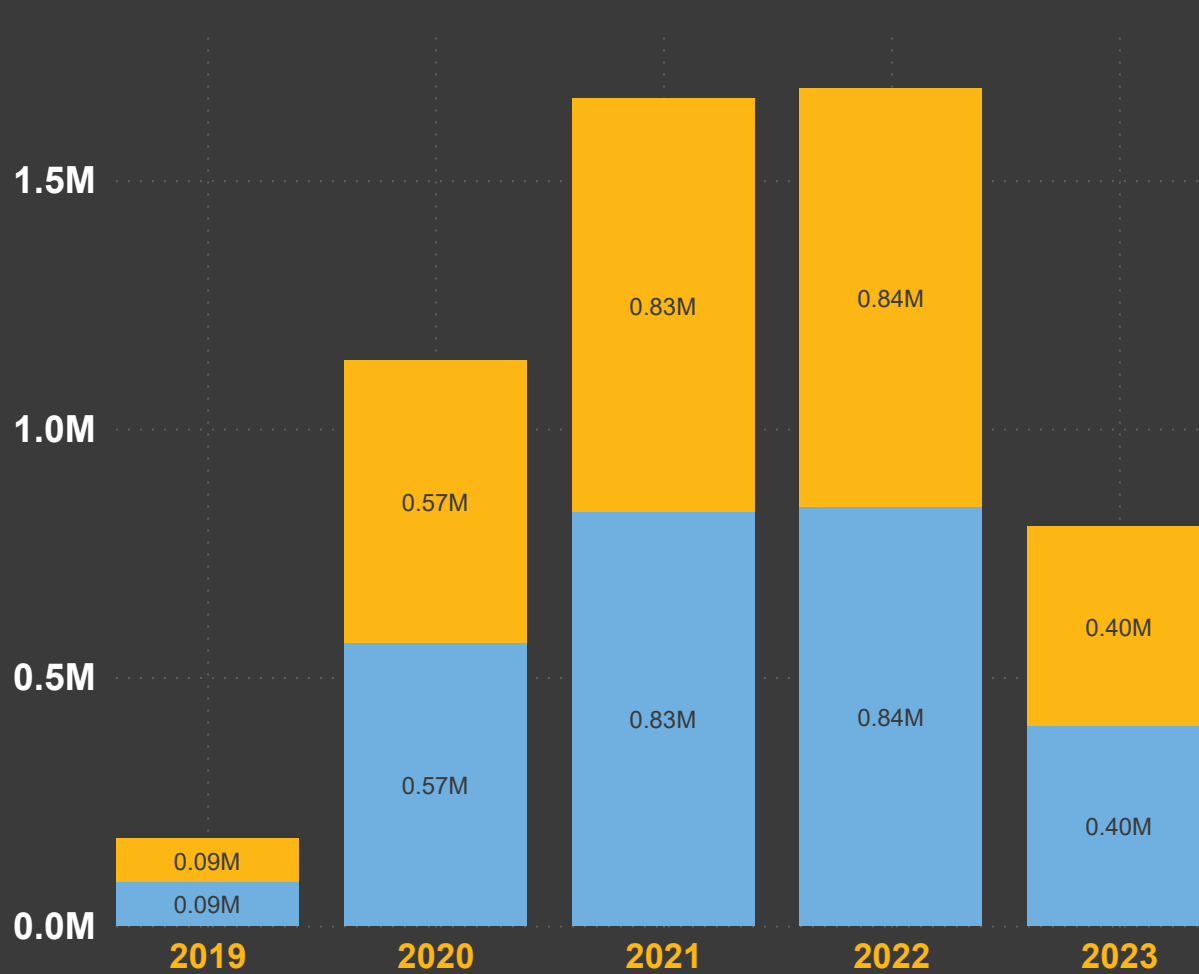
Tata Close  
2.73M

Tata High  
2.73M

Tata Low  
2.73M

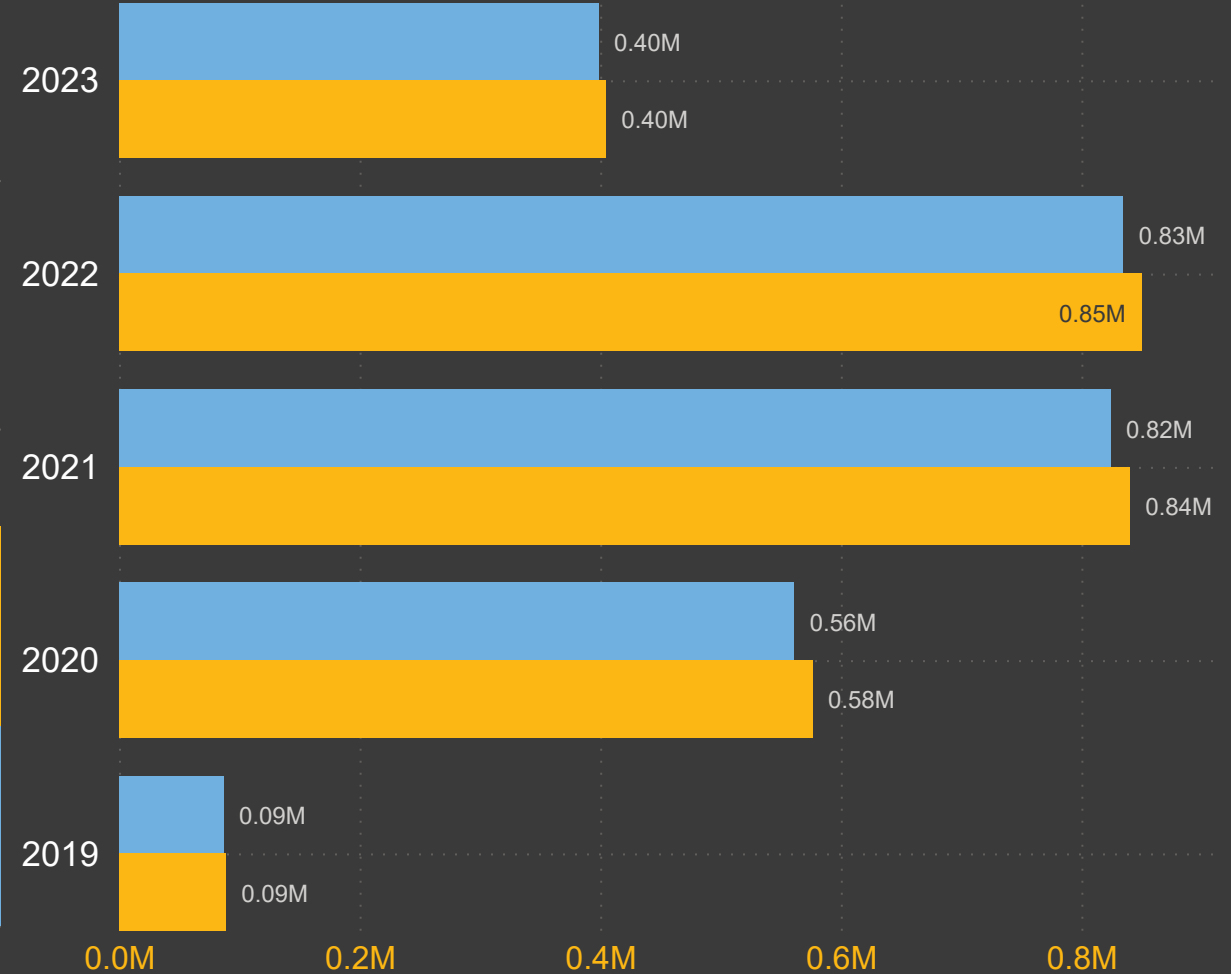
Tata Consultancy Market Summary

Sum of Total Open Sum of Total Close

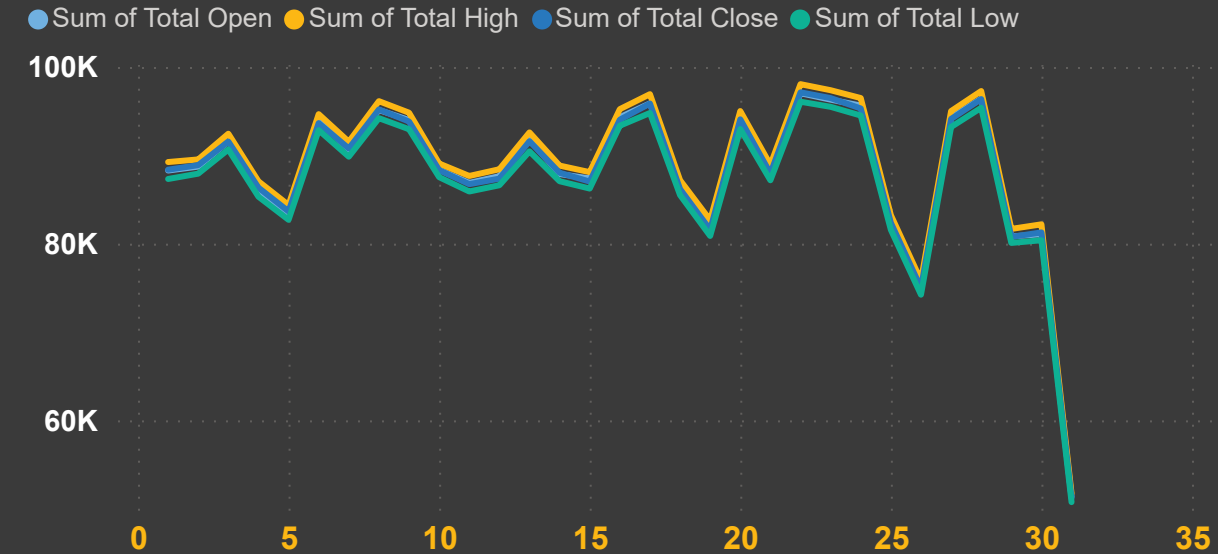


Tata Consultancy Market Summary

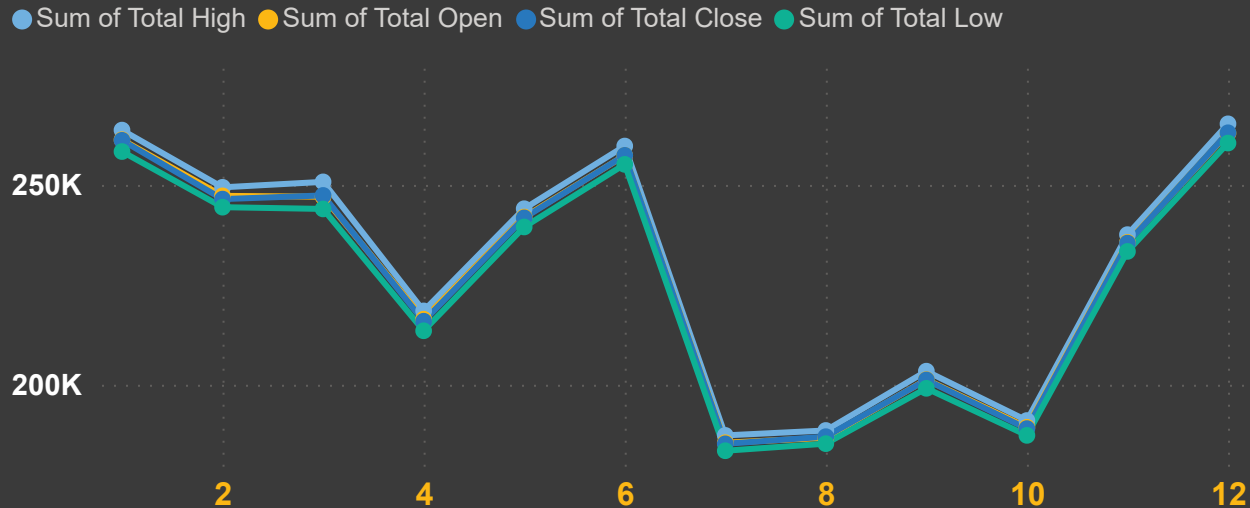
Sum of Total Low Sum of Total High



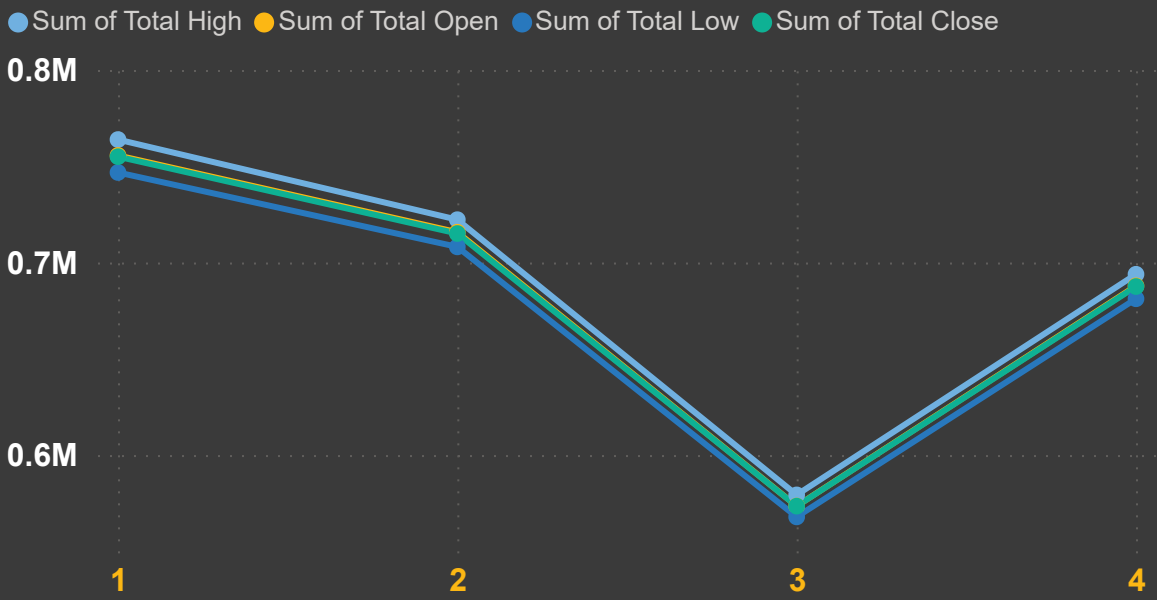
TCS Stock Day



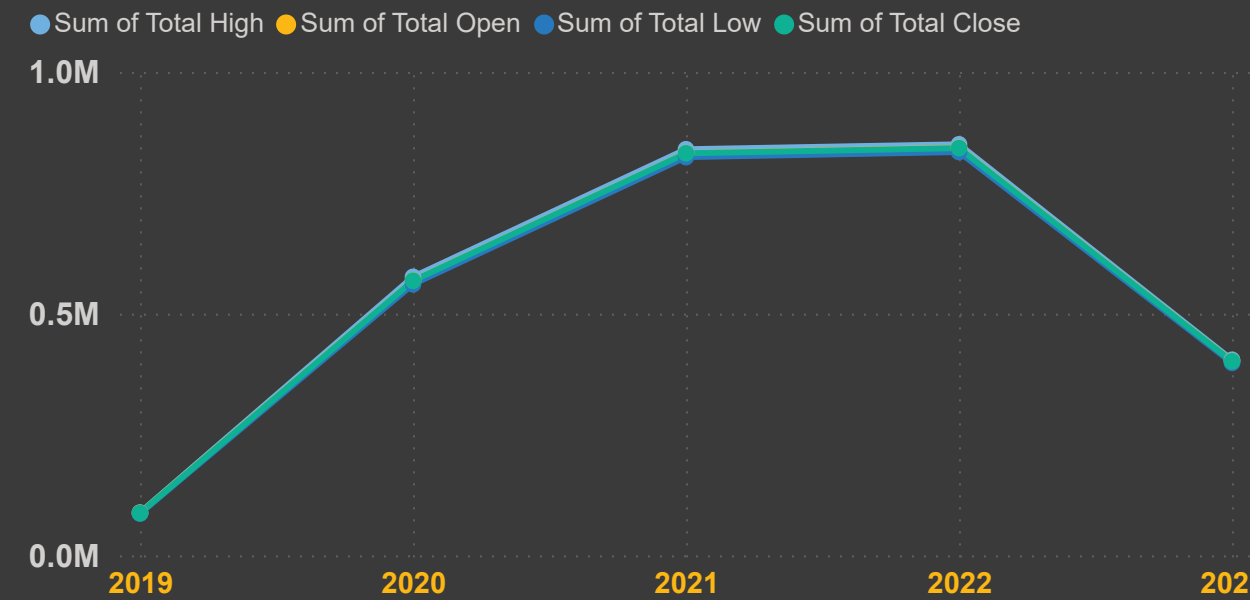
TCS Stock Month



TCS Stock Quarter



TCS Stock Year



Year	Quarter	Month	Day	Sum of Total Open	Sum of Total High	Sum of Total Low	Sum of Total Close
2019	Qtr 4	November	1	2,264.00	2,275.00	2,195.00	2,200.90
2019	Qtr 4	November	4	2,207.00	2,229.20	2,180.90	2,193.95
2019	Qtr 4	November	5	2,197.00	2,211.00	2,169.00	2,201.85
2019	Qtr 4	November	6	2,200.00	2,210.80	2,179.00	2,188.50
2019	Qtr 4	November	7	2,204.50	2,204.50	2,175.20	2,185.35
2019	Qtr 4	November	8	2,189.60	2,189.60	2,124.00	2,129.95
2019	Qtr 4	November	11	2,135.00	2,139.00	2,091.00	2,100.95
2019	Qtr 4	November	13	2,118.00	2,183.80	2,118.00	2,178.60
2019	Qtr 4	November	14	2,187.50	2,200.00	2,146.70	2,196.80
2019	Qtr 4	November	15	2,196.00	2,211.50	2,168.75	2,174.45
2019	Qtr 4	November	18	2,178.40	2,187.75	2,148.75	2,152.60
2019	Qtr 4	November	19	2,153.00	2,154.65	2,105.00	2,108.80
2019	Qtr 4	November	20	2,121.95	2,135.00	2,094.50	2,108.55
2019	Qtr 4	November	21	2,112.00	2,126.60	2,107.40	2,118.10
2019	Qtr 4	November	22	2,097.00	2,107.00	2,060.50	2,071.70
2019	Qtr 4	November	25	2,074.55	2,084.95	2,052.20	2,081.50
2019	Qtr 4	November	26	2,089.85	2,097.90	2,035.05	2,046.65
2019	Qtr 4	November	27	2,052.00	2,071.70	2,046.55	2,054.30
2019	Qtr 4	November	28	2,067.05	2,084.40	2,060.00	2,077.05
Total				27,32,780.55	27,59,333.09	27,03,977.66	27,31,049.80