

# Stock Analysis Dashboard

## INDUSTRY TYPE

Industry

## STOCK

Stock

## NSE/BSE CODE

NSE/BSE Code

Market Cap (In Rs Cr.)

70.3K

PE Ratio

40.0

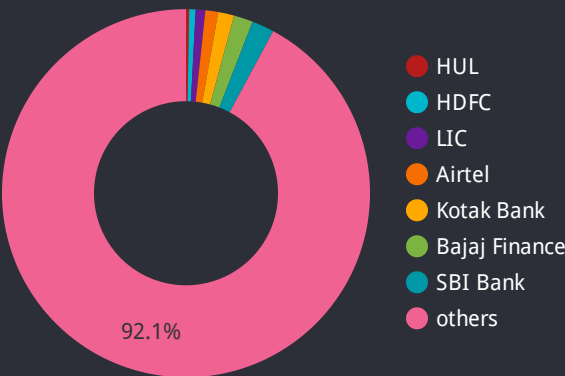
% Above 52 Week low

24.8%

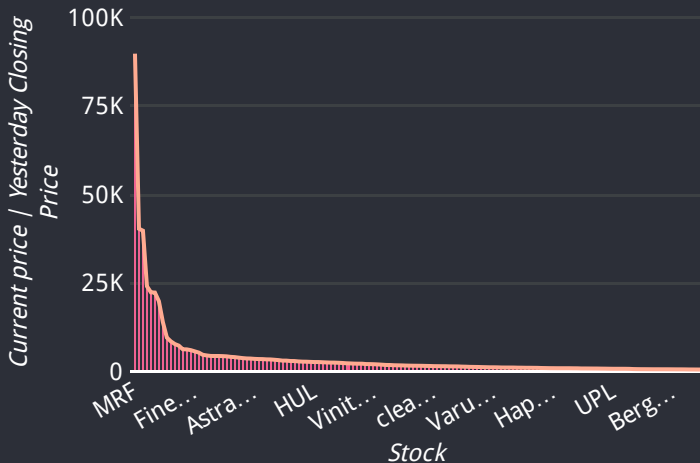
% Below 52 week high

24.0%

## Stock Share

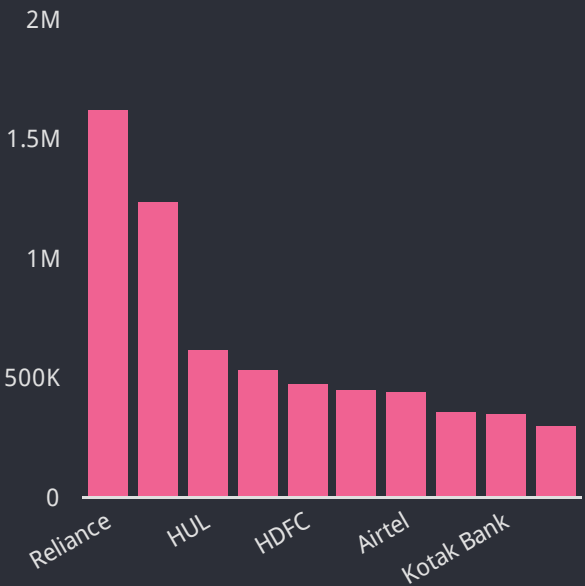


Current price Yesterday Closing Price



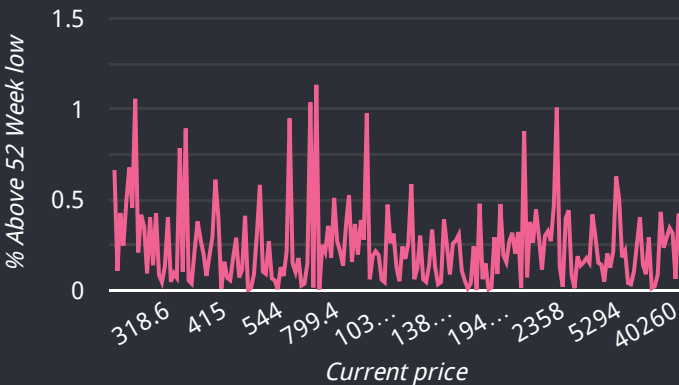
## STOCK VS MARKER CAP

Market Cap (In Rs Cr.)



## CURRENT PRICE RELATION BETWEEN % BELOW AND ABOVE 52 WEEK HIGH OR LOW

% Above 52 Week low



% Below 52 week high

