

## MAX ECOMMEERCE SALES DASHBOARD

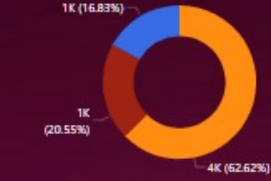
**5615**  
Sum of Quantity

37K  
Sum of Profit

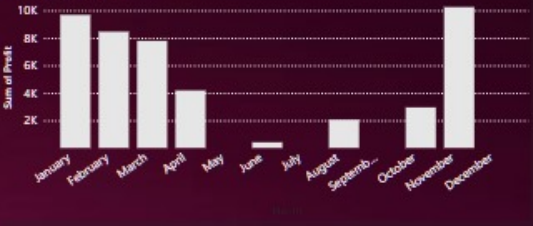
5615  
Sum of Quantity

Sum of Quantity by Category

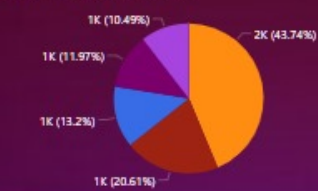
Category	Quantity	Percentage
4K	62.62%	62.62%
1K	20.55%	20.55%
1K	16.83%	16.83%



Month	Sum of Profit (K)
January	9.5
February	8.8
March	7.8
April	4.2
May	0.2
June	0.5
July	0.1
August	2.0
September	0.1
October	3.2
November	0.1
December	10.0



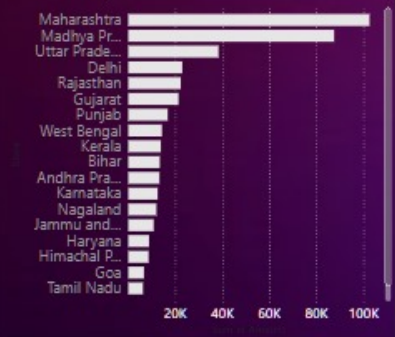
Category	Percentage
2K	43.74%
1K	20.61%
1K	13.2%
1K	11.97%
1K	10.49%



Category	Sum of Profit (K)
Printers	8.5
Bookcases	6.5
Same	4.0
Accessories	3.2
Tables	3.0



State	Approximate Number of Tweets
Maharashtra	100K
Madhya Pradesh	90K
Uttar Pradesh	85K
Delhi	45K
Rajasthan	25K
Gujarat	22K
Punjab	20K
West Bengal	18K
Kerala	15K
Bihar	12K
Andhra Pradesh	10K
Karnataka	8K
Nagaland	7K
Jammu and Kashmir	6K
Haryana	5K
Himachal Pradesh	4K
Goa	3K
Tamil Nadu	2K



Profession	Number of people (in millions)
Harwareh	50
Madhar	48
Madan Moh...	45
Shiva	42
Vinatha	40
Vindis	38
Lalla	36
Piyanka	35
Shruti	34
Alingert	33
Abhishek	32
Sunil	31
Vogant	30
Ekshen	29
Bolan	28
Gopal	27
Pardhi	26
Aunshi	25
Farah	24
Tulka	23
Anurag	22
Sheya	21
Strichand	20
Shishu	19
Mohan	18
Pardhi	17
Bharwa	16
Ludhar	15
Jay	14
Sarabhi	13
Hilish	12
Anjali	11
Gaurav	10

