

# Revenue

Total Revenue  
₹ 986.62M

Sum of normalised amount. The data is filtered on Action (blank, YEAR(Cy Date)), Action (blank, MONTH(Cy Date)) and Action (Markets Name). The Action (blank, YEAR(Cy Date)) filter keeps 4 members. The Action (blank, MONTH(Cy Date)) filter keeps 12 members. The Action (Markets Name) filter keeps 14 members.

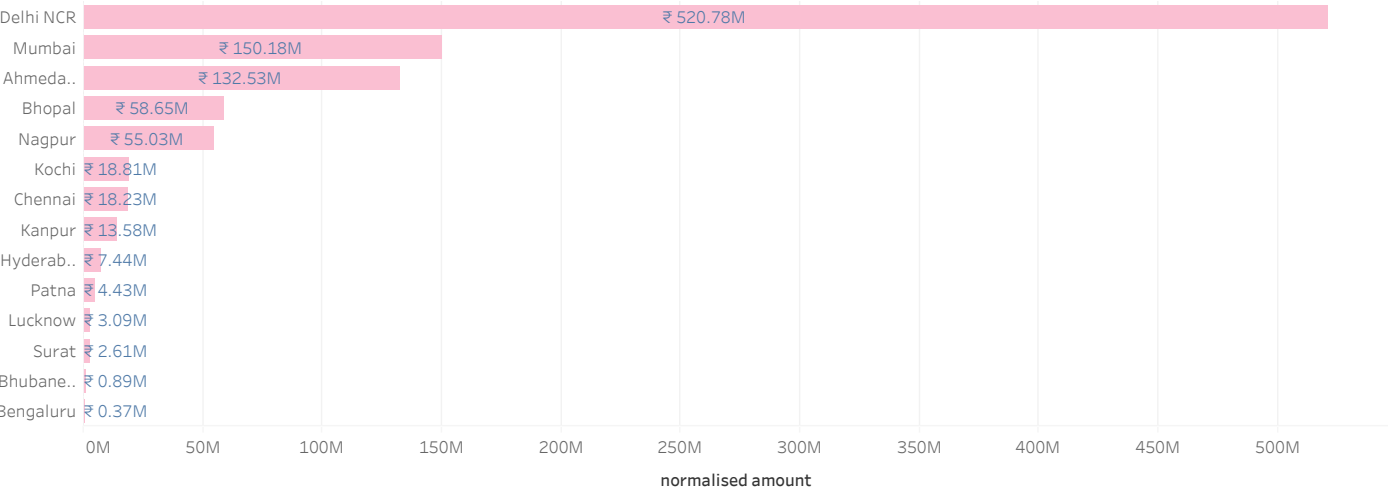
## Quantity

### Sales Quantity

2,431,539.00

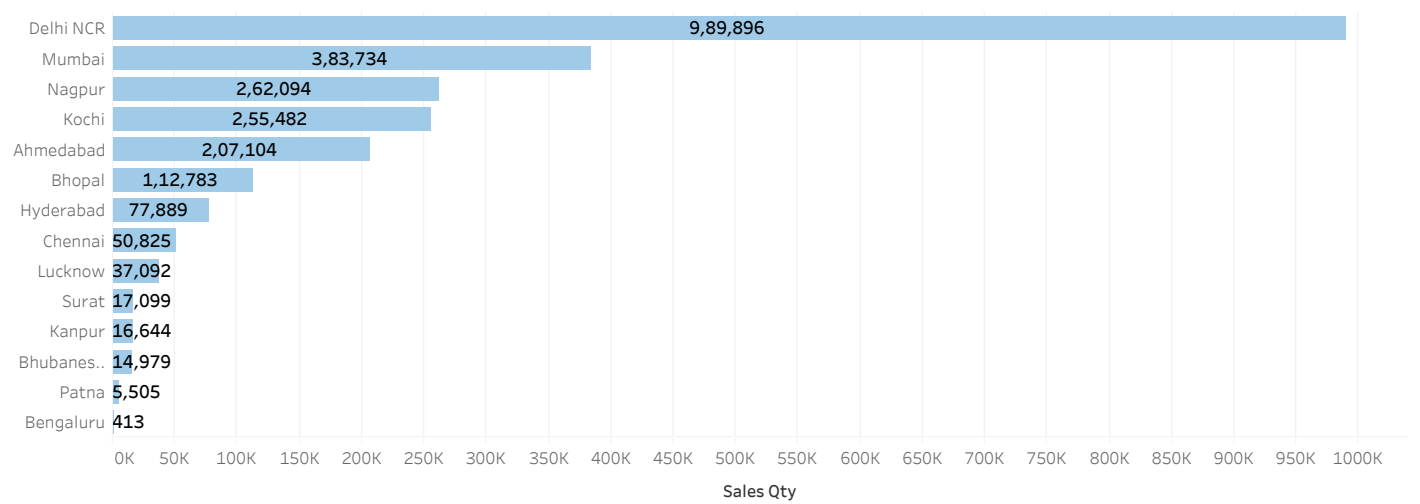
Sum of Sales Qty.The data is filtered on Action (blank, YEAR(Cy Date)), Action (blank, MONTH(Cy Date)) and Action (Markets Name). The Action (blank, YEAR(Cy Date)) filter keeps 4 members. The Action (blank, MONTH(Cy Date)) filter keeps 12 members. The Action (Markets Name) filter keeps 14 members.

Revenues by market



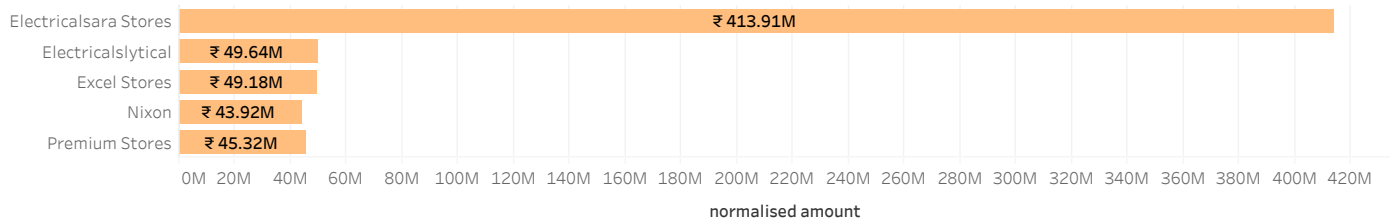
Sum of normalised amount for each Markets Name. The marks are labelled by sum of normalised amount.The data is filtered on Action (blank, YEAR(Cy Date))andAction (blank, MONTH(Cy Date)).The Action (blank, YEAR(Cy Date)) filter keeps 4 members.The Action (blank, MONTH(Cy Date)) filter keeps 12 members.

sales quantity by market



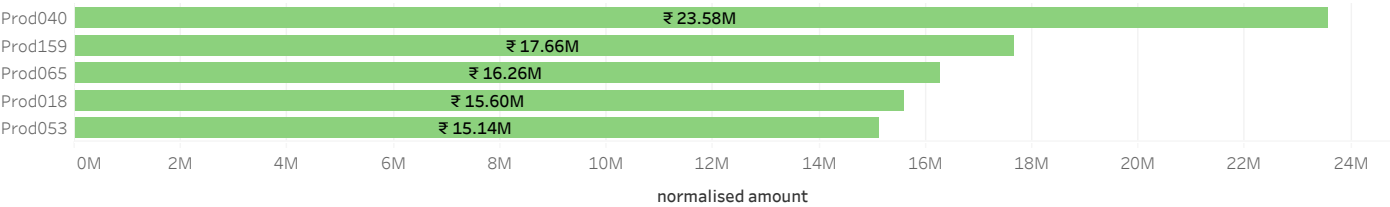
Sum of Sales Qty for each Markets Name. The marks are labelled by sum of Sales Qty.The data is filtered on Action (blank, YEAR(Cy Date)), Action (blank, MONTH(Cy Date)) and Action (Markets Name). The Action (blank, YEAR(Cy Date)) filter keeps 4 members. The Action (blank, MONTH(Cy Date)) filter keeps 12 members. The Action (Markets Name) filter keeps 14 members.

Top 5 customer



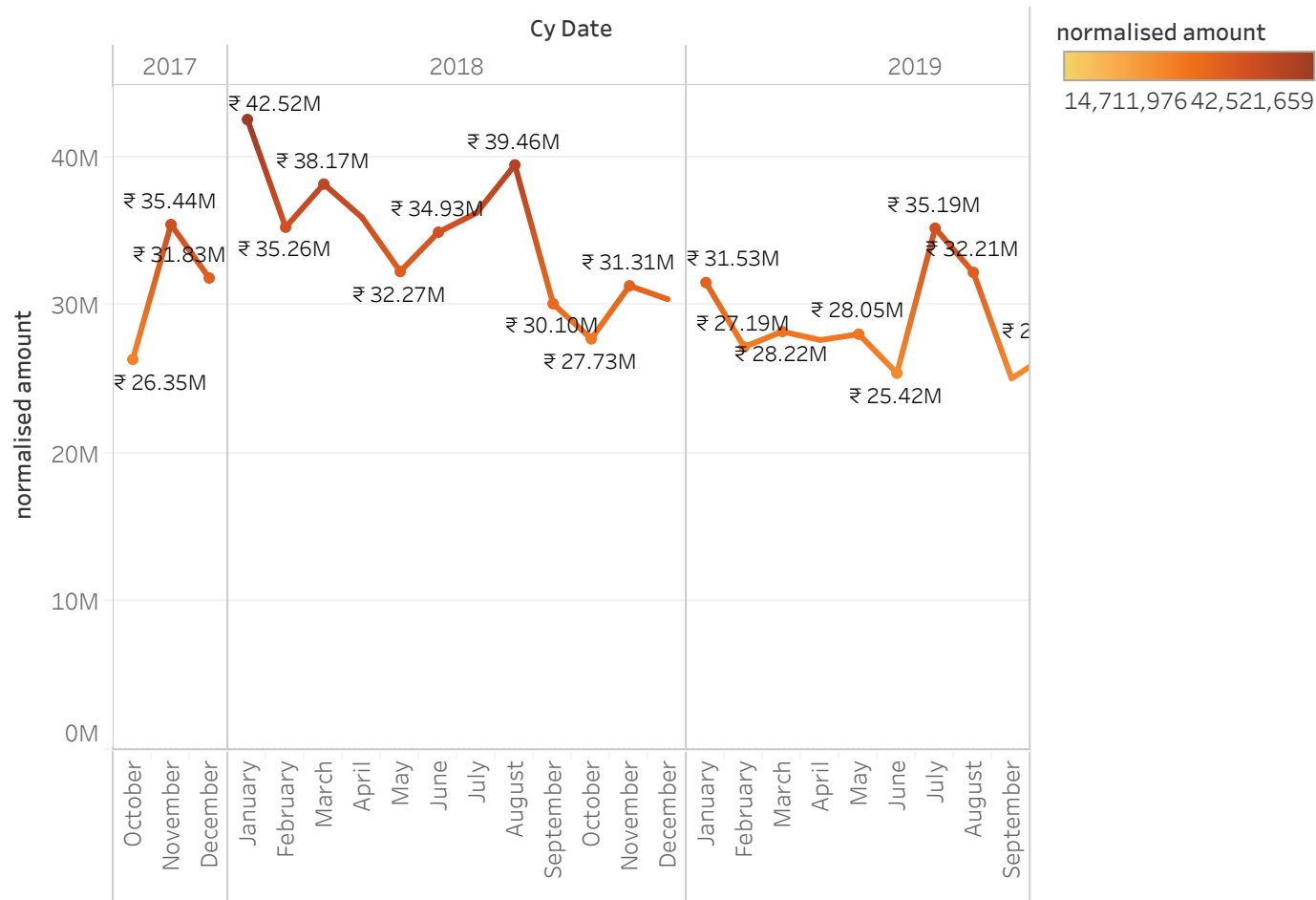
Sum of normalised amount for each Custmer Name. The marks are labelled by sum of normalised amount.The data is filtered on Action (blank, YEAR(Cy Date)), Action (blank, MONTH(Cy Date)) and Action (Markets Name). The Action (blank, YEAR(Cy Date)) filter keeps 4 members. The Action (blank, MONTH(Cy Date)) filter keeps 12 members. The Action (Markets Name) filter keeps 14 members. The view is filtered on Custmer Name, which has multiple members selected.

Top 5 products



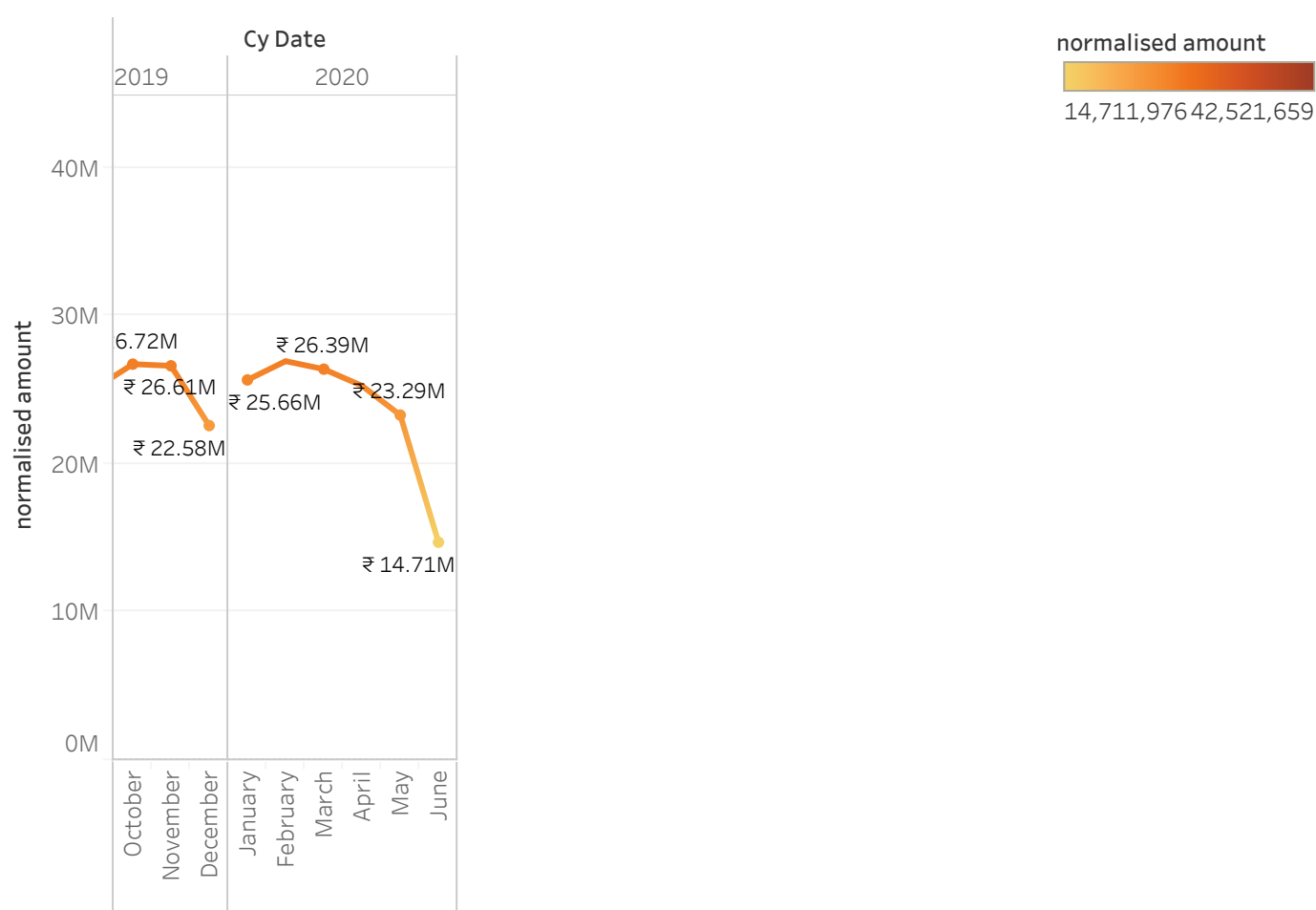
Sum of normalised amount for each Product Code (Products). The marks are labelled by sum of normalised amount. The data is filtered on Action (blank, YEAR(Cy Date)), Action (blank, MONTH(Cy Date)) and Action (Markets Name). The Action (blank, YEAR(Cy Date)) filter keeps 4 members. The Action (blank, MONTH(Cy Date)) filter keeps 12 members. The Action (Markets Name) filter keeps 14 members. The view is filtered on Product Code (Products), which has multiple members selected.

# Revenue by year



The trend of sum of normalised amount for Cy Date Month broken down by Cy Date Year. Colour shows sum of normalised amount. The marks are labelled by sum of normalised amount. The data is filtered on Action (blank, YEAR(Cy Date)), Action (blank, MONTH(Cy Date)) and Action (Markets Name). The Action (blank, YEAR(Cy Date)) filter keeps 4 members. The Action (blank, MONTH(Cy Date)) filter keeps 12 members. The Action (Markets Name) filter keeps 14 members.

# Revenue by year



The trend of sum of normalised amount for Cy Date Month broken down by Cy Date Year. Colour shows sum of normalised amount. The marks are labelled by sum of normalised amount. The data is filtered on Action (blank, YEAR(Cy Date)), Action (blank, MONTH(Cy Date)) and Action (Markets Name). The Action (blank, YEAR(Cy Date)) filter keeps 4 members. The Action (blank, MONTH(Cy Date)) filter keeps 12 members. The Action (Markets Name) filter keeps 14 members.



year

| 2017 | 2018 | 2019 | 2020 |
|------|------|------|------|
|------|------|------|------|

Blank broken down by Cy Date Year.The data is filtered on Action (blank,MONTH(Cy Date))andAction (Markets Name).The Action (blank,MONTH(Cy Date)) filter keeps 12 members.The Action (Markets Name) filter keeps 14 members.

month

| Jan | Feb | Mar | Apr | May | Jun | Jul | Aug | Sep | Oct | Nov |
|-----|-----|-----|-----|-----|-----|-----|-----|-----|-----|-----|
|-----|-----|-----|-----|-----|-----|-----|-----|-----|-----|-----|

Blank broken down by Cy Date Month. The data is filtered on Action (blank, YEAR(Cy Date)) and Action (Markets Name). The Action (blank, YEAR(Cy Date)) filter keeps 4 members. The Action (Markets Name) filter keeps 14 members.

# month

**Dec**

---

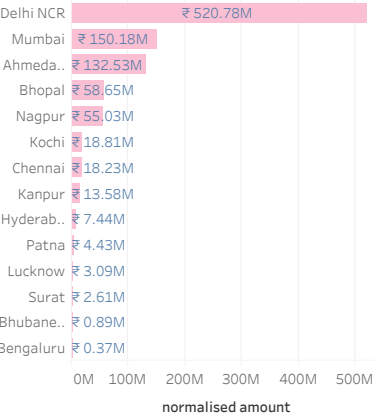
Blank broken down by Cy Date Month. The data is filtered on Action (blank, YEAR(Cy Date)) and Action (Markets Name). The Action (blank, YEAR(Cy Date)) filter keeps 4 members. The Action (Markets Name) filter keeps 14 members.

|     |     |     | 2017 | 2018 | 2019 | 2020 |     |     |     |     |     |
|-----|-----|-----|------|------|------|------|-----|-----|-----|-----|-----|
| Jan | Feb | Mar | Apr  | May  | Jun  | Jul  | Aug | Sep | Oct | Nov | Dec |

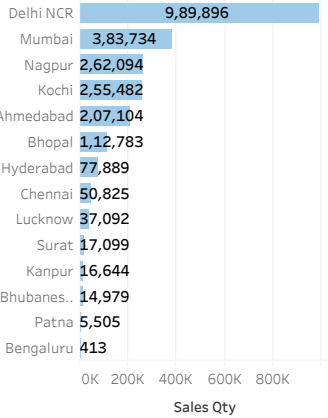
Total Revenue  
₹ 986.62M

Sales Quantity  
2,431,539.00

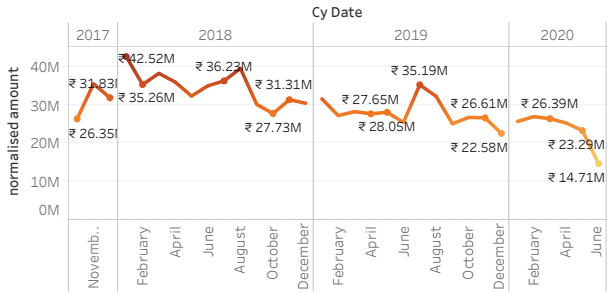
Revenues by market



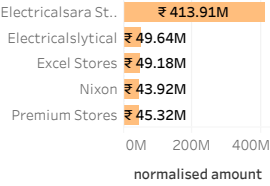
sales quantity by market



Revenue by year



Top 5 customer



Top 5 products

