

Years

2019

2020

Quarter

QTR 1

QTR 2

QTR 3

QTR 4

Rank

Store 1

Store 2

Store 3

127.41M

Total Revenue

39.04K

Average Revenue

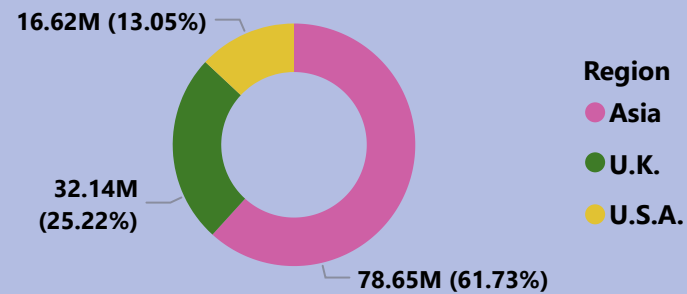
3264

Total Countries

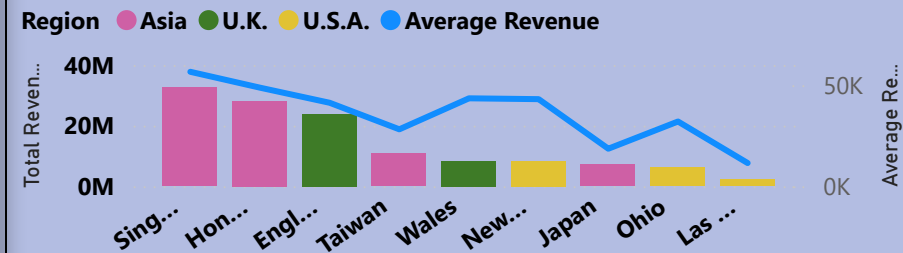
3264

Total Transaction


Total Revenue by Region



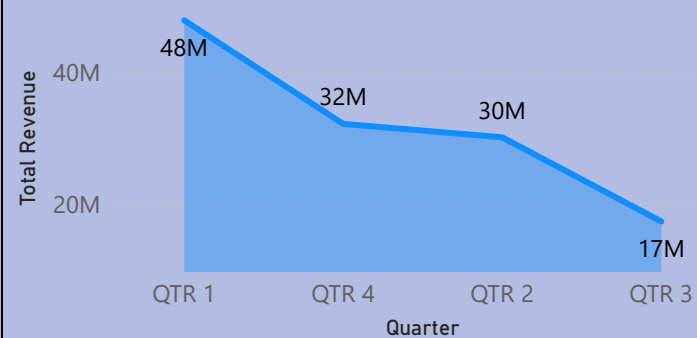
Total Revenue and Average Revenue by Country and Region



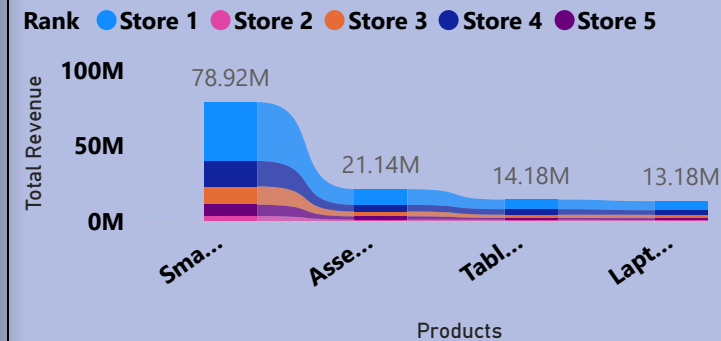
Total Revenue by Store



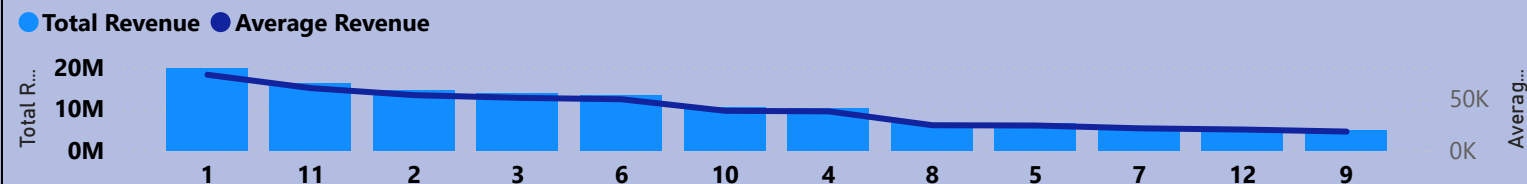
Total Revenue by Quarter



Total Revenue by Products and Rank



Total Revenue and Average Revenue by Month



Sales Reps	Total Transaction	Total Revenue
Aaron C.	192	21,63
Andrew T.	192	2,09,20
Bryan K.	192	82,73
Claire P.	192	69,30
Dennis C.	192	86,49
Edson L.	192	34,53
Emma J.	192	22,00
George C.	192	61,47
Jansen B.	192	1,37,43
Jason W.	192	83,13
Louis N.	192	1,90,08
Michelle L.	192	33,84
Simon W.	192	31,12
Toshiro T.	192	39,19
Total	3264	12,74,14