


BANK LOAN REPORT | SUMMARY



Summary

Overview

Details

STATE

All

GRADE

All

PURPOSE

All

TOTAL LOAN APPLICATIONS

38.6K

MTD

4.3K

MOM

6.9 %

TOTAL FUNDED AMOUNT

\$435.8M

MTD

\$54.0M

MOM

13 %

TOTAL LOAN RECEIVED

\$473.1M

MTD

\$58.1M

MOM

15.8 %

AVERAGE INTEREST RATE

12.0 %

MTD

12.4 %

MOM

3.5 %

AVERAGE DTI

13.3 %

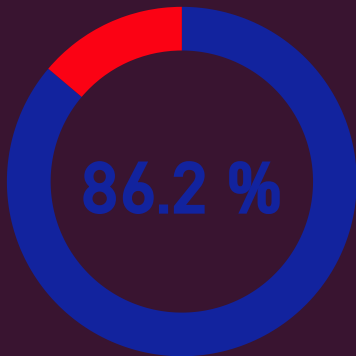
MTD

13.7 %

MOM

2.7 %

GOOD LOANS ISSUED



Good Loans Application

33K

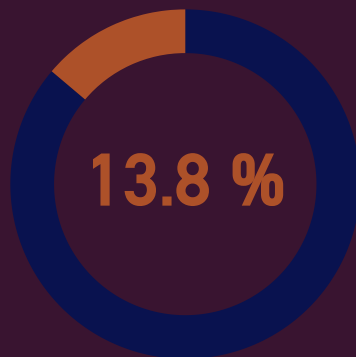
Good loan Funded Amount

\$370.22M

Good loans Received Amount

\$435.79M

BAD LOANS ISSUED



Bad Loans Application

5.3K

Bad Loan Funded Amount

\$65.53M

Bad loans Received Amount

\$37.28M

LOAN STATUS

loan_status	Total Loan Applications	Total funded amount	TOTAL LOAN RECEIVED	MTD Funded Amount	MTD LOAN RECEIVED	MTD
Charged Off	5333	\$65,532,225	\$37,284,763	\$8,732,775	\$5,324,211	
Current	1098	\$18,866,500	\$24,199,914	\$3,946,625	\$4,934,318	
Fully Paid	32145	\$351,358,350	\$411,586,256	\$41,302,025	\$47,815,851	
Grand Total	38576	\$435,757,075	\$473,070,933	\$53,981,425	\$58,074,380	

BANK LOAN REPORT | OVERVIEW



TOTAL LOAN APPLICATIONS

38.6K

MTD

MOM

4.3K

6.9 %

TOTAL FUNDED LOAN

\$435.8M

MTD

MOM

4.3K

6.9 %

TOTAL LOAN RECEIVED

\$473.1M

MTD

MOM

\$58.1M

15.8 %

AVERAGE INTEREST RATE

12.0 %

MTD

MOM

12.4 %

3.5 %

AVERAGE DTI

13.3 %

MTD

MOM

13.7 %

2.7 %

Summary

Overview

Details

STATE

All



GRADE

All

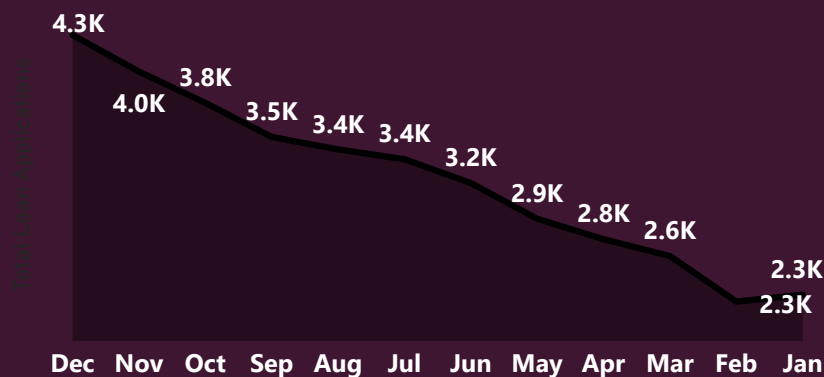


GOOD VS BAD LOAN

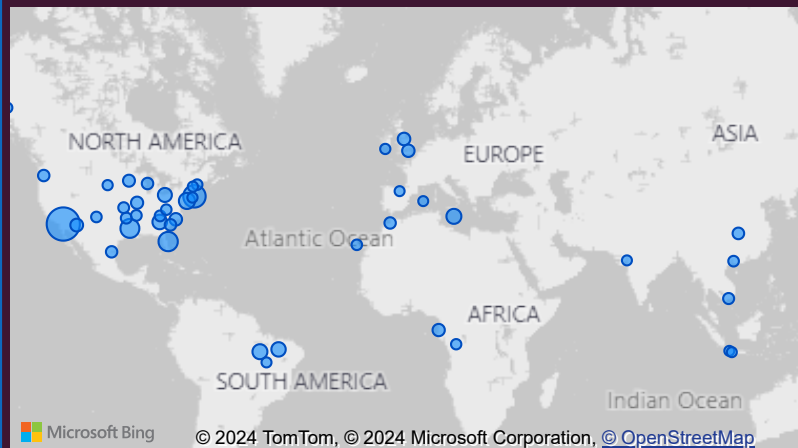
All



Total Loan Applications by Month

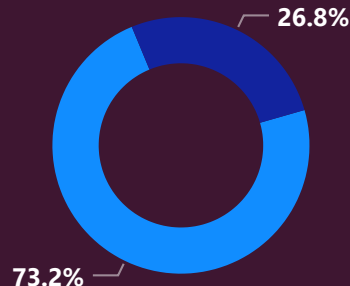


Total Loan Applications by address_state

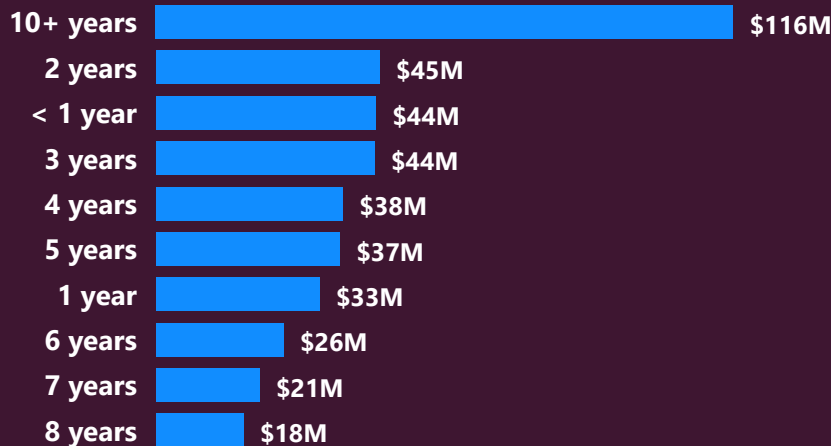


Total Loan Applications by term

36 months 60 months

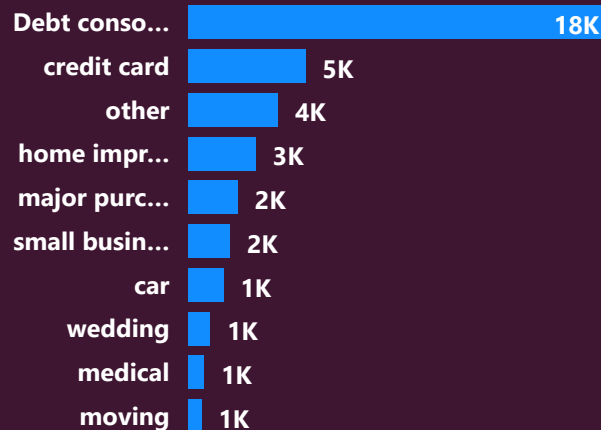


Total funded amount by emp_length



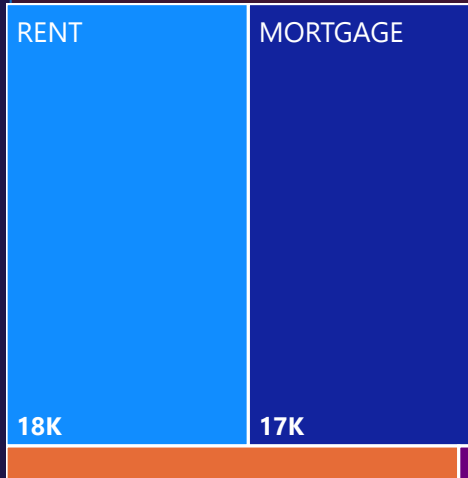
Total funded amount

Total Loan Applications by purpose




Total Loan Applications

Total Loan Applications by home_ownership



BANK LOAN REPORT | OVERVIEW



TOTAL LOAN APPLICATIONS

38.6K

MTD

4.3K

MOM

6.9 %

TOTAL FUNDED LOAN

\$435.8M

MTD

4.3K

MOM

6.9 %

TOTAL LOAN RECEIVED

\$473.1M

MTD

\$58.1M

MOM

15.8 %

AVERAGE INTEREST RATE

12.0 %

MTD

12.4 %

MOM

3.5 %

AVERAGE DTI

13.3 %

MTD

13.7 %

MOM

2.7 %

Summary

Overview

Details

STATE

All



GRADE

All



GOOD VS BAD LOAN

All



id	purpose	home_ownership	grade	issue_date	Total funded amount	int_rate	installment	TOTAL LOAN RECEIVED
54734	Debt consolidation	RENT	B	Monday, August 09, 2021	\$25,000	0.12	829.10	\$29,330
55742	credit card	RENT	B	Saturday, May 08, 2021	\$7,000	0.11	228.22	\$8,210
57245	Debt consolidation	OWN	C	Wednesday, March 10, 2021	\$1,200	0.13	40.50	\$1,450
57416	Debt consolidation	RENT	C	Tuesday, November 09, 2021	\$10,800	0.14	366.86	\$13,200
58915	Debt consolidation	RENT	B	Thursday, April 08, 2021	\$7,500	0.10	162.34	\$5,840
59006	credit card	MORTGAGE	C	Thursday, September 09, 2021	\$3,000	0.14	102.92	\$3,700
61390	credit card	MORTGAGE	A	Wednesday, February 10, 2021	\$4,000	0.08	125.13	\$4,450
61419	Debt consolidation	RENT	D	Wednesday, February 10, 2021	\$5,600	0.15	194.02	\$6,470
62102	Debt consolidation	RENT	B	Saturday, April 10, 2021	\$3,200	0.10	103.08	\$3,410
65426	car	MORTGAGE	B	Monday, August 09, 2021	\$4,000	0.11	131.22	\$2,750
65640	home improvement	MORTGAGE	C	Saturday, May 08, 2021	\$5,000	0.11	87.19	\$3,150
66431	Debt consolidation	RENT	B	Tuesday, February 09, 2021	\$2,525	0.12	84.12	\$3,020
66749	Debt consolidation	MORTGAGE	C	Wednesday, December 08, 2021	\$10,625	0.13	360.43	\$12,970
66943	Debt consolidation	RENT	B	Tuesday, August 10, 2021	\$2,800	0.11	61.57	\$3,140
66964	Debt consolidation	MORTGAGE	D	Tuesday, June 08, 2021	\$7,500	0.13	253.58	\$9,120
67503	Debt consolidation	MORTGAGE	A	Saturday, October 09, 2021	\$10,000	0.09	316.11	\$11,280
68163	small business	MORTGAGE	A	Wednesday, February 10, 2021	\$3,000	0.07	92.82	\$3,340
68381	Debt consolidation	RENT	A	Monday, March 08, 2021	\$6,625	0.09	209.54	\$7,540