

Sarah's presentation

Sarah K. Morris

University of Vermont
Department of Plant Biology
Burlington, VT 05401 USA

skmorris@uvm.edu

February 24, 2021

Overview

First Section

Subsection Example

Second Section

Bullet Points

- ▶ first item
- ▶ second item
- ▶ third item
- ▶ et cetera
- ▶ last item

Sequential Bullet Points

- ▶ Text visible on first slide

Sequential Bullet Points

- ▶ Text visible on first slide
- ▶ Text visible on second slide

Sequential Bullet Points

- ▶ Text visible on first slide
- ▶ Text visible on second slide
- ▶ Text visible on third slide

Me, in my native habitat



Colombia & The Chocó

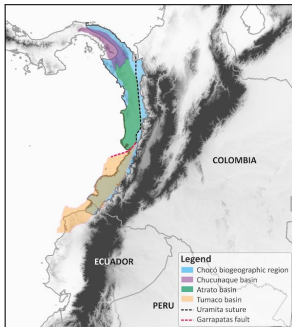


Figure: The Chocó

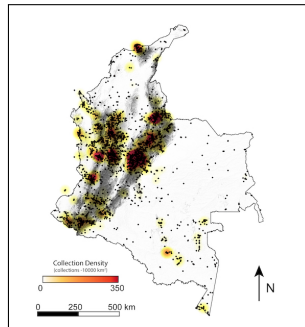


Figure: Colombia plant collections heatmap

Table

Treatments	Response 1	Response 2
Treatment 1	0.0003262	0.562
Treatment 2	0.0015681	0.910
Treatment 3	0.0009271	0.296

Table: Table caption

Paragraphs of Text

Sed iaculis dapibus gravida. Morbi sed tortor erat, nec interdum arcu. Sed id lorem lectus. Quisque viverra augue id sem ornare non aliquam nibh tristique. Aenean in ligula nisl. Nulla sed tellus ipsum. Donec vestibulum ligula non lorem vulputate fermentum accumsan neque mollis.

Sed diam enim, sagittis nec condimentum sit amet, ullamcorper sit amet libero. Aliquam vel dui orci, a porta odio. Nullam id suscipit ipsum. Aenean lobortis commodo sem, ut commodo leo gravida vitae. Pellentesque vehicula ante iaculis arcu pretium rutrum eget sit amet purus. Integer ornare nulla quis neque ultrices lobortis. Vestibulum ultrices tincidunt libero, quis commodo erat ullamcorper id.

Blocks of Highlighted Text

Block 1

Lorem ipsum dolor sit amet, consectetur adipiscing elit. Integer lectus nisl, ultricies in feugiat rutrum, porttitor sit amet augue. Aliquam ut tortor mauris. Sed volutpat ante purus, quis accumsan dolor.

Block 2

Pellentesque sed tellus purus. Class aptent taciti sociosqu ad litora torquent per conubia nostra, per inceptos himenaeos. Vestibulum quis magna at risus dictum tempor eu vitae velit.

Block 3

Suspendisse tincidunt sagittis gravida. Curabitur condimentum, enim sed venenatis rutrum, ipsum neque consectetur orci, sed blandit justo nisi ac lacus.

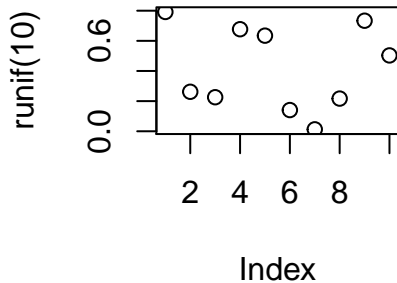
Embedded R Code; fragile frame

```
# show some output...
```

```
runif(4)
```

```
## [1] 0.3379100 0.1355422 0.4284943 0.7645788
```

Embedded R Figure; fragile frame



Multiple Columns

Heading

1. Statement
2. Explanation
3. Example

Lorem ipsum dolor sit amet, consectetur adipiscing elit. Integer lectus nisl, ultricies in feugiat rutrum, porttitor sit amet augue. Aliquam ut tortor mauris. Sed volutpat ante purus, quis accumsan dolor.

Theorem

Theorem (Mass–energy equivalence)

$$E = mc^2$$

Verbatim

Example (Theorem Slide Code)

```
\begin{frame}  
\frametitle{Theorem}  
\begin{theorem}[Mass--energy equivalence]  
$E = mc^2$  
\end{theorem}  
\end{frame}
```


The End