

## Sound to Text Converter using AWS

### A Project Report for Industrial Training and Internship

submitted by

- Shreya Dutta
- Subhajit Ghosh
- Subhankar Kolay
- Purnima Naskar
- Srija Bhattacharya

*In the partial fulfillment of the award of the degree of*

**B. Tech in the Electronics & Communication Engineering Dept.**

**B.P. Poddar Institution of Management & Technology**



at



**Ardent Computech Pvt. Ltd.**

## CERTIFICATE FROM SUPERVISOR

This is to certify that **Shreya Dutta, Subhajit Ghosh, Subhakar Kolay, Purnima Naskar, Srija Bhattacharya** have completed the project titled "**Sound to Text Converter using AWS**" under my supervision during the period from "06.07.2024" to "05.08.24" which is in partial fulfillment of requirements for the award of the **B.Tech** degree and submitted to the Department of "**Electronics & Communication Engineering**" of "**B.P. Poddar Institute of Management & Technology**".

\_\_\_\_\_  
Signature of the Supervisor

Date:

Name of the Project Supervisor:



## BONAFIDE CERTIFICATE

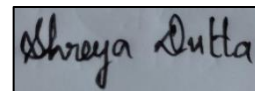
Certified that this project work was carried out under my supervision

“Sound to Text Converter using AWS” is the bonafide work of

**Name of the student**

**Signature**


Shreya Dutta




Subhajit Ghosh




Subhakar Kolay



Purnima Naskar



Srija Bhattacharya



**PROJECT MENTOR**

**SIGNATURE**

**Name: Mr. Shouvik Sarkar**

**EXAMINERS**

**Ardent Original Seal**

## ACKNOWLEDGEMENT

The achievement associated with the successful completion of any task would be completed by mentioning the names of those whose endless cooperation made it possible. Their constant guidance and encouragement made all our efforts successful.

We take this opportunity to express our deep gratitude towards our project mentor, **Mr. Shouvik Sarkar** for giving such valuable suggestions, guidance, and encouragement during the development of this project work.

Last but not least we are grateful to all Ardent Computech Pvt. Ltd. faculty members for their support.

## ABSTRACT OF THE PROJECT

This project focuses on leveraging Amazon Web Services (AWS) to implement sound-to-text conversion, a technology that transforms spoken language into written text. By utilizing AWS's Amazon Transcribe service, the project aims to deliver efficient and accurate transcription solutions for various applications, including customer service, media production, healthcare, and legal services. Amazon Transcribe offers features such as real-time and batch transcription, support for multiple languages, custom vocabulary, and speaker identification. The project also explores the integration of Amazon Transcribe with other AWS services like Amazon S3, Amazon Comprehend to create comprehensive, automated workflows. This implementation aims to enhance accessibility, streamline operations, and provide valuable insights from audio data, demonstrating AWS's capability to drive innovation and efficiency in sound-to-text conversion.

## INTRODUCTION

In today's digital age, the ability to convert sound to text has become an essential technology with applications spanning across various industries. From enhancing accessibility for individuals with disabilities to automating transcription services in the media industry, sound-to-text conversion opens up numerous possibilities for efficiency and innovation. Among the leading providers of this technology is Amazon Web Services (AWS), which offers robust and scalable solutions through its suite of cloud-based services.

Sound-to-text conversion, also known as speech recognition, involves the process of converting spoken language into written text. This technology has seen rapid advancements due to the proliferation of artificial intelligence (AI) and machine learning (ML). The applications of sound-to-text conversion are vast and include: Assisting individuals with hearing impairments by providing real-time captions and transcriptions. Enhancing customer service interactions through automated transcription of voice calls for analysis and training purposes. Streamlining the process of creating subtitles and transcriptions for video and audio content. Automating the transcription of legal proceedings and medical dictations to improve accuracy and efficiency. Enabling voice-controlled devices and applications to understand and process user commands.

Amazon Web Services (AWS) offers a comprehensive set of tools and services for sound-to-text conversion, leveraging its advanced AI and ML capabilities. The primary service provided by AWS for this purpose is Amazon Transcribe. Below is an overview of how AWS facilitates sound-to-text conversion through Amazon Transcribe and other integrated services.

Amazon Transcribe is a fully managed and continuously trained automatic speech recognition (ASR) service that makes it easy to add speech-to-text capabilities to applications. Key features of Amazon Transcribe include: Supports both real-time transcription for live audio streams and batch transcription for pre-recorded audio files. Offers support for multiple languages and dialects, making it suitable for global applications. Allows the creation of custom vocabularies to improve accuracy for industry-specific terminology or unique names. Identifies and distinguishes between different speakers in a conversation, which is useful for transcribing multi-party conversations.

Automatically adds punctuation and formatting to transcriptions, enhancing readability and usability.

Amazon Transcribe seamlessly integrates with other AWS services, enabling the creation of comprehensive solutions that extend beyond simple transcription. Some notable integrations include: For storing and managing audio files before and after transcription. For performing natural language processing (NLP) tasks such as sentiment analysis and entity recognition on transcribed text. For automating workflows and triggering actions based on transcription results. For processing and analyzing streaming audio data in real-time. For monitoring and logging transcription jobs to ensure operational efficiency and troubleshooting.

Implementing a sound-to-text solution with AWS involves a few straightforward steps. Users can upload their audio files to Amazon S3, invoke Amazon Transcribe to process these files, and then store or analyze the transcriptions as needed. AWS provides comprehensive documentation and SDKs for various programming languages, making it accessible for developers to integrate sound-to-text capabilities into their applications.

Here are some practical use cases demonstrating the power of AWS's sound-to-text conversion: Automating the transcription of customer service calls to improve training and quality assurance processes. Generating accurate subtitles and closed captions for video content, thereby enhancing accessibility and viewer experience. Transcribing doctor-patient interactions to create accurate medical records and facilitate better patient care. Automating the transcription of courtroom proceedings and legal depositions to save time and reduce manual effort. Analyzing transcribed interviews and focus group discussions to gain insights and drive business decisions.

## Why Cloud Computing preferred for this project

Cloud computing is preferred for projects due to several key advantages:

- **Scalability:** Cloud services can easily scale up or down based on the project's needs. This flexibility ensures that resources are available when required without the need for significant upfront investment in hardware.
- **Cost Efficiency:** By using cloud services, projects can avoid the high costs associated with purchasing and maintaining physical infrastructure. Cloud providers typically offer a pay-as-you-go model, which means you only pay for what you use.
- **Accessibility:** Cloud computing allows team members to access resources and work from anywhere with an internet connection. This is particularly useful for remote teams or projects that require collaboration across different locations.
- **Performance:** Cloud providers often have state-of-the-art infrastructure, which can lead to improved performance and reliability compared to on-premises solutions. This includes better uptime, faster network speeds, and more robust security measures.
- **Disaster Recovery:** Cloud services typically offer robust disaster recovery options, ensuring that data is backed up and can be restored quickly in the event of a failure.
- **Maintenance and Updates:** Cloud providers handle the maintenance and updates of the infrastructure, freeing up your team to focus on the project itself rather than on managing servers and software updates.
- **Security:** Reputable cloud providers invest heavily in security, offering advanced measures to protect data and applications. This includes encryption, access controls,



and compliance with various industry standards. Global Reach: Major cloud providers have data centers around the

world, enabling projects to deploy applications and services closer to end-users, reducing latency and improving user experience.

- **Innovation and Agility:** Cloud platforms provide access to a wide array of advanced technologies, such as artificial intelligence (AI), machine learning (ML), big data analytics, and Internet of Things (IoT) services. This allows projects to innovate rapidly and integrate cutting-edge features without needing specialized infrastructure.
- **Environmental Impact:** Cloud computing can be more environmentally friendly, as cloud providers often optimize their data centers for energy efficiency and may use renewable energy sources. This can help projects reduce their carbon footprint.
- **Integration Capabilities:** Cloud platforms offer extensive integration options with other services and applications, making it easier to create a cohesive ecosystem. This is particularly useful for projects that need to connect with third-party tools or APIs.
- **Development and Testing:** Cloud environments are ideal for development and testing, offering on-demand resources that can be quickly spun up and down. This speeds up the development cycle and allows for more efficient testing and iteration.
- **Backup and Storage:** Cloud storage solutions offer reliable and scalable options for storing data. They often come with built-in redundancy and automated backup features, ensuring data is safe and easily recoverable.
- **Compliance and Governance:** Cloud providers offer tools and services to help projects meet regulatory requirements and governance standards. This includes data residency, encryption, and audit capabilities that can simplify compliance processes.

- **Collaboration Tools:** Many cloud platforms come with integrated collaboration tools that enhance teamwork, such as shared documents, real-time communication, and project management software. This fosters better coordination and productivity among team members.
- **API Management:** Cloud platforms often provide robust API management solutions, making it easier to develop, deploy, and manage APIs. This is crucial for projects that rely on microservices architectures or need to expose APIs to external developers.
- **Monitoring and Analytics:** Cloud services typically include comprehensive monitoring and analytics tools that provide insights into application performance, usage patterns, and potential issues. This helps teams proactively address problems and optimize performance.
- **Resource Management:** Cloud platforms offer sophisticated resource management features, such as auto-scaling, load balancing, and orchestration. These capabilities ensure that applications run smoothly and efficiently under varying loads.
- **Hybrid and Multi-Cloud Strategies:** Cloud providers support hybrid and multi-cloud strategies, allowing projects to use a mix of on-premises and cloud resources or leverage multiple cloud vendors. This flexibility helps optimize costs, improve resilience, and avoid vendor lock-in.
- **Continuous Integration and Continuous Deployment (CI/CD):** Cloud platforms facilitate CI/CD pipelines, enabling faster and more reliable code deployment. This streamlines the process of delivering new features and updates to users.

## Overview of AWS Microservices Used

1. Amazon S3 (Simple Storage Service)
2. Amazon CloudFront
3. Amazon Transcribe
4. Amazon EC2 (Elastic Compute Cloud)

## Brief Discussion on AWS Microservices for Sound-to-Text Conversion

1. **Amazon S3 (Simple Storage Service):** Amazon S3 (Simple Storage Service) is a scalable object storage service offered by AWS (Amazon Web Services) that can be integrated into microservices architectures. Here are the key details:
  - a. **Object Storage:** S3 stores data as objects within buckets. Each object consists of a file and its metadata. This structure is ideal for storing large amounts of unstructured data such as images, videos, backups, and logs.
  - b. **Scalability:** S3 automatically scales to accommodate growing storage needs. It can handle virtually unlimited amounts of data, making it suitable for microservices that require robust storage solutions.
  - c. **Durability and Availability:** S3 is designed for 99.999999999% (11 nines) durability and offers high availability. It achieves this through data replication across multiple geographically dispersed locations.
  - d. **Security:** S3 provides strong security features, including encryption (both in-transit and at-rest), fine-grained access controls using AWS Identity and Access Management (IAM), and bucket policies to control who can access data.
  - e. **Cost-Effective:** S3 offers a pay-as-you-go pricing model, meaning you only pay for the storage you use. There are different storage classes (Standard, Intelligent-Tiering, Infrequent Access, Glacier, etc.) that allow cost optimization based on access patterns.
  - f. **Integration with AWS Services:** S3 integrates seamlessly with other AWS services, such as Lambda (for serverless computing), EC2 (for compute

resources), RDS (for relational databases), and more. This integration is particularly useful for microservices architectures.

- g. **Event Notifications:** S3 can trigger notifications (such as sending a message to an SNS topic, SQS queue, or invoking a Lambda function) when specific events occur (e.g., an object is created or deleted). This capability is useful for building reactive microservices.
- h. **Lifecycle Policies:** S3 allows you to define lifecycle policies to automatically transition objects between different storage classes or delete them after a specified period. This helps in managing the data lifecycle and reducing storage costs.
- i. **Data Transfer and Access Management:** S3 supports multipart uploads, which allow you to upload large objects in parts, improving upload efficiency. It also provides mechanisms for cross-origin resource sharing (CORS) and predesigned URLs for temporary access to objects.
- j. **Global Reach:** S3 is available in multiple AWS regions worldwide, enabling you to store data close to your users for reduced latency and compliance with data residency requirements.

By integrating S3 as a microservice, you can leverage its powerful storage capabilities, enhance the scalability and reliability of your applications, and reduce the operational burden of managing storage infrastructure.

2. **Amazon CloudFront:** Amazon CloudFront is a fast content delivery network (CDN) service provided by AWS. It securely delivers data, videos, applications, and APIs to customers globally with low latency and high transfer speeds. Here are the key details:
  - a. **Global Network of Edge Locations:** CloudFront leverages a vast network of edge locations around the world to cache content closer to end-users. This reduces latency and improves the performance of content delivery.
  - b. **Caching:** CloudFront caches copies of your content at edge locations. When a user requests content, it's served from the nearest edge location, reducing the load on your origin servers and speeding up delivery.
  - c. **Dynamic and Static Content Delivery:** CloudFront can deliver both static content (like HTML, CSS, JavaScript, and images) and dynamic content (such as API responses and real-time data). It optimizes content delivery by routing requests and managing traffic intelligently.
  - d. **Security:**
    - **HTTPS:** Supports secure delivery via HTTPS, ensuring data encryption in transit.
    - **DDoS Protection:** Integrated with AWS Shield to provide protection against DDoS attacks.
    - **Access Control:** Supports fine-grained access control using AWS Identity and Access Management (IAM), signed URLs, and signed cookies to restrict access to content.
  - e. **Customizable:** CloudFront allows you to customize content delivery by configuring cache behaviors, setting TTL (Time-to-Live) values for objects, and specifying how requests are handled.

- f. **Lambda@Edge:** Allows you to run serverless functions at AWS edge locations. This enables you to execute custom logic closer to users, such as modifying HTTP headers, generating responses, and managing authentication.
- g. **Origin Support:** Can pull content from various origins, including AWS services like S3, EC2, Elastic Load Balancing, as well as custom HTTP servers.
- h. **Real-time Metrics and Logging:** Provides detailed logging and real-time metrics through AWS CloudWatch, enabling you to monitor and analyze performance, usage, and access patterns.
- i. **Cost-Effective:** Pay-as-you-go pricing model with no upfront fees. You only pay for the data transfer and requests processed by the CDN.
- j. **Seamless Integration:** Works seamlessly with other AWS services, such as S3 for storage, EC2 for compute, and API Gateway for APIs, enhancing the functionality and performance of your applications.

By incorporating CloudFront into your microservices architecture, you can significantly improve the performance, security, and reliability of content delivery, providing a better experience for your users.

3. **Amazon Transcribe:** Amazon Transcribe is a fully managed automatic speech recognition (ASR) service provided by AWS. It converts audio speech to text, making it useful for a variety of applications that require speech-to-text capabilities. Here are the key details:

**a. Real-time and Batch Transcription:**

- i. **Real-time Transcription:** Transcribe audio streams on-the-fly, useful for applications like live captioning and interactive voice response (IVR) systems.
- ii. **Batch Transcription:** Convert pre-recorded audio files to text, suitable for transcribing meetings, customer service calls, podcasts, and more.

b. **Language Support:** Supports multiple languages and dialects, making it versatile for global applications. The service continually adds support for new languages and improvements to existing ones.

c. **Custom Vocabularies:** Allows you to add custom vocabularies, ensuring that specific terms, names, or jargon relevant to your industry or application are recognized accurately.

d. **Speaker Identification:** Can identify and differentiate between multiple speakers in an audio file, attributing parts of the transcript to the correct speaker. This is particularly useful for transcribing meetings and interviews.

e. **Channel Identification:** Can transcribe multi-channel audio, recognizing and separating speech from different channels, such as different sides of a phone conversation.

f. **Timestamp Generation:** Provides timestamps for each word in the transcription, enabling easy location of where specific words were spoken in the audio file.



- g. **Automatic Punctuation and Formatting:** Automatically adds punctuation and formatting to make the text easier to read and more useful for downstream applications.
- h. **Security and Compliance:**
  - i. **Data Encryption:** Supports encryption for both data at rest and in transit.
  - ii. **Compliance:** Meets various regulatory and compliance standards, including HIPAA, making it suitable for sensitive applications such as healthcare.
- i. **Custom Language Models:** Enables you to train custom language models for your specific use case, improving the accuracy of transcriptions in specialized fields or for unique accents and dialects.
- j. **Integration with AWS Services:** Seamlessly integrates with other AWS services such as S3 for storage, Lambda for serverless processing, and comprehend for text analysis, enhancing the capabilities of your applications.

By leveraging Amazon Transcribe as a microservice, you can add powerful speech-to-text capabilities to your applications, improving efficiency, accessibility, and user experience across a wide range of use cases.

4. **Amazon EC2 (Elastic Compute Cloud):** Amazon EC2 (Elastic Compute Cloud) is a web service provided by AWS that offers scalable computing capacity in the cloud. It enables developers to launch virtual servers, known as instances, on which they can run applications. Here are the key details of using EC2 instances as a microservice:

**a. Scalability and Flexibility:**

- **Instance Types:** Offers a wide variety of instance types optimized for different use cases, such as compute-intensive, memory-intensive, storage-optimized, and general-purpose.
- **Auto Scaling:** Automatically adjusts the number of instances based on demand, ensuring that applications have the right amount of resources at all times.

**b. Customizable Environments:**

- **Operating Systems:** Supports multiple operating systems, including various distributions of Linux, Windows Server, and custom AMIs (Amazon Machine Images).
- **Configuration:** Allows customization of CPU, memory, storage, and networking settings to suit specific requirements.

**c. Elasticity:**

- **Elastic IP Addresses:** Static IP addresses that can be reassigned in case of instance failure, ensuring high availability.
- **Elastic Block Store (EBS):** Provides persistent block storage volumes that can be attached to EC2 instances. EBS volumes are replicated within an Availability Zone to protect against failure.

**d. Security:**

- **IAM Roles:** Use IAM roles to control access to EC2 instances and other AWS services securely.

- **Security Groups:** Act as virtual firewalls, controlling inbound and outbound traffic to instances.
- **VPC:** Launch instances within a Virtual Private Cloud (VPC) for enhanced network isolation and security.

**e. Monitoring and Management:**

- **CloudWatch:** Monitors performance metrics, such as CPU utilization, disk I/O, and network traffic. It can also trigger alarms and automate actions based on specified thresholds.
- **EC2 Systems Manager:** Provides a unified interface for managing and configuring instances, including patch management and software inventory.

**f. Cost Management:**

- **On-Demand Instances:** Pay for compute capacity by the hour or second with no long-term commitments.
- **Reserved Instances:** Purchase instances at a significant discount in exchange for committing to use them for a one- or three-year term.
- **Spot Instances:** Bid on unused EC2 capacity at potentially lower costs, ideal for fault-tolerant and flexible applications.

**g. Storage Options:**

- **Instance Store Volumes:** Temporary block-level storage that is physically attached to the host machine.
- **Elastic File System (EFS):** Fully managed file storage that can be mounted on multiple instances simultaneously.
- **Amazon S3:** Object storage for storing and retrieving any amount of data at any time.

By utilizing EC2 instances as a microservice, you can achieve high levels of flexibility, scalability, and control over your computing resources, enabling you to build robust and responsive applications.

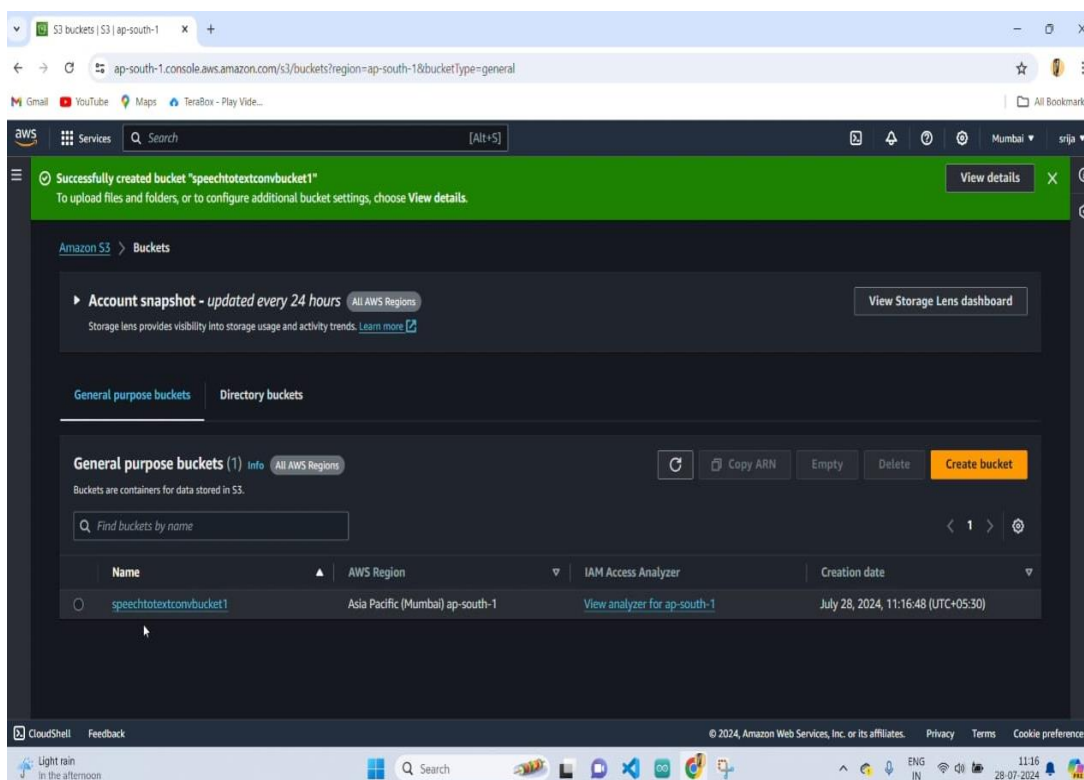
## Project steps with picture

To convert sound to text using an S3 bucket, Amazon CloudFront, Amazon Transcribe, and an EC2 instance microservice in AWS, follow these steps:

### Step 1: Set Up an S3 Bucket

#### 1. Create an S3 Bucket:

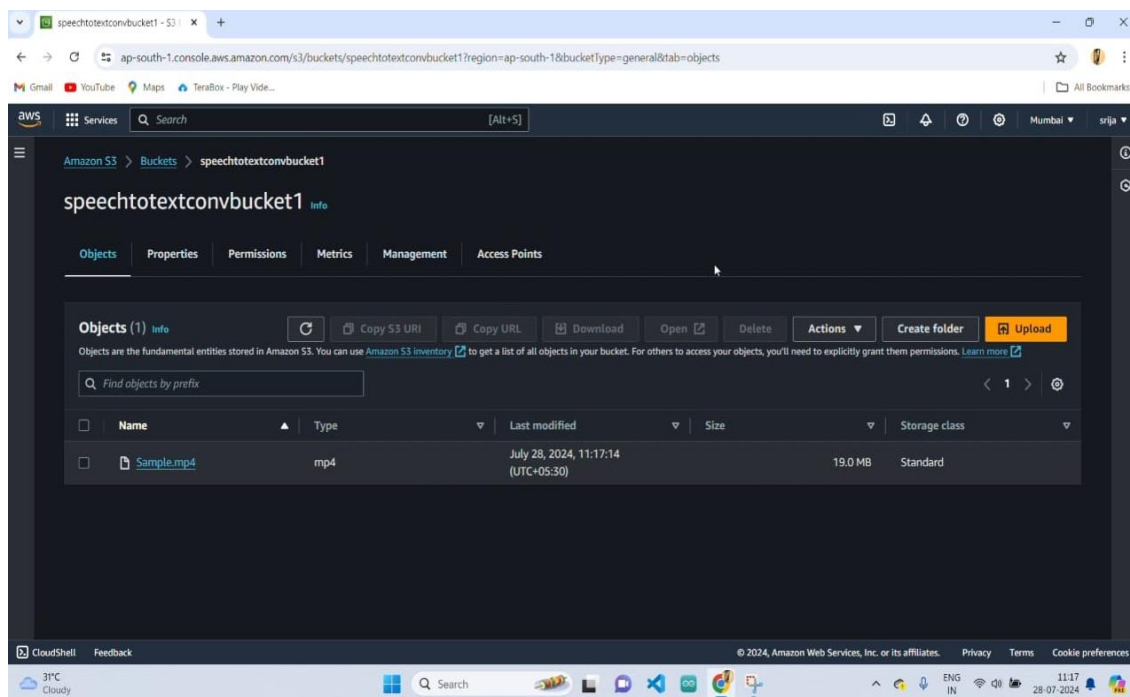
- Go to the S3 service in the AWS Management Console.
- Click on "Create bucket."
- Enter a unique bucket name and select the region.
- Configure bucket settings as needed and create the bucket.



#### 2. Upload Audio Files:

- Click on your newly created bucket.
- Click on "Upload" and select the audio files you want to convert to text.

- Make sure to set the correct permissions for the files if they need to be accessed publicly or by other AWS services.

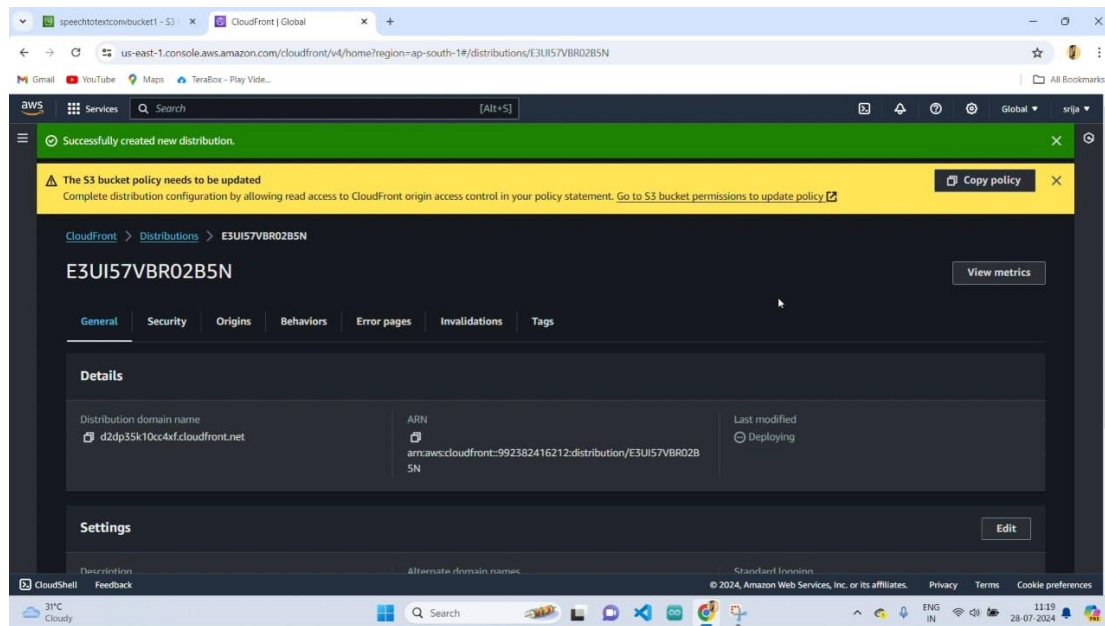


## **Step 2: Set Up Amazon CloudFront (Optionally):**

This step is optional but recommended if you need to distribute your audio files globally with low latency.

### **1. Create a CloudFront Distribution:**

- Go to the CloudFront service in the AWS Management Console.
- Click on "Create Distribution" and choose "Get Started" with a Web distribution.
- Under "Origin Settings," set the Origin Domain Name to your S3 bucket's endpoint.
- Configure other settings as needed and create the distribution.
- Note the CloudFront distribution domain name, which you'll use to access your audio files.

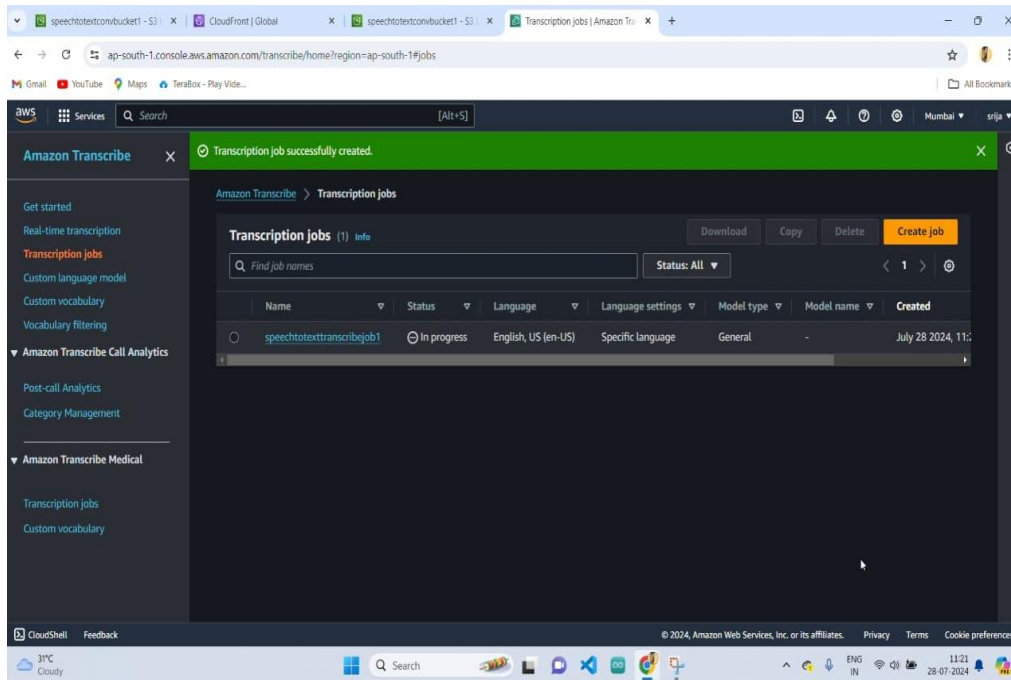


### Step 3: Set Up Amazon Transcribe:

#### 1. Create a Transcription Job:

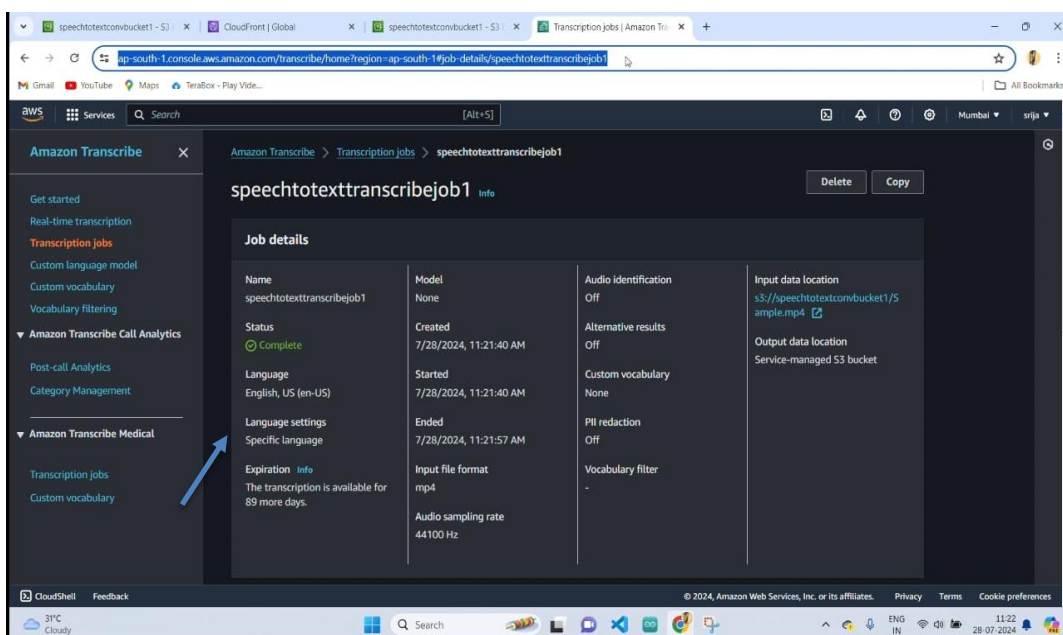
- Go to the Amazon Transcribe service in the AWS Management Console.
- Click on "Create job."
- Enter a name for your transcription job.
- In the "Input file location" section, enter the S3 URI of the audio file you uploaded (e.g., `s3://your-bucket-name/audio-file.mp3`).





## 2. Configure Job Settings:

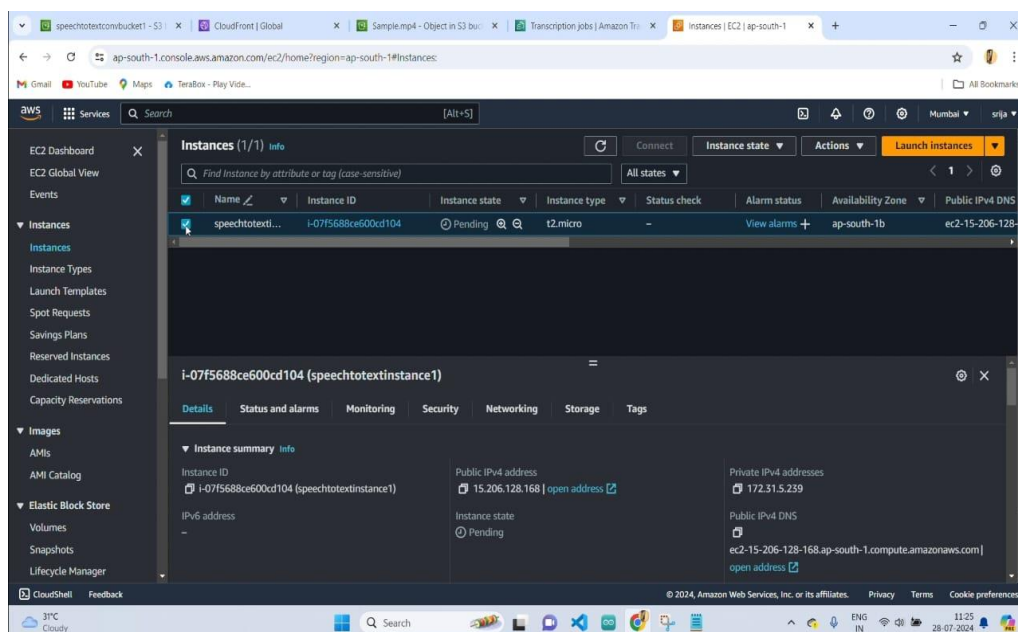
- Select the language of the audio file.
- Configure other settings such as output bucket (optional), format, and additional options as needed.
- Click "Create" to start the transcription job.



## Step 4: Set Up an EC2 Instance for Microservices:

### 1. Launch an EC2 Instance:

- Go to the EC2 service in the AWS Management Console.
- Click "Launch Instance."
- Choose an Amazon Machine Image (AMI), such as Amazon Linux 2.
- Select an instance type (e.g., t2.micro).
- Configure instance details, add storage, and configure security groups to allow SSH access.

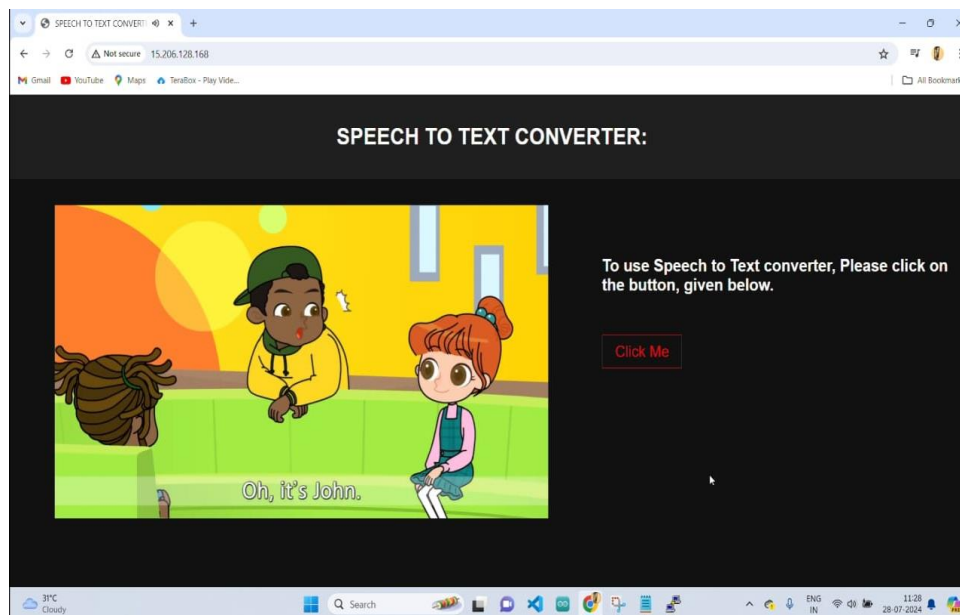


### 2. Install Required Software on EC2:

- Connect to your EC2 instance via SSH.
- Install necessary software such as Web Development, AWS CLI, and other dependencies needed for your microservice.







## Project outcomes

The project outcomes for converting sound to text using an S3 bucket, CloudFront, Amazon Transcribe, and EC2 microservices in AWS can be summarized as follows:

### 1. Automated Audio Transcription

- **Automation of Transcription Process:** The system automatically detects new audio files uploaded to an S3 bucket and triggers transcription jobs without manual intervention.
- **Timely Transcription:** Audio files are transcribed promptly, ensuring quick turnaround times for text conversion.

### 2. Efficient Storage and Retrieval

- **Centralized Audio Storage:** Audio files are stored centrally in an S3 bucket, making them easily accessible for processing and retrieval.

- **Managed Transcription Outputs:** Transcription results are stored in a structured manner, either in another S3 bucket, a database, or any other preferred storage system, facilitating easy access and further processing.

### 3. Enhanced Accessibility and Distribution

- **Global Distribution (with CloudFront):** If CloudFront is utilized, audio files can be distributed globally with low latency, enhancing access speed for users or services that require these files.
- **Scalability:** The system is scalable, allowing for handling of large volumes of audio files and transcriptions by leveraging AWS's infrastructure.

### 4. Robust Microservice Architecture

- **Microservice Implementation:** The EC2 instance runs a microservice that manages the end-to-end process, ensuring modularity and ease of maintenance.
- **Integration with AWS Services:** The microservice integrates seamlessly with AWS services such as S3, Amazon Transcribe, and potentially SNS/Lambda for notifications.

### 5. Real-time Monitoring and Notifications

- **Event-Driven Notifications:** Using S3 event notifications, the system can trigger actions in real time, ensuring that transcription jobs start as soon as new audio files are uploaded.
- **Status Monitoring:** The microservice continuously monitors the status of transcription jobs, allowing for efficient tracking and handling of any issues that may arise.

### 6. Cost Efficiency

- **Pay-as-You-Go Model:** Leveraging AWS's pay-as-you-go pricing model ensures cost efficiency, as you only pay for the storage and transcription services used.

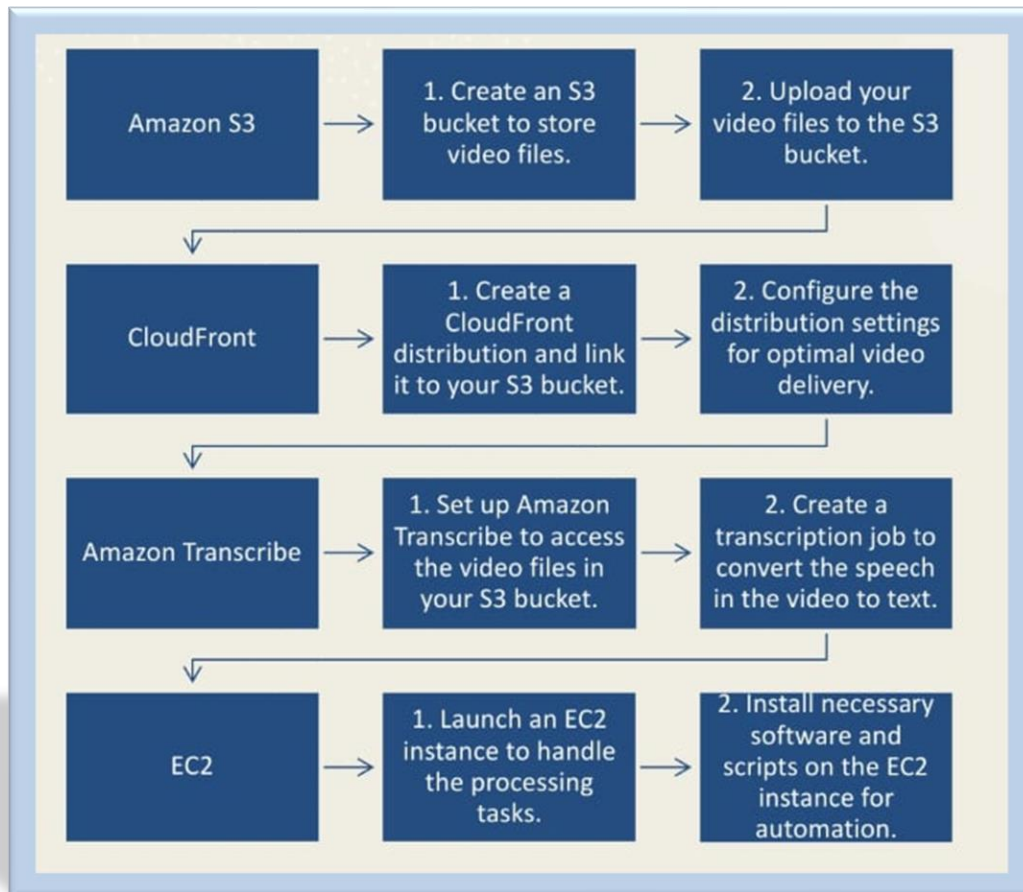
- **Resource Optimization:** The use of an EC2 instance, particularly a t2.micro instance, keeps the operational costs low while maintaining sufficient performance for the microservice.

## 7. Improved Data Utilization

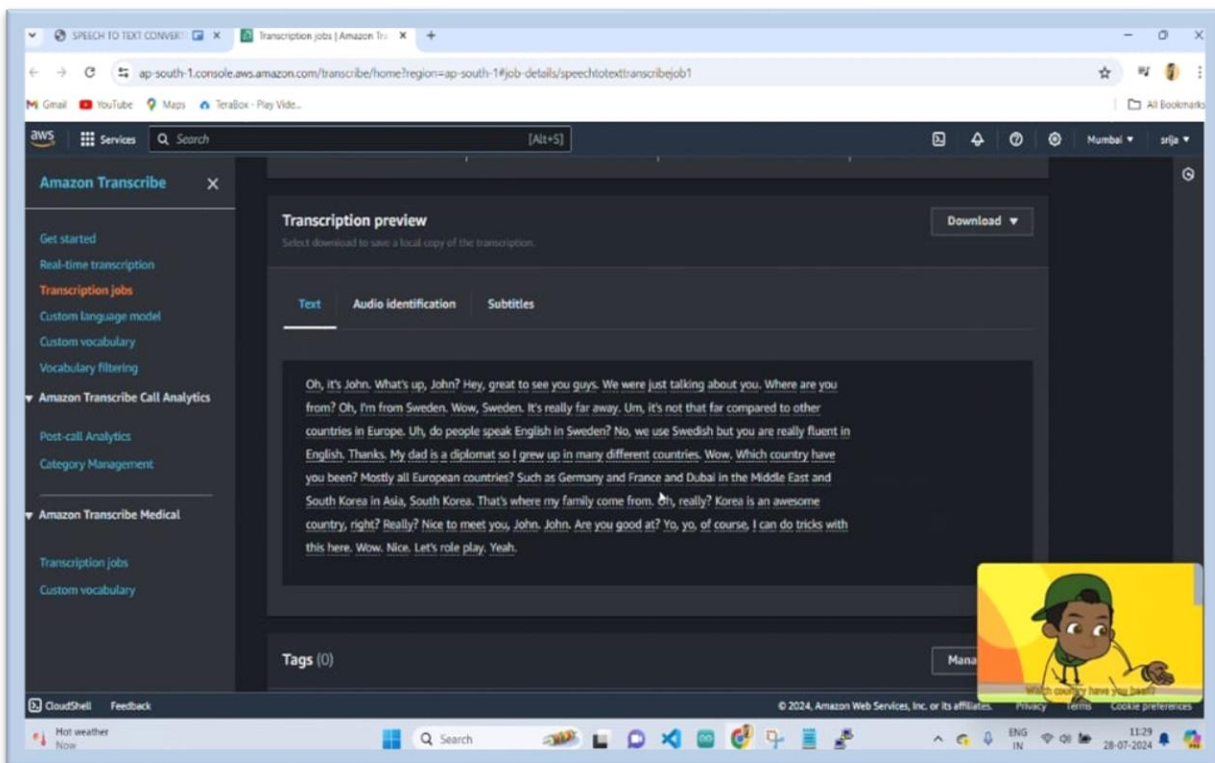
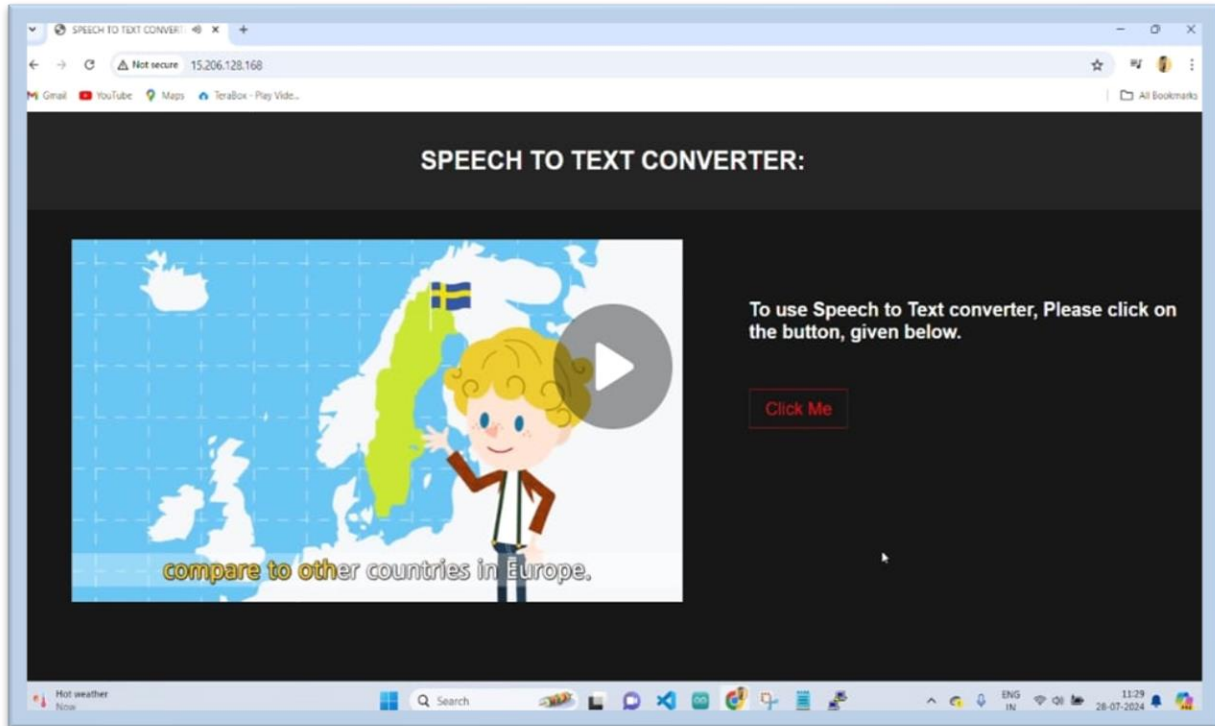
- **Text Data for Analysis:** Transcribed text can be further analyzed, searched, and processed, unlocking valuable insights and enabling advanced data analytics.
- **Enhanced Accessibility:** Text versions of audio content can be made accessible for people with hearing impairments or used for creating subtitles, enhancing content accessibility.

These outcomes collectively result in a streamlined, efficient, and scalable system for converting audio to text, leveraging AWS's robust cloud infrastructure and services.

## Data Flow Diagram



## Result





## Conclusion

This project exemplifies the effective utilization of AWS services to create a sophisticated and automated solution for converting audio files to text, demonstrating significant advancements in efficiency, scalability, and cost-effectiveness. By integrating Amazon S3 for centralized storage, CloudFront for global distribution, Amazon Transcribe for accurate transcription, and an EC2 microservice for managing workflows, the project ensures a seamless end-to-end process that eliminates manual intervention and reduces processing times. The system's ability to respond in real-time to new audio uploads and initiate transcription jobs promptly, combined with continuous monitoring and handling of transcription results, highlights its responsiveness and reliability. Moreover, the scalability of S3, coupled with CloudFront's low-latency distribution, ensures that the solution can handle increasing volumes and provide quick access to users globally. The microservice architecture hosted on EC2 not only simplifies maintenance and updates but also optimizes resource use, contributing to cost efficiency. This project significantly enhances the accessibility and usability of audio content by transforming it into searchable and analyzable text, thereby expanding its utility across various applications and industries. Overall, the project stands as a robust, automated, and scalable solution that leverages AWS's powerful cloud infrastructure to deliver a highly efficient audio-to-text conversion system, offering substantial value in terms of operational efficiency and content accessibility.

## Reference

1. [https://www.googleadservices.com/pagead/aclk?sa=L&ai=DChcSEwj4mMXNxcqHAXUjpGYCHcsILGwYABAAGgJzbQ&co=1&ase=2&gclid=CjwKCAjw2Je1BhAgEiwAp3KY76fUajeKVjYNYsyDA3Kg0v0ugIJ8sZ7E3LusceXmMkvsN28VtLtNB0CF7wQAvD\\_BwE&ohost=www.google.com&cid=CAESVuD2Of8OiRZARnH7Q5lFlhMla\\_uKdci8X6kAZJDrhxFpZk\\_2aRkYbzieb1aFTcwsP65ZmlEnOjH1vQJv9AwSTQCDXyeeWhLZavrUnpn4dQyTgrxR63B8&sig=AOD64\\_0wNN2BtXXUmLdd0yVRdruHnxwk7Q&q&nis=4&adurl&ved=2ahUKEwiEnL\\_NxcqHAXXRwTgGHY0xEi8Q0Qx6BAGIEAE](https://www.googleadservices.com/pagead/aclk?sa=L&ai=DChcSEwj4mMXNxcqHAXUjpGYCHcsILGwYABAAGgJzbQ&co=1&ase=2&gclid=CjwKCAjw2Je1BhAgEiwAp3KY76fUajeKVjYNYsyDA3Kg0v0ugIJ8sZ7E3LusceXmMkvsN28VtLtNB0CF7wQAvD_BwE&ohost=www.google.com&cid=CAESVuD2Of8OiRZARnH7Q5lFlhMla_uKdci8X6kAZJDrhxFpZk_2aRkYbzieb1aFTcwsP65ZmlEnOjH1vQJv9AwSTQCDXyeeWhLZavrUnpn4dQyTgrxR63B8&sig=AOD64_0wNN2BtXXUmLdd0yVRdruHnxwk7Q&q&nis=4&adurl&ved=2ahUKEwiEnL_NxcqHAXXRwTgGHY0xEi8Q0Qx6BAGIEAE)
2. <https://www.google.com/url?sa=i&url=https%3A%2F%2Fwww.linkedin.com%2Fpulse%2Fimplementation-speech-text-conversion-using-aws-s3-katuri-bhuvanesh&psig=AOvVaw3YSzacgIjdnEeQjIFK8Aa3&ust=1722281686465000&source=images&cd=vfe&opi=89978449&ved=0CBQQjhqxqFwoTCICRmbi9yocDFQAAAAAdAAAAABAE>
3. <https://medium.com/@jannden/create-an-amazon-transcribe-web-app-with-javascript-a56c14b87db2>
4. <https://www.classcentral.com/course/pluralsight-aws-transcribe-speech-text-51296>