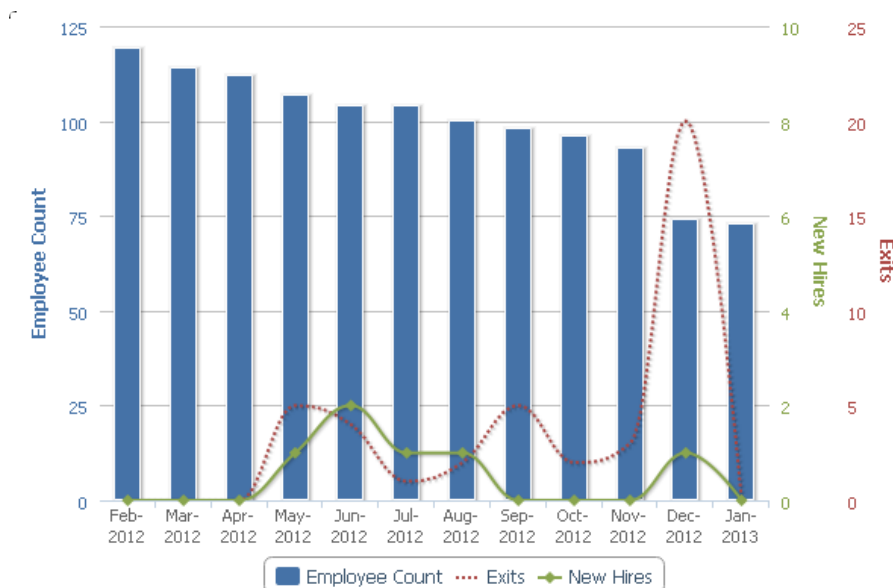


Employee Headcount Trends - Past 12 Months



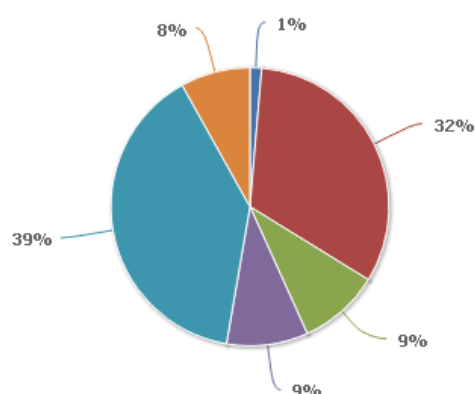
Current Month Employee Count			
Starting Count	New Hires	Separations	Current Count
73	4	2	75

Current Quarter Employee Count			
Starting Count	New Hires	Separations	Current Count
74	4	3	75

Current Year Employee Count			
Starting Count	New Hires	Separations	Current Count
74	4	3	75

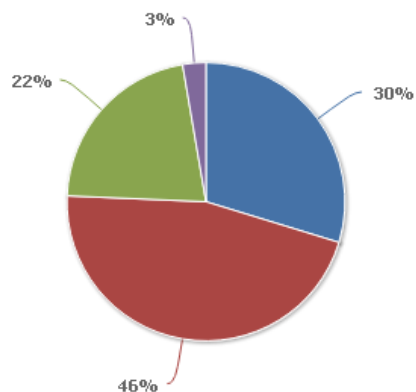
Please note that Separation data may not be accurate as the demo instance does not have all the separation transactions.

Department Distribution



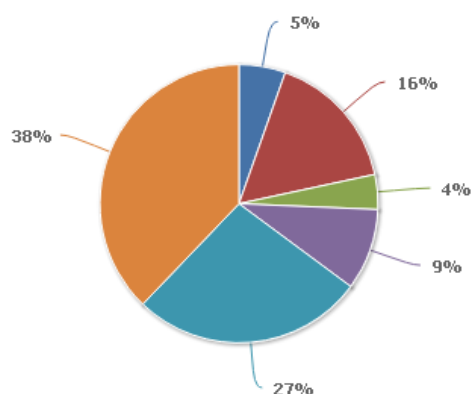
	Department/Function	Employee Count	Percentage
	Corporate Office	1	1%
	Enterprise Business	24	32%
	Employee Services	7	9%
	Finance Department	7	9%
	Government Business	29	39%
	HR & Admin	6	8%
	Total	74	100%

Grade Distribution



	Grade	Employee Count	Percentage
	P	22	29%
	Q	34	45%
	R	16	21%
	S	2	3%
	Total	74	100%

Location Distribution



	Department/Function	Employee Count	Percentage
	Ground Floor, Umiya Suntech, - Bangalore	4	5%
	436, TN Industries Building - Chennai	12	16%
	Kolkata House - Kolkata	3	4%
	Everest House, 3rd Floor, 3A, - Kolkata	7	9%
	1st Floor, B Block, - Navi Mumbai	20	27%
	834, 1st Cross - New Delhi	28	37%
	Total	74	100%