



Datasets used:

- Ball by ball
- Player & Country
- Player & Bowling type

Filtering IPL data: 2017 - 2022

England XI - Lineup

WI VS ENG (Jan 2022)					
Players	1st T20I	2nd T20I	3rd T20I	4th T20I	5th T20I
Jason Roy	1	1	1	1	1
Tom Banton	1	1	1	1	1
J Vince	1	1	1	1	1
Moeen Ali	1	1	1	1	1
Liam Livingstone	0	0	1	1	1
Morgan	1	1	0	0	0
Billings (wk)	1	1	0	1	1
Chris Jordan	1	1	0	1	1
Adil Rashid	1	1	1	1	1
R Topley	0	1	1	1	1
Saqib Mahmood	1	1	0	0	1
Philip Salt	0	0	1	1	1
Tymal Mills	1	0	0	1	0
Harry Brook	0	0	1	0	0
George Garton	0	0	1	0	0
Liam Dawson	1	1	0	0	0

courtesy: <https://www.cricbuzz.com/cricket-series/3482/england-tour-of-west-indies-2022/matches>

England playing xi:

1. Jason Roy
2. Jos Buttler (wk)
3. Moeen Ali
4. Jonny Bairstow
5. Liam Livingstone
6. Eoin Morgan (c)
7. Ben Stokes
8. Chris Jordan
9. Tymal Mills

10. Adil Rashid

11. R Topley

Others:

- Tom Banton, Billings, Saqib Mahmood

Points to note:

- **4 right handers in Top 7**
 - Need a leg-spinner (to counter attack)
- **Aggressive English players**
 - Need an aggressive Indian line up (less anchors, more attackers)
- **Mo Ali, Rashid - two spinners & Livingstone**
 - Need middle order players who are good against spin

India's XI - Exploration:

Top Order - Mid Order - Lower Mid - Tail

1. Top Order:

Is there a better anchor than Virat?

Most balls played:

Players who played most no of balls in IPL 2017 - 2022

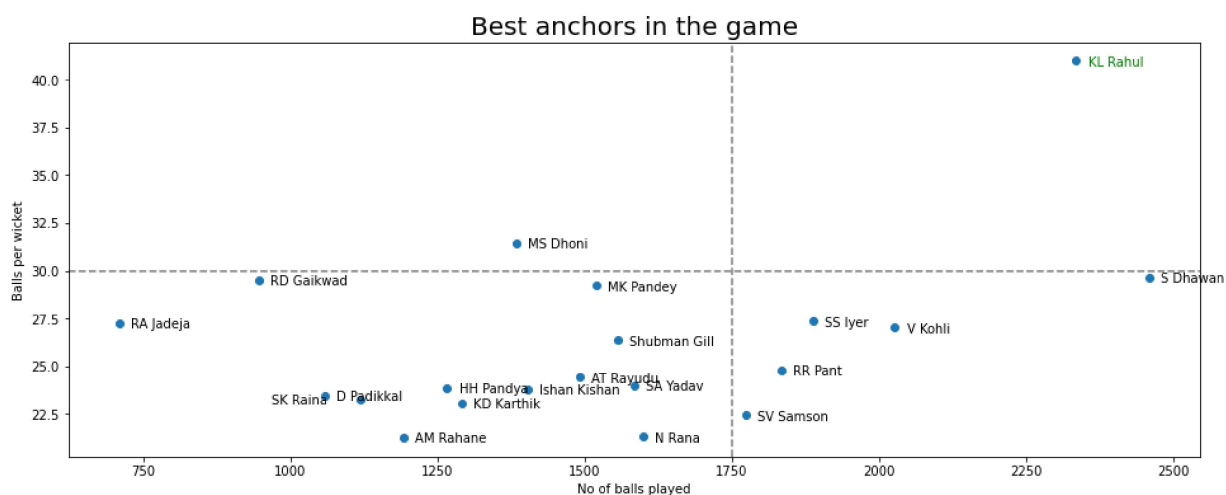


Best wicket preventors:

Players with most balls per wicket in IPL 2017 - 2022



Summary of Anchors:




Fours per Six

Fours per Six ratio

	playerName	fours	sixes	fps	spf	country
0	S Dhawan	353	75	4.70667	0.212465	India
1	SA Yadav	238	66	3.60606	0.277311	India
2	PP Shaw	192	55	3.49091	0.286458	India
3	V Kohli	219	70	3.12857	0.319635	India
4	MK Pandey	149	53	2.81132	0.355705	India
5	RA Tripathi	176	68	2.58824	0.386364	India
6	RG Sharma	196	77	2.54545	0.392857	India
7	MA Agarwal	147	58	2.53448	0.394558	India
8	SS Iyer	194	77	2.51948	0.396907	India
9	KD Karthik	170	74	2.2973	0.435294	India
10	RR Pant	242	123	1.96748	0.508264	India
11	KL Rahul	266	140	1.9	0.526316	India
12	Ishan Kishan	161	85	1.89412	0.52795	India
13	RV Uthappa	140	78	1.79487	0.557143	India
14	N Rana	183	103	1.7767	0.562842	India

High dot ball percentage - Boundary Riders?

Players with high dot ball % since IPL 2017



Powerplay Stats

Players with high S/R in Powerplay since IPL 2017



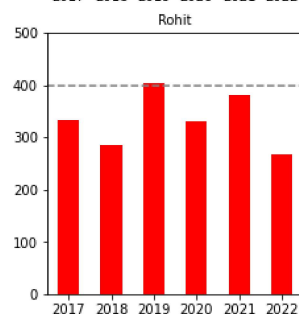
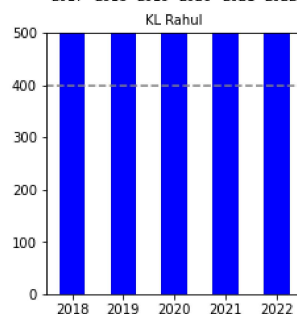
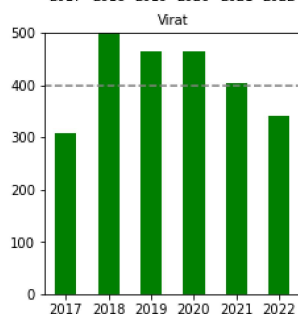
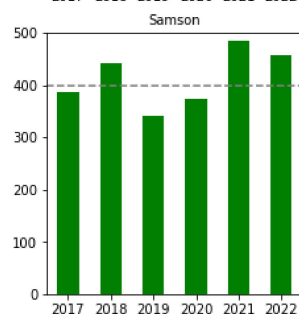
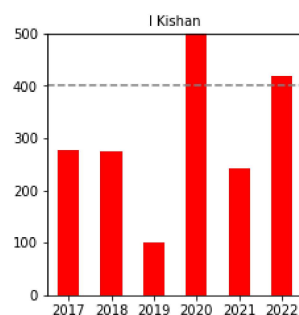
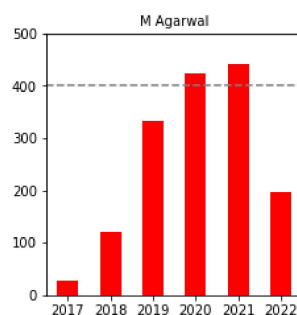
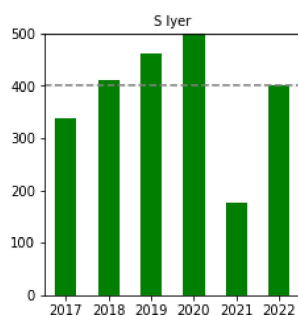
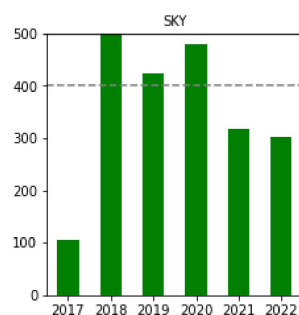
Struggle of our anchors in the Middle overs:

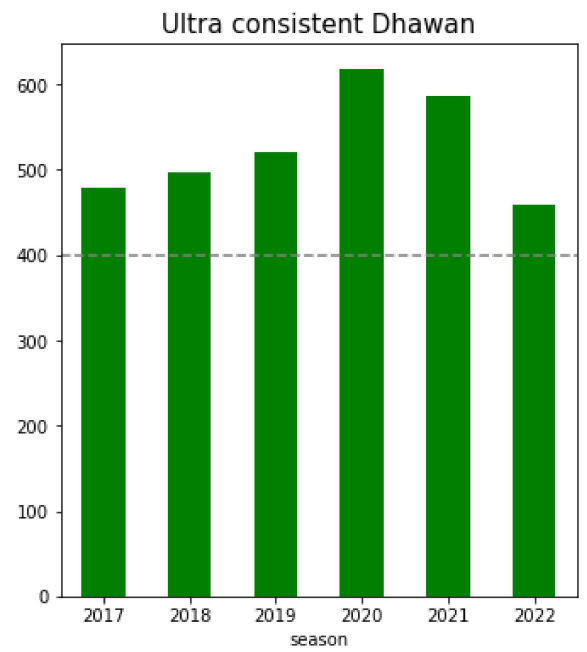
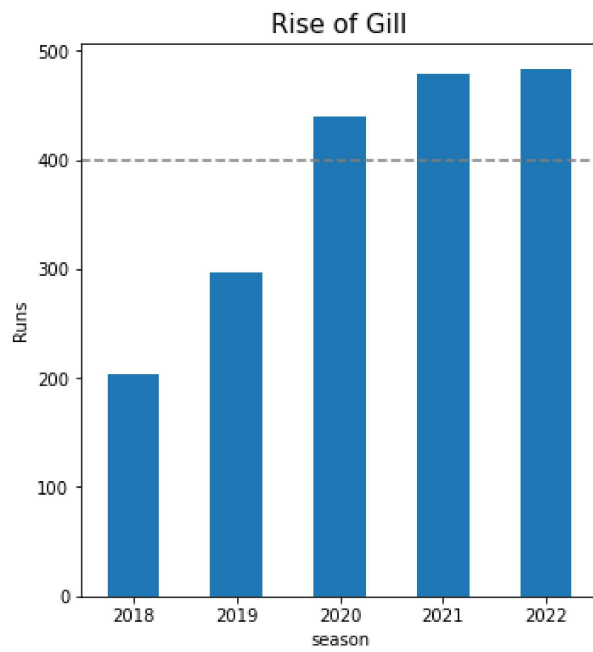
Strike Rates against Spin in Middle Overs

	striker	runs	balls	strike_rate
0	KL Rahul	431	370	116.486
1	RG Sharma	279	240	116.25
2	S Dhawan	594	456	130.263
3	V Kohli	505	459	110.022

Solution?

	striker	runs	balls	strike_rate
0	SV Samson	620	393	157.761
1	MA Agarwal	307	204	150.49
2	N Rana	546	388	140.722
3	Shubman Gill	427	304	140.461
4	D Padikkal	280	202	138.614
5	RR Pant	616	452	136.283
6	Ishan Kishan	405	305	132.787
7	RV Uthappa	304	229	132.751
8	S Dhawan	594	456	130.263
9	RD Gaikwad	223	173	128.902



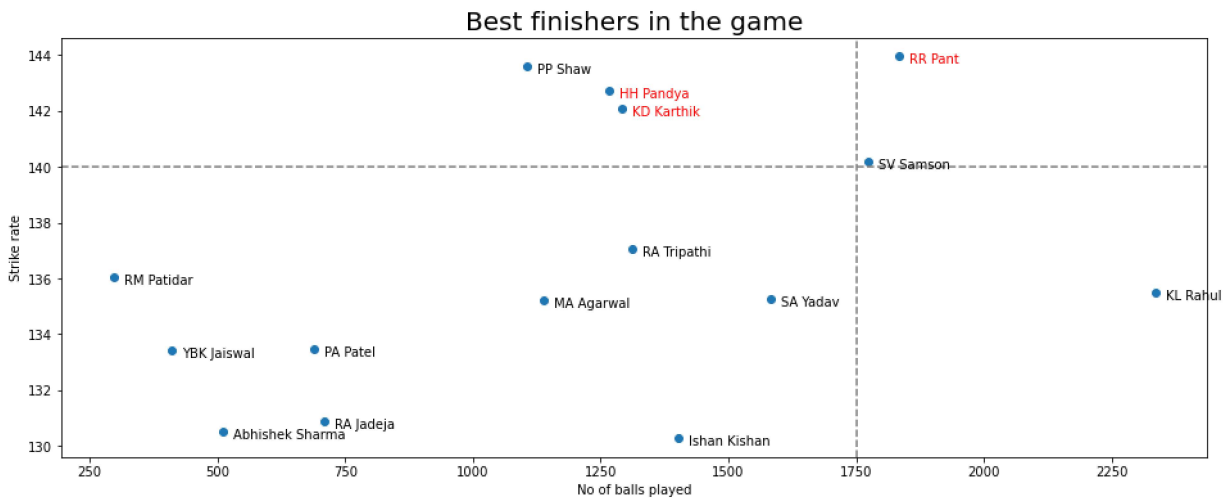


Final Top 4:

1. Ishan Kishan
2. KL Rahul
3. Sanju Samson
4. Shreyas Iyer

Middle Order: Finishers

H Pandya, K Pandya, Pant, DK, Jadeja, S Dube,



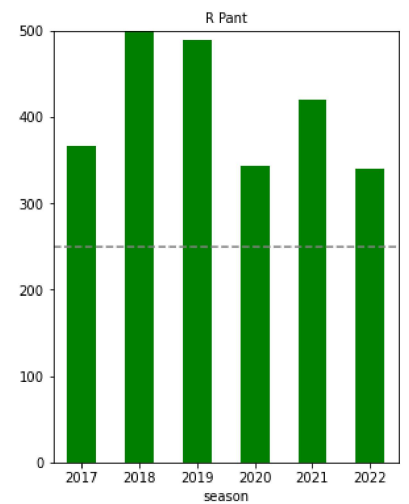
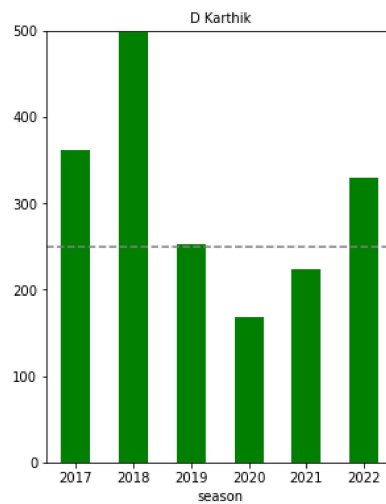
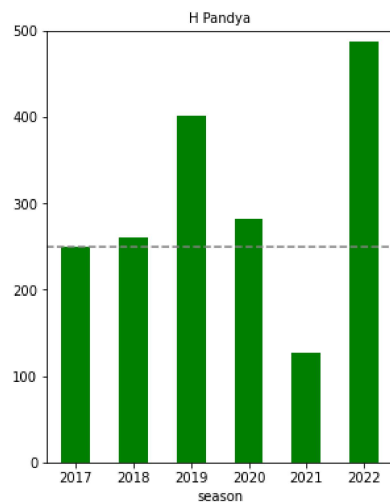
Players with most Strike rate since IPL 2017



Coming to Death overs:

Strike Rates in Death Overs

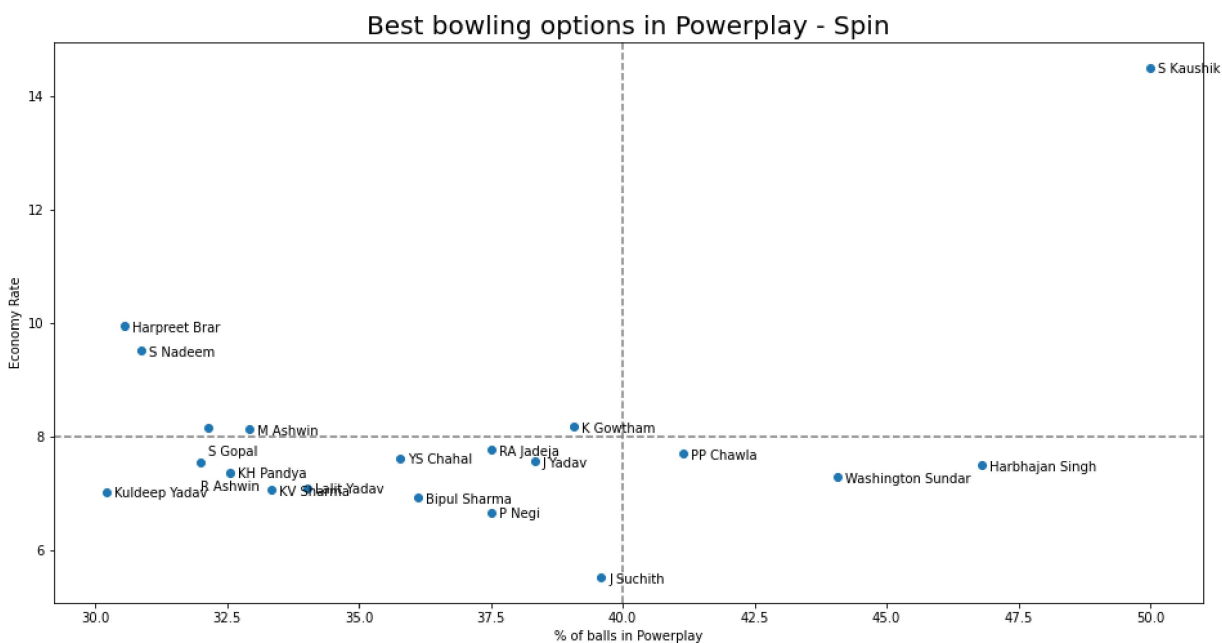
	playerName	strike_rate
0	KL Rahul	194.606
1	RR Pant	193.511
2	SV Samson	189.172
3	KD Karthik	181.545
4	HH Pandya	172.169
5	MS Dhoni	171.454
6	SS Iyer	166.871
7	RA Jadeja	166.398
8	R Tewatia	161.977
9	V Shankar	156.725
10	KH Pandya	154.51
11	AR Patel	153.817
12	AT Rayudu	147.619
13	R Parag	147.399
14	MK Pandey	147.391



Final Top 6:

1. Ishan Kishan
2. KL Rahul
3. Sanju Samson
4. Shreyas Iyer
5. Hardik Pandya
6. Dinesh Karthik (wk)

Lower Middle Order, Spin & Pace options:

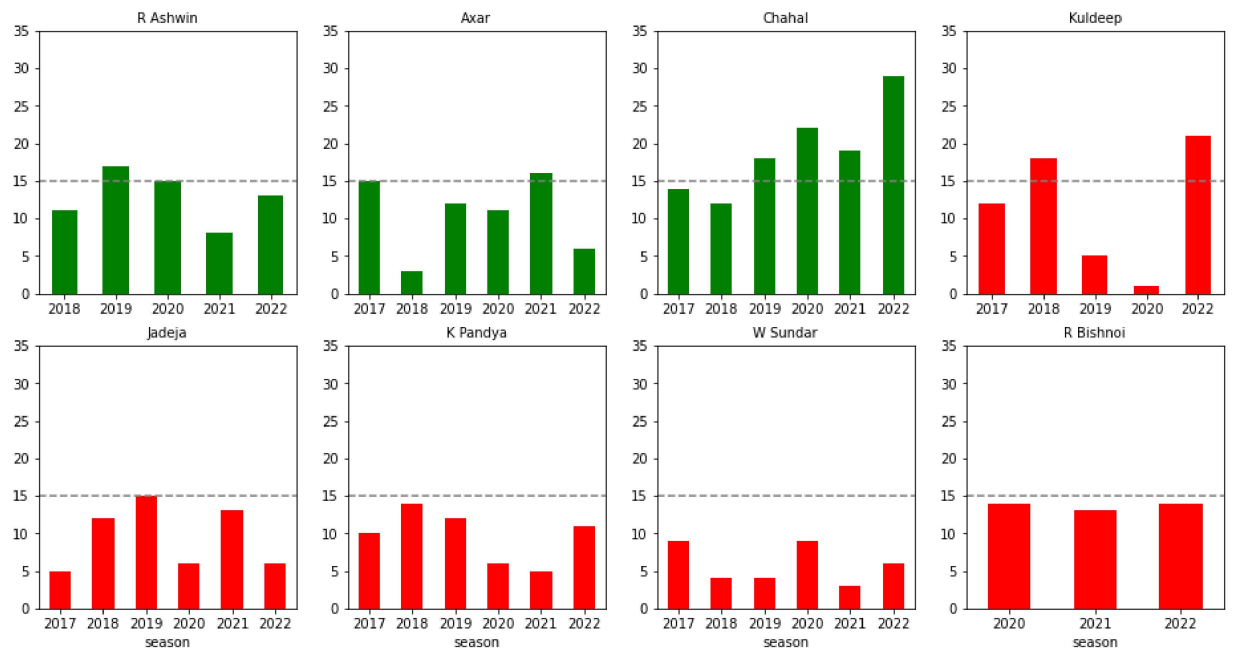


Question on Spinners bowling in Powerplay!

Clues

Most Wickets in Powerplay by Spinner

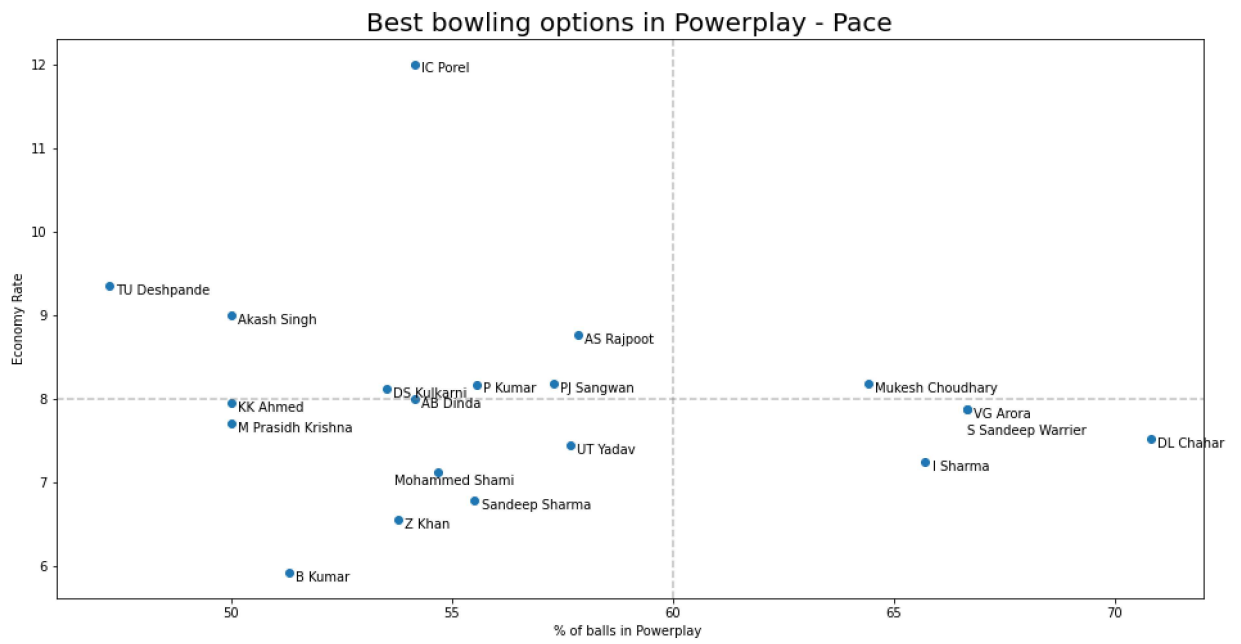
	playerName	wickets
0	R Ashwin	14
1	KH Pandya	13
2	Washington Sundar	12
3	AR Patel	12
4	Harbhajan Singh	12
5	PP Chawla	11
6	YS Chahal	9
7	K Gowtham	8
8	S Gopal	7
9	CV Varun	6



Final Top 8:

1. Ishan Kishan
2. KL Rahul
3. Sanju Samson
4. Shreyas Iyer
5. Hardik Pandya
6. Dinesh Karthik (wk)
7. R Jadeja
8. Chahal

Tail



Most Wickets in Powerplay by Pacer

	playerName	wickets
0	DL Chahar	43
1	UT Yadav	33
2	Mohammed Shami	26
3	JJ Bumrah	25
4	Sandeep Sharma	24
5	B Kumar	21
6	SN Thakur	21
7	Mohammed Siraj	21
8	KK Ahmed	16
9	Avesh Khan	16

Best economic bowlers in the Death Overs



Wickets in Death Overs

	playerName	wickets
0	JJ Bumrah	60
1	Mohammed Shami	44
2	B Kumar	40
3	JD Unadkat	34
4	HV Patel	33
5	SN Thakur	32
6	S Kaul	24
7	Mohammed Siraj	23
8	M Prasidh Krishna	20
9	Arshdeep Singh	20

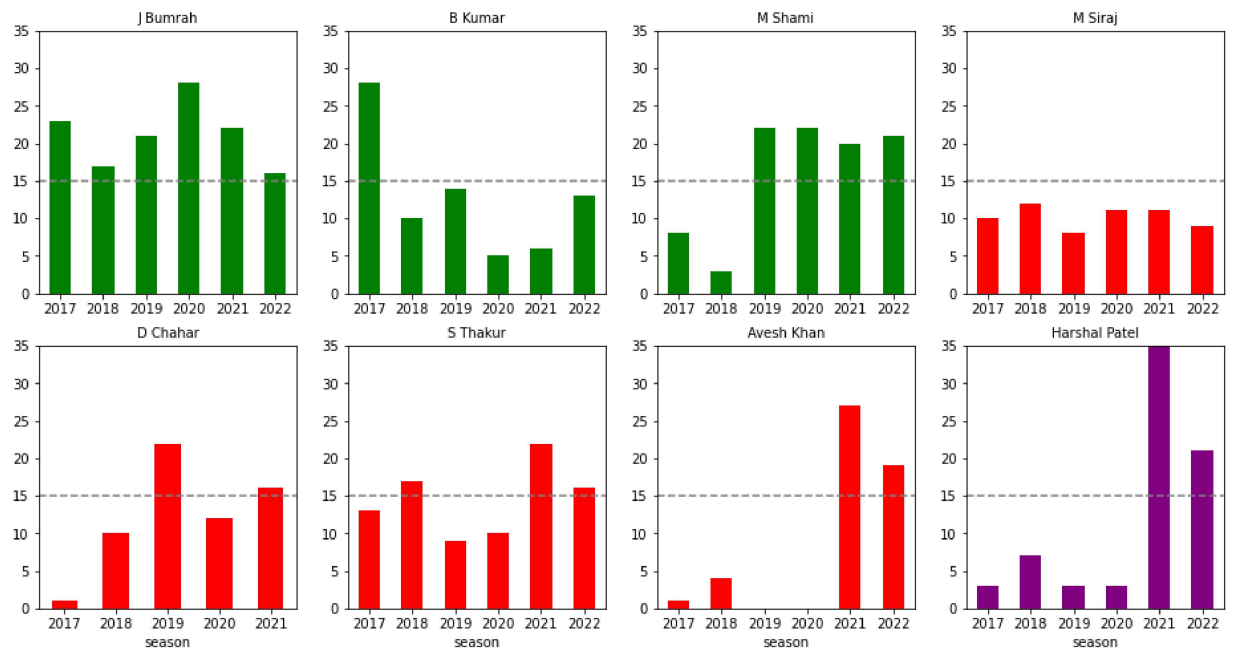
Bumrah walks into the team any day!

Others:

- **D Chahar** - (excellent in PP, decent in Death)
- **B Kumar** - (perfect for swinging conditions, performance against Eng)

- **Shami** - (nail yorkers, 140+)
- **T Natarajan** - (with confidence of Aus tour, injuries, fairly consistent this IPL)
- **M Siraj** - (excellent IPL 2021 season, couldn't replicate in 2022)
- **N Saini** - (high pace, low accuracy, missed out in RR)
- **Shardul, Unadkat, Tyagi, Avesh, Harshal, Arshdeep**

Bowlers Consistency



India's Best XI against England (T20I) :

1. Ishan Kishan
2. KL Rahul
3. Sanju Samson
4. Shreyas Iyer
5. Hardik Pandya
6. Dinesh Karthik (wk)
7. R Jadeja
8. Chahal
9. Harshal Patel
10. Bhuvaneshwar Kumar
11. Jasprit Bumrah

Others:

R Sharma, V Kohli, R Ashwin, R Pant, A Khan, Arshdeep

India's Traditional XI against England (T20I) :

1. Rohit Sharma
2. KL Rahul
3. Virat Kohli
4. Shreyas Iyer
5. Hardik Pandya
6. Dinesh Karthik (wk)
7. R Jadeja
8. Chahal
9. Harshal Patel
10. Bhuvaneshwar Kumar
11. Jasprit Bumrah