

# BILLING REPORT

Payments from: **Week**

Currency: **GBP**

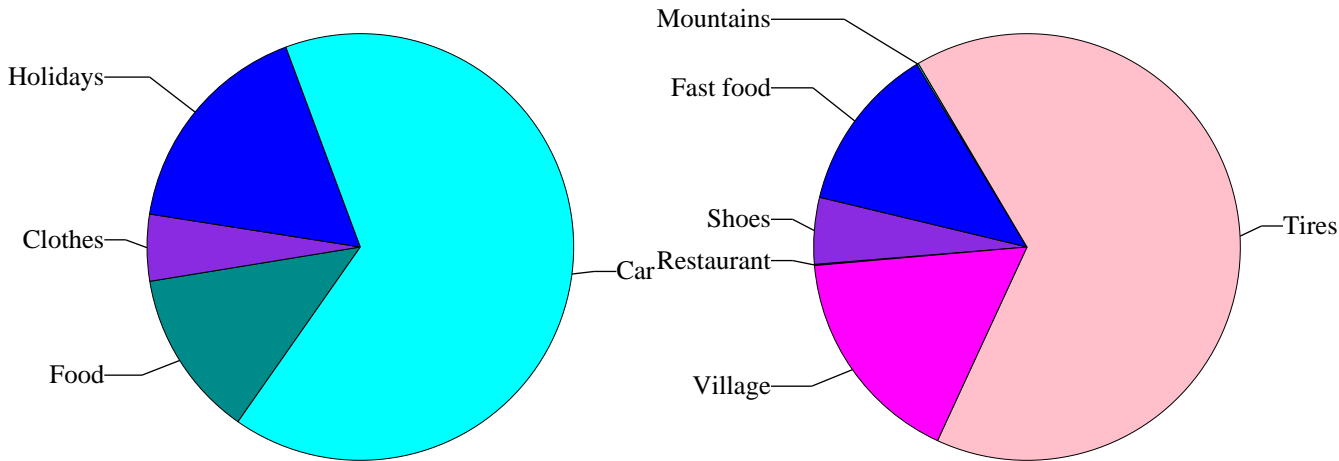
Categories: **All**

Total: **174.27GBP**

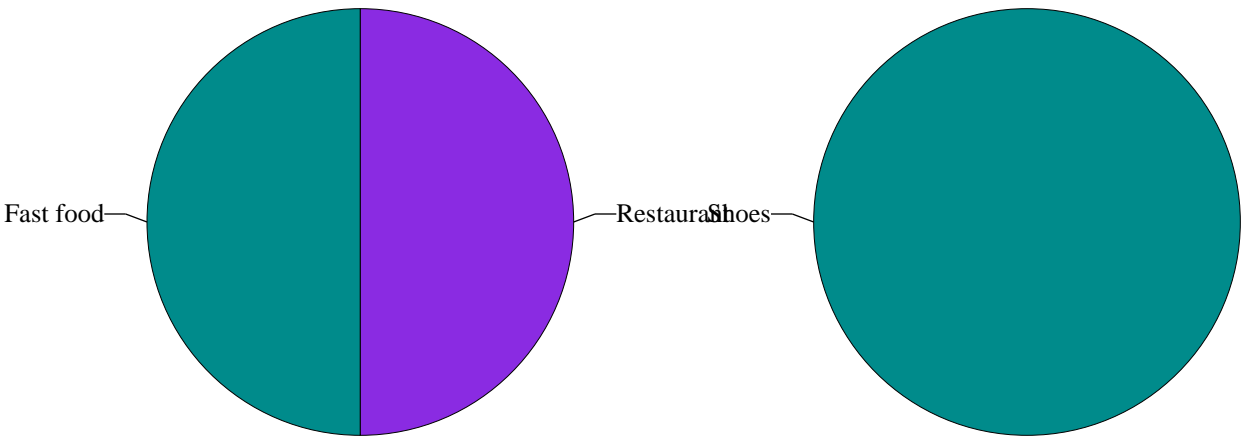
Date	Name	Category	Subcategory	Comment	Value
22/06/2015	Payment 6	Food	Restaurant		0.16
22/06/2015	Payment 31	Clothes	Shoes	Payment Comment 31 Payment Comment 31	8.79
24/06/2015	Payment 27	Food	Fast food	Payment Comment 27	21.98
26/06/2015	Payment 24	Holidays	Mountains		0.23
27/06/2015	New tires	Car	Tires	winter tires	113.97
28/06/2015		Holidays	Village		29.14

# Charts

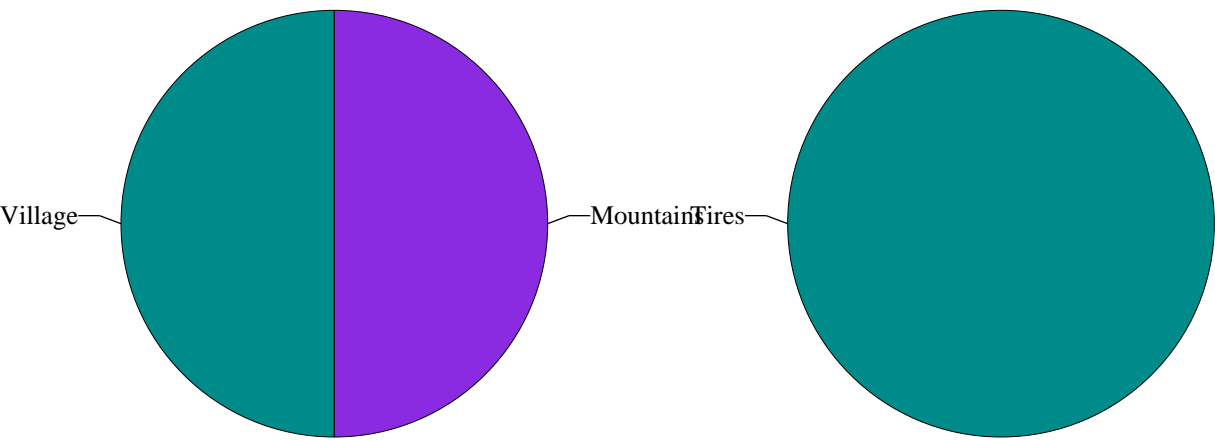
Pie charts for categories and subcategories.



Pie chart for Food and Clothes.



Pie chart for Holidays and Car.



Line Chart for payment amounts in time.

