

# blinkit

India's Last Minute App

## Filter Panel

Outlet Location T... ▾

All ▾

Outlet Size

All ▾

Item Type ▾

All ▾

\$1.20M

TOTAL SALES



\$141

AVERAGE SALES



8523

NO OF ITEMS



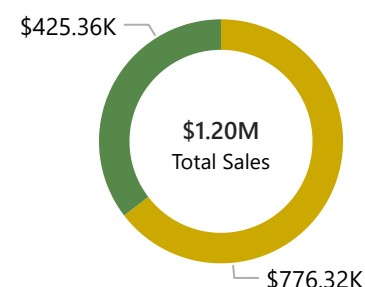
3.9

AVERAGE RATING



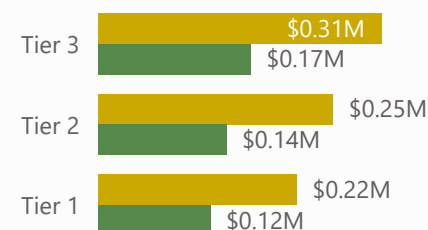
### FAT CONTENT

Item Fa... ● Low Fat ● Regular

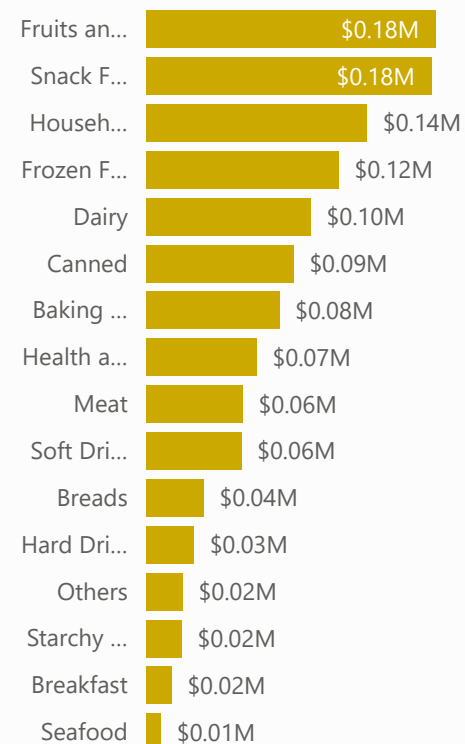


### FAT BY OUTLET

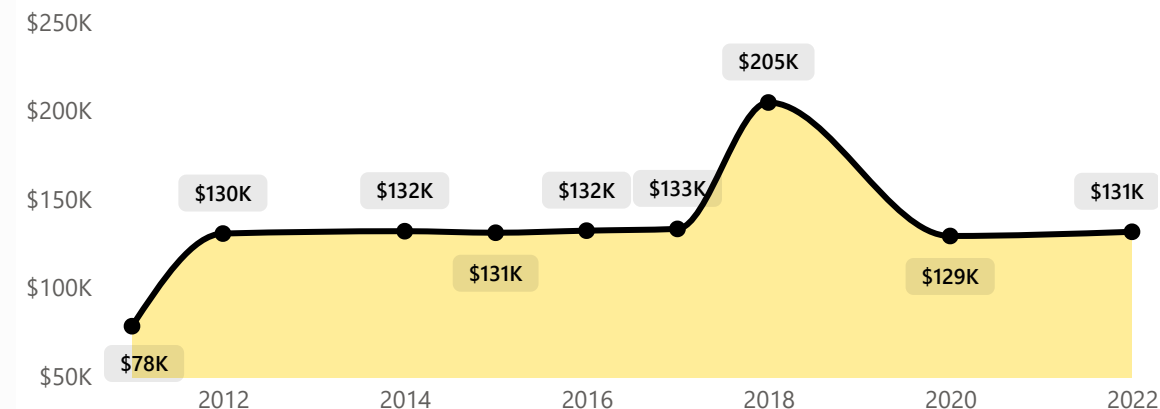
● Low Fat ● Regular



### ITEM TYPE

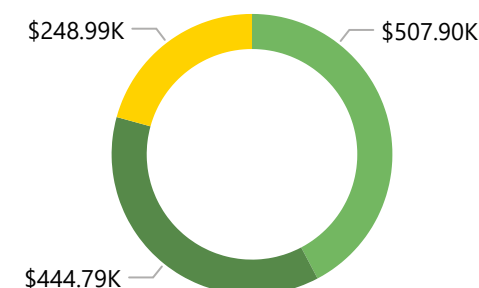


### OULET ESTABILISHMENT

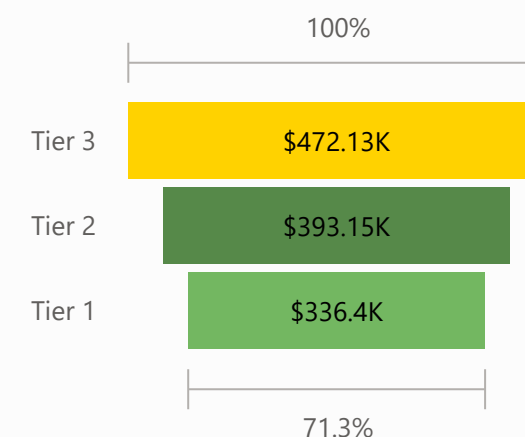


### OUTLET SIZE

Outlet Si... ● Medium ● Small ● High



### OUTLET LOCATION



### OUTLET TYPE

Outlet Type	Total Sales	No. of Items	Avg. Sales	Avg. Rating	Item Visibility
Supermarket Type1	\$788K	5577	\$141	4	338.65
Grocery Store	\$152K	1083	\$140	4	113.57
Supermarket Type3	\$131K	935	\$140	4	54.80
Supermarket Type2	\$131K	928	\$142	4	56.62