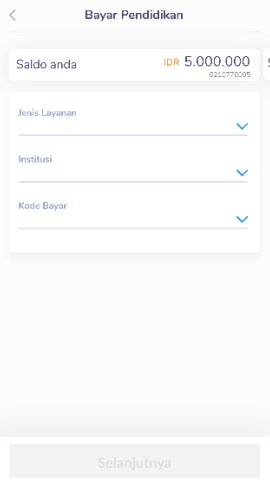
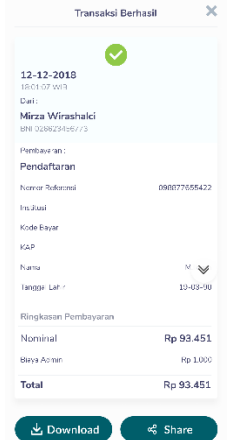

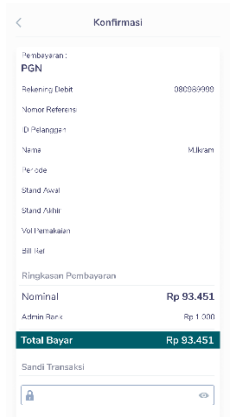
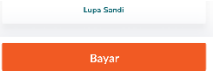
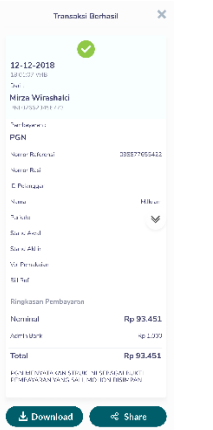
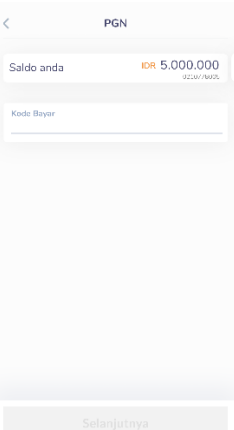
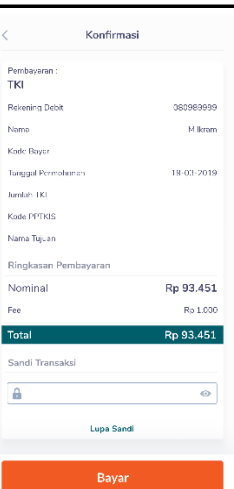
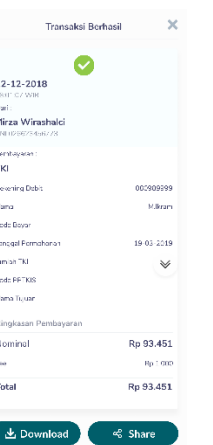
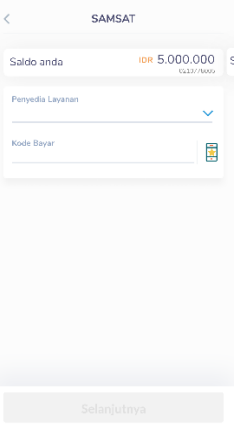
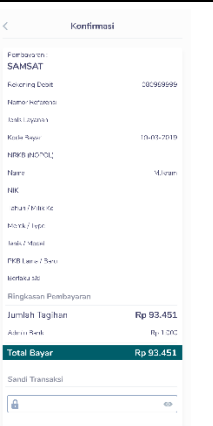


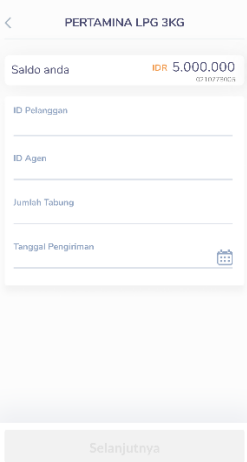
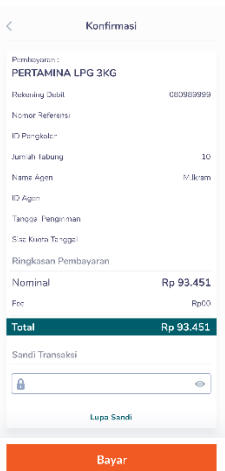
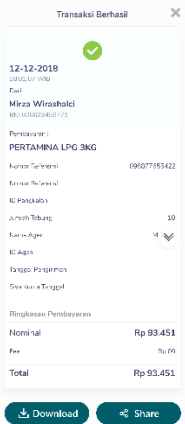
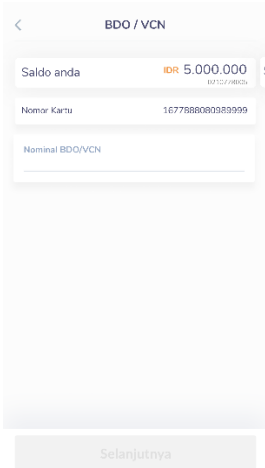
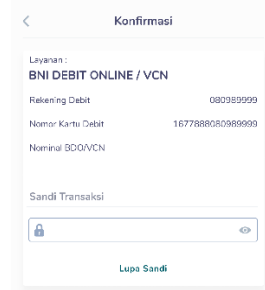


Project UI/UX Mobile Banking

Font	Nunito
Asset	We Have Asset in PNG Include in attachment. But will invite in Figma.com
Gitlab	We use gitlab. And will invite
Page Animation	Make when go to next page, page will slide left to right. And previous, will slide right to left

No	Feature	Page Name	Image	Action	Result	Notes	End Date
1	Pendidikan	Insert Data Page	<div>1. </div>	"Saldo anda" box can be slide	Make three box with different number ("5.000.000")		
				When "Selanjutnya" button click	Go to Confirmation Page		
				When "Jenis Layanan", "Institusi", "Kode Bayar" edittext not filled	"Selanjutnya" Button disable		
				When "Jenis Layanan", "Institusi", "Kode Bayar" edittext filles	"Selanjutnya" Button enable and background change orange		
				"Selanjutnya" Button always floating in bottom page			
		Confirmation Page	<div>2. </div>	When "arrow-left" button click	back to Insert Data Page		
				Form/Edittext input type is password. and have toggle password visibility			
				When "Bayar" button click	Go to Succes Page		
				"Bayar" Button always floating in bottom page			
		Succes Page	<div>3. </div>	"Download" Button and "Share" Button always floating in bottom page			
2	PGN	Insert Data Page	<div>1. </div>	"Saldo anda" box can be slide	Make three box with different number ("5.000.000")		
				When "Selanjutnya" button click	Go to Confirmation Page		
				When "ID Pelanggan" edittext not filled	"Selanjutnya" Button disable		
				When "ID Pelanggan" edittext is filled	"Selanjutnya" Button enable and background change orange		
				"Selanjutnya" Button always floating in bottom page			
		Confirmation Page	<div>2. </div>	When "arrow-left" button click	back to Insert Data Page		
				Form/Edittext input type is password. and have toggle password visibility			
				When "Bayar" button click	Go to Succes Page		
				"Bayar" Button always floating in bottom page			

							
		Succes Page	3. 	"Download" Button and "Share" Button always floating in bottom page			
3	TKI	Insert Data Page	1. 	"Saldo anda" box can be slide	Make three box with different number ("5.000.000")		
				When "Selanjutnya" button click	Go to Confirmation Page		
				When "Kode Bayar" edittext not filled	"Selanjutnya" Button disable		
				When "Kode Bayar" edittext is filled	"Selanjutnya" Button enable and background change orange		
				"Selanjutnya" Button always floating in bottom page			
		Confirmation Page	2. 	When "arrow-left" button click	back to Insert Data Page		
				Form/Edittext input type is password. and have toggle password visibility			
				When "Bayar" button click	Go to Succes Page		
				"Bayar" Button always floating in bottom page			
		Succes Page	3. 	"Download" Button and "Share" Button always floating in bottom page			
4	SAMSAT	Insert Data Page	1. 	"Saldo anda" box can be slide	Make three box with different number ("5.000.000")		
				When "Selanjutnya" button click	Go to Confirmation Page		
				When "Kode Bayar" edittext not filled	"Selanjutnya" Button disable		
				When "Kode Bayar" edittext is filled	"Selanjutnya" Button enable and background change orange		
				"Selanjutnya" Button always floating in bottom page			
		Confirmation Page	2. 	When "arrow-left" button click	back to Insert Data Page		
				Form/Edittext input type is password. and have toggle password visibility			
				When "Bayar" button click	Go to Succes Page		
				"Bayar" Button always floating in bottom page			

							
		Succes Page	3. 	"Download" Button and "Share" Button always floating in bottom page			
5	Pertamina LPG	Insert Data Page	1. 	"Saldo anda" box can be slide	Make three box with different number ("5.000.000")		
				When "Selanjutnya" button click	Go to Confirmation Page		
				When "ID Pelanggan", "ID Agen", "Jumlah Tabung" editttext not filled	"Selanjutnya" Button disable		
				When "ID Pelanggan", "ID Agen", "Jumlah Tabung" ediitttext is filled	"Selanjutnya" Button enable and background change orange		
				When "Tanggal Pengiriman" edittext click	Show Native DatePicker		
				"Selanjutnya" Button always floating in bottom page			
		Confirmation Page	2. 	When "arrow-left" button click	back to Insert Data Page		
				Form/Edittext input type is password. and have toggle password visibility			
				When "Bayar" button click	Go to Succes Page		
				"Bayar" Button always floating in bottom page			
		Succes Page	3. 	"Download" Button and "Share" Button always floating in bottom page			
6	BNI VCN Online	Insert Data Page	1. 	"Saldo anda" box can be slide	Make three box with different number ("5.000.000")		
				When "Selanjutnya" button click	Go to Confirmation Page		
				When "Nominal BDO/VCN" ediittext not filled	"Selanjutnya" Button disable		
				When "Nominal BDO/VCN" ediittext is filled	"Selanjutnya" Button enable and background change orange		
				"Selanjutnya" Button always floating in bottom page			
		Confirmation Page	2. 	When "arrow-left" button click	back to Insert Data Page		
				Form/Edittext input type is password. and have toggle password visibility			
				When "Bayar" button click	Go to Succes Page		
				"Bayar" Button always floating in bottom page			

