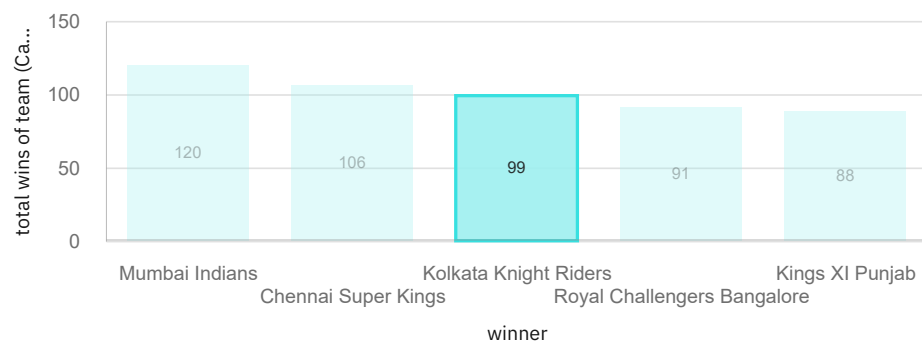
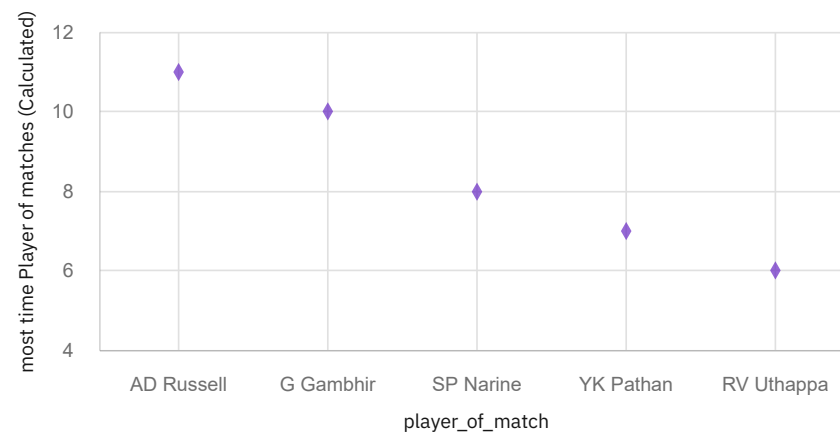


Tab 1

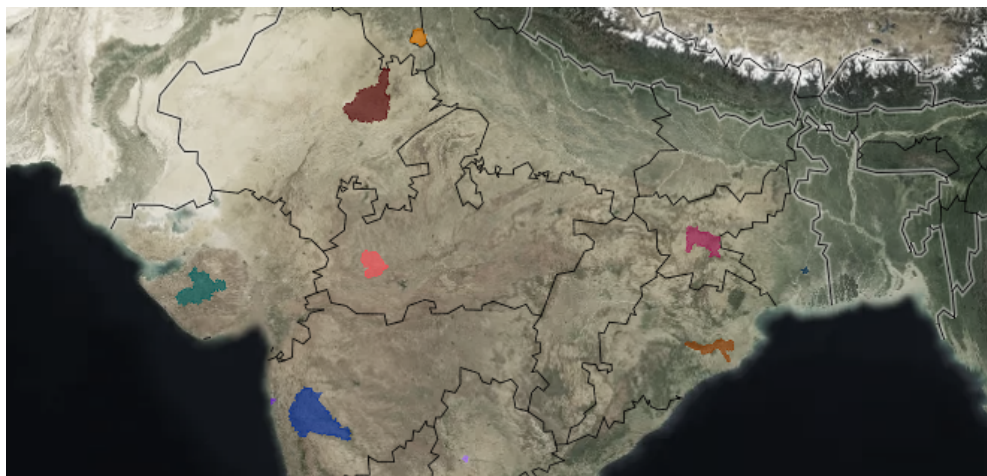
Top 5 teams won matches



Most player of matches



No of matches hosted in each region



© Mapbox (<https://www.mapbox.com/about/maps/>) © OpenStreetMap (<http://www.openstreetmap.org/about/>)
Improve this map (<https://www.mapbox.com/map-feedback/>) © Maxar (<https://www.maxar.com/>)




Tab 2

No of matches each team won in each year

seasons	2008	2009	2010	2011
Chennai Super Ki...	9	8	9	
Deccan Chargers	2	9	8	
Delhi Capitals	not played	not played	not played	
Delhi Daredevils	7	10	7	
Gujarat Lions	not played	not played	not played	
Kings XI Punjab	10	7	4	
Kochi Tuskers Ke...	not played	not played	not played	
Kolkata Knight Ri...	6	3	7	
Mumbai Indians	7	5	11	
Pune Warriors	not played	not played	not played	
Rajasthan Royals	13	6	6	
Rising Pune Supe...	not played	not played	not played	
Rising Pune Supe...	not played	not played	not played	
Royal Challenger...	4	9	8	

on field umpire 1 with maximum number of matches



Tab 3

Team won most matches with bat first

