



Guide to Air Quality Index Categories

GOOD	MODERATE	UNHEALTHY FOR SENSITIVE GROUPS	UNHEALTHY	VERY UNHEALTHY	HAZARDOUS
0-50	51-100	101-150	151-200	201-300	301-500

Beware Before Going Out !

An air quality index is a scale used to show how polluted the air is, along with the risks associated with each rating. AQI depends on the $PM_{2.5}$ value of your city.


Drop your city name below !


Predict

Air Quality Index Prediction







127.0.0.1:5000

GmailYouTubeMapsLoading... - CodeSa...GoogleGitHub - codejay41...GitHub - smit-smr/...Data Analysis with...

Air Quality Index Predictor



Guide to Air Quality Index Categories


					
GOOD	MARGINAL	UNHEALTHY FOR SENSITIVE GROUPS	UNHEALTHY	VERY UNHEALTHY	HAZARDOUS
0-50	51-100	101-150	151-200	201-300	301-500

Beware Before Going Out !

An air quality index is a scale used to show how polluted the air is, along with the risks associated with each rating. AQI depends on the $PM_{2.5}$ value of your city.

Drop your city name below ↓

Value Of $PM_{2.5}$ in **Thane** is 38.9



UNHEALTHY