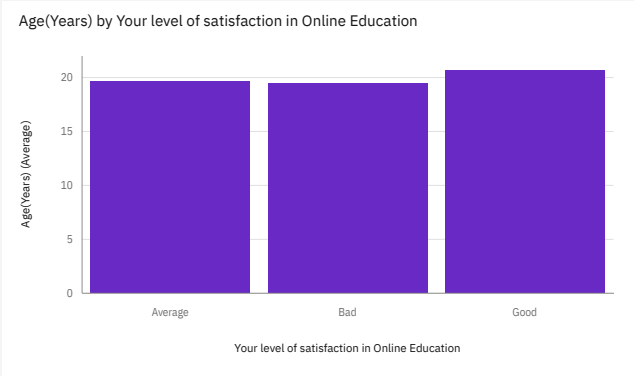
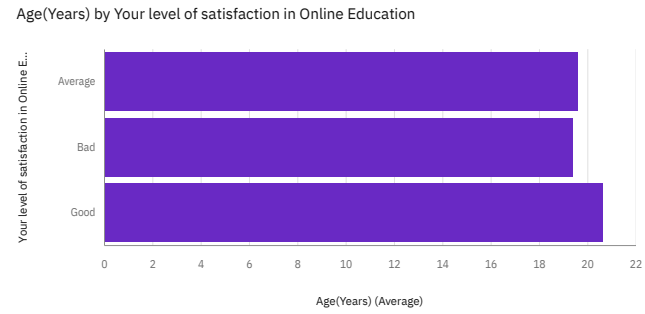


Analyse the Effect of Online Education

Age(Years) by Your level of satisfaction in Online Education



Internet facility in your locality by Your level of satisfaction in Online Education



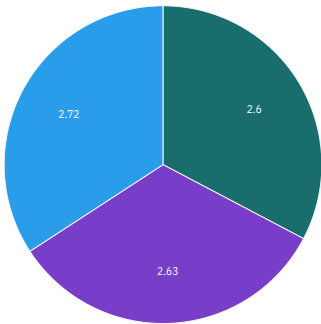
Time spent on social media (Hours) by Device type used to attend classes

- Time spent on social media (Hours) by Device type used to attend classes

Time spent on social media (Hours) by Device type used to attend classes

Device type used to attend classes

Laptop Desktop Mobile



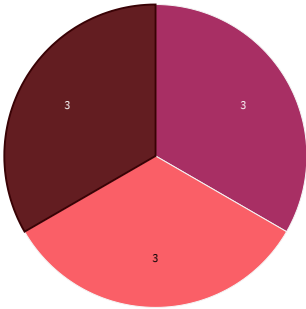
Device type used to attend classes by Your level of satisfaction in Online Education

- Device type used to attend classes by Your level of satisfaction in Online Education

Device type used to attend classes by Your level of satisfaction in Online Education

Your level of satisfaction in Online Education

Average Good Bad



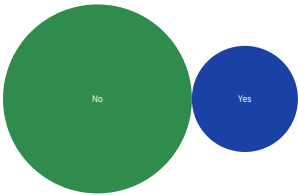
Are you involved in any sports? colored by Are you involved in any sports? sized by Performance in online

- Are you involved in any sports? colored by Are you involved in any sports? sized by Performance in online

Are you involved in any sports? colored by Are you involved in any sports? sized by Performance in online

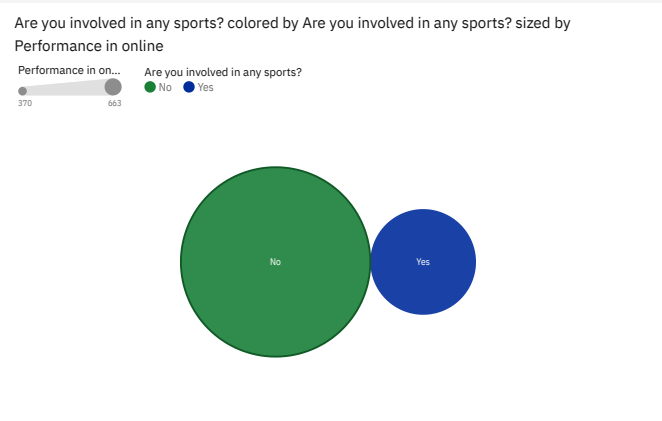
Performance in on...
2,487 4,430

Are you involved in any sports?
No Yes



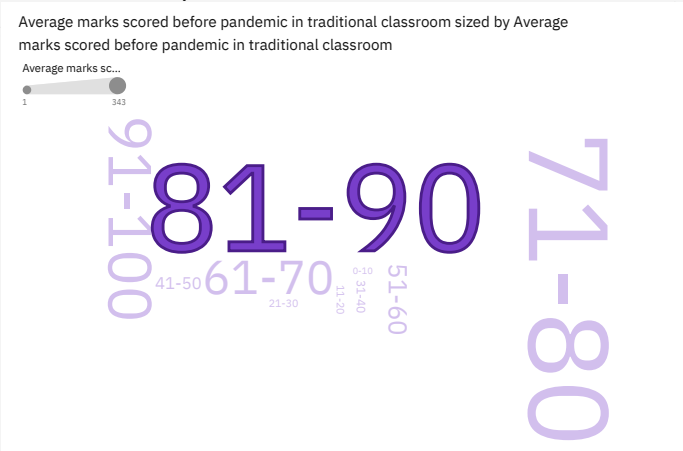
Are you involved in any sports? colored by Are you involved in any sports? sized by Performance in online

- Are you involved in any sports? colored by Are you involved in any sports? sized by Performance in online

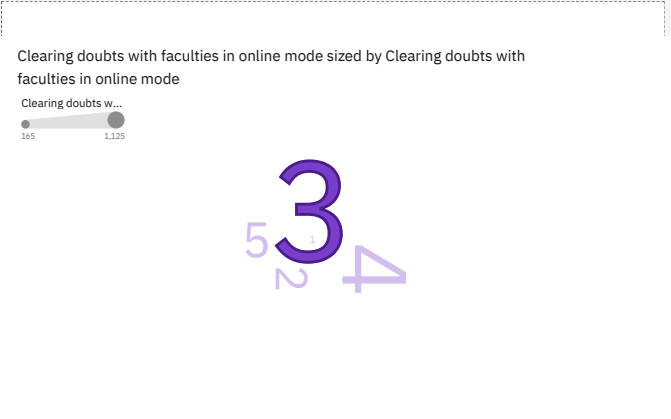


Average marks scored before pandemic in traditional classroom sized by Average marks scored before pandemic in traditional classroom

- Average marks scored before pandemic in traditional classroom sized by Average marks scored before pandemic in traditional classroom



Clearing doubts with faculties in online mode sized by Clearing doubts with faculties in online mode



Internet facility in your locality, Economic status, Home Location and Performance in online

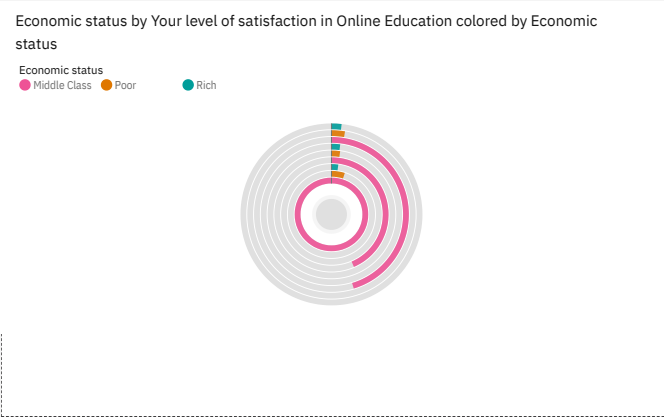
- Internet facility in your locality, Economic status, Home Location and Performance in online

Internet facility in your locality, Economic status, Home Location and Performance in online

Home Location	Economic status	Performance in online	Internet facility in your loc...
Rural	Middle Class	6.72	3.21
	Poor	6.49	2.86
	Rich	9	4.67
Summary		6.72	3.18
Urban	Middle Class	6.68	3.78
	Poor	6.07	3.14
	Rich	7.11	4.63
Summary		6.68	3.8
Summary		6.7	3.59

Economic status by Your level of satisfaction in Online Education colored by Economic status

- Economic status by Your level of satisfaction in Online Education colored by Economic status



Performance in online by Your level of satisfaction in Online Education colored by Performance in online

- Performance in online by Your level of satisfaction in Online Education colored by Performance in online

