

Analysis of Online Education

System

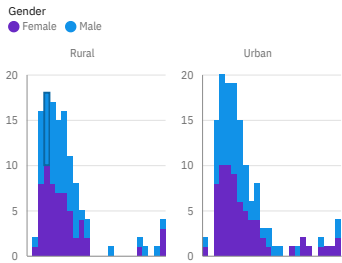
Click to edit title

- This graph shows the study time of different age group students and no of female candidates with male , in rural and urban areas .

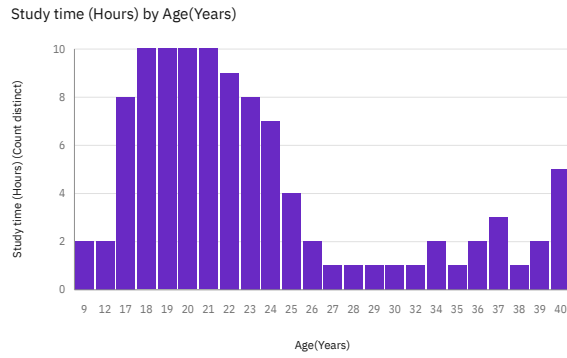


Drag and drop fields
build a visualization

Study time (Hours) by Age(Years) colored by Gender

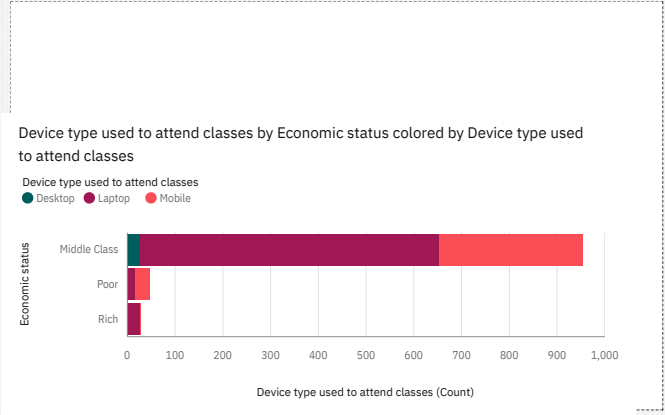


-



Click to edit title

- There are three type of devices for study purpose.The graph depicts that the middle class families can afford to use laptops, less desktops devices .



Internet facility in the locality

- The consumption of internet in urban areas compared to the rural areas .

