




Revenue by Sub-Category colored by Sub-Category

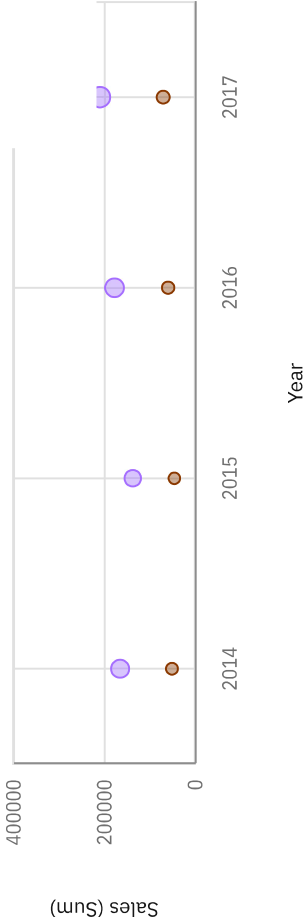
Sub-Category  
Accessories   Machines   Phones   Storage



Year by Sales colored by Category and sized by Sales

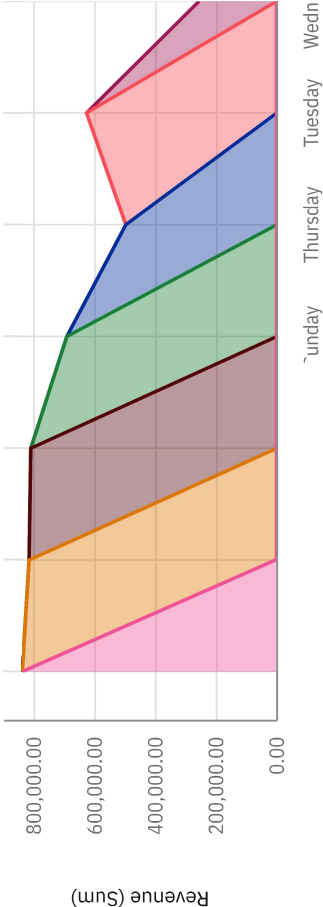
Sales (Sum)  
45048.248   208831.423

Category  
Office Supplies   Technology



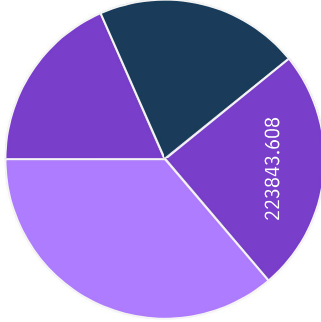
Revenue by Day of the week colored by Day of the week

Day of the week  
Friday   Monday   Saturday   Sunday   Thursday   Tuesday   Wednesday



Sales by Sub-Category

Sub-Category  
Accessories   Machines   Storage   Phones



Sub-Category

17

Sub-Category

Category



Category

City, Category

531

Sales by Sub-Category



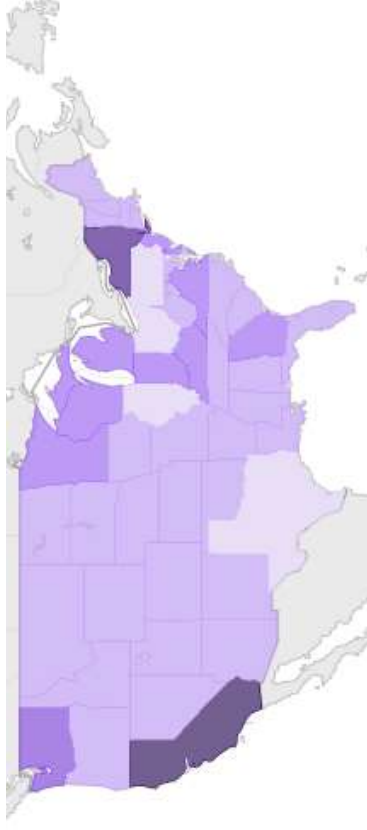
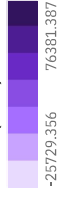
## Profit for State regions

### Profit by Region

Region



Profit (Sum)



© Mapbox © OpenStre

