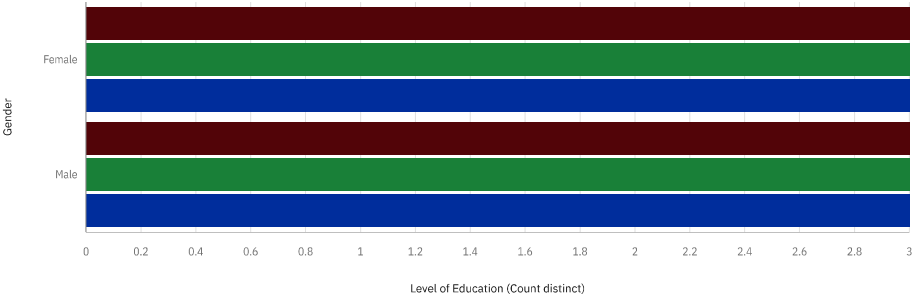


# Click to edit title

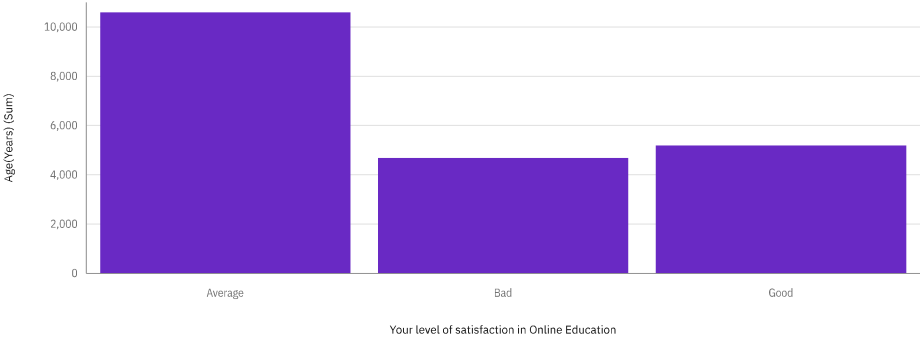
Level of Education by Gender colored by Sleep time (Hours)

Sleep time (Hours)  
6 7 8



Click to edit title

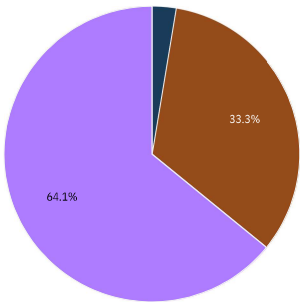
Age(Years) by Your level of satisfaction in Online Education



# Click to edit title

Time spent on social media (Hours) by Device type used to attend classes

Device type used to attend classes  
Desktop Mobile Laptop



# Click to edit title

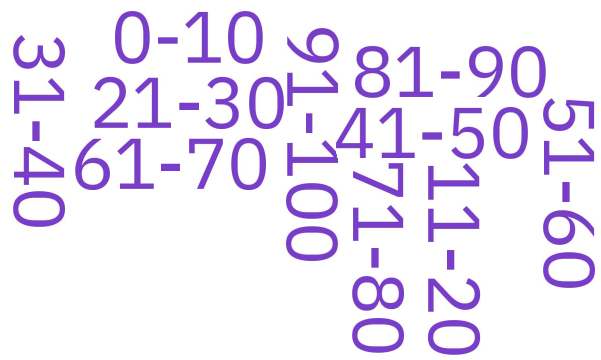
Engaged in group studies? colored by Engaged in group studies? sized by Performance in online

Performance in on... Engaged in group studies?  
2,899 4,018 No yes



# Click to edit title

Average marks scored before pandemic in traditional classroom



# Click to edit title


Economic status, Home Location and Performance in online

Economic status	Home Location	Performance in online
Middle Class	Rural	2,124
	Urban	4,262
Summary		6,386
Poor	Rural	227
	Urban	85
Summary		312
Rich	Rural	27
	Urban	192
Summary		219
Summary		6,917

# Click to edit title

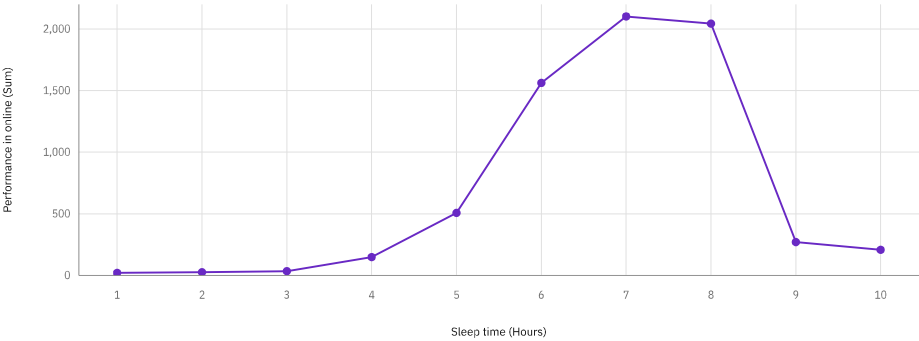
Economic status by Performance in online colored by Home Location

Home Location  
● Rural ● Urban



# Click to edit title

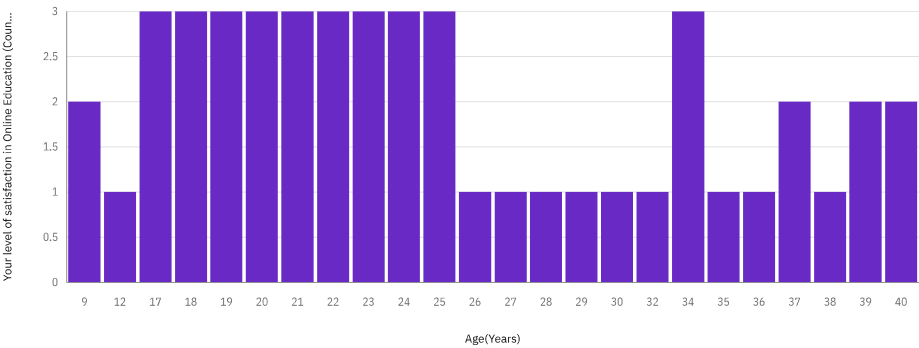
Performance in online by Sleep time (Hours)





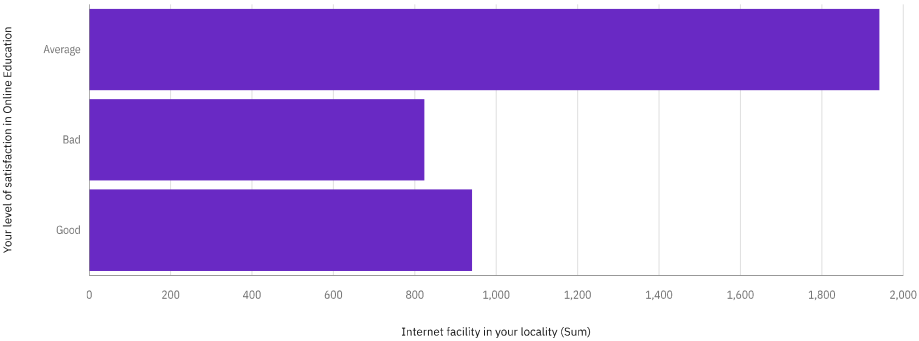
# Click to edit title

Your level of satisfaction in Online Education by Age(Years)



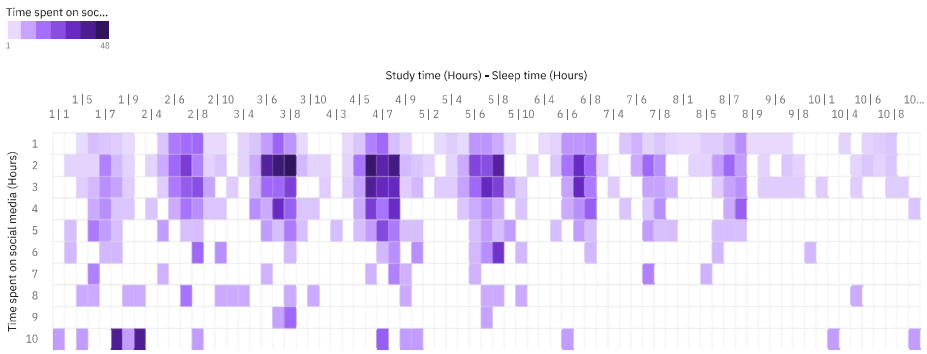
# Click to edit title

Internet facility in your locality by Your level of satisfaction in Online Education



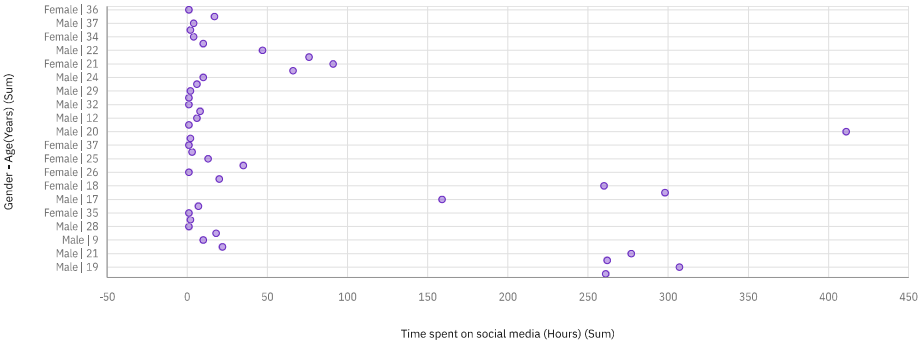
# Click to edit title

Time spent on social media (Hours) by Time spent on social media (Hours), Study time (Hours) and Sleep time (Hours)



# Click to edit title

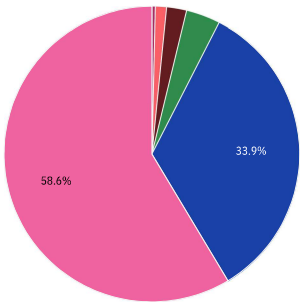
Time spent on social media (Hours) by GenderAge(Years)



# Click to edit title

Family size by Home Location and Economic status

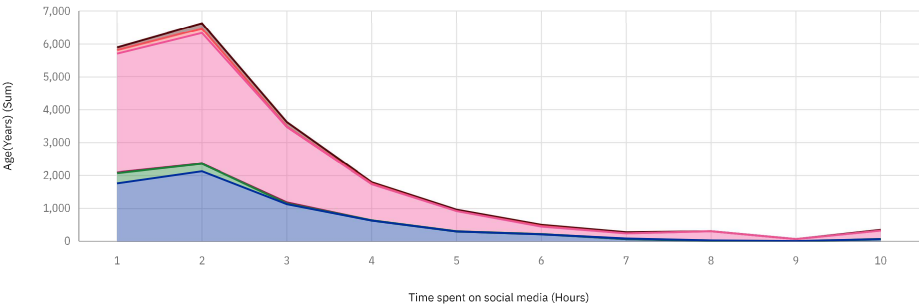
Home Location - Economic status  
Rural | Rich    Urban | Poor    Urban | Rich    Rural | Poor    Rural | Middle Class    Urban | Middle Class



# Click to edit title

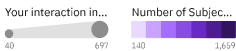
Age(Years) by Time spent on social media (Hours) colored by Home Location and Economic status

Home Location - Economic status  
● Rural | Middle Class ● Rural | Poor ● Rural | Rich ● Urban | Middle Class ● Urban | Poor ● Urban | Rich



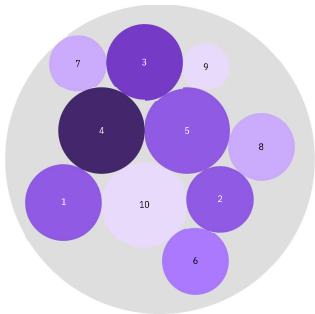
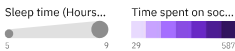
# Click to edit title

Performance in online colored by Number of Subjects sized by Your interaction in online mode



# Click to edit title

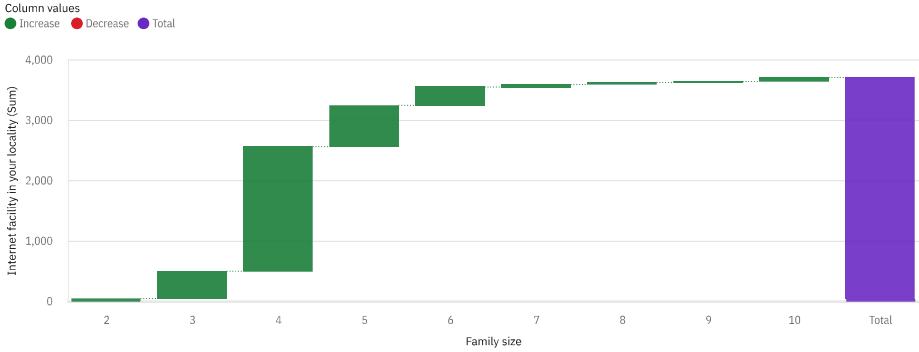
Study time (Hours) hierarchy colored by Time spent on social media (Hours) and sized by Sleep time (Hours)





Click to edit title

Internet facility in your locality for Family size



# Click to edit title

Gender, Are you involved in any sports?, Economic status and Age(Years)

Are you involved in any sports?	Gender	Age(Years)	Economic status
No	Female	96	Rich
		321	Poor
		5,925	Middle Class
	Summary	6,342	
	Male	80	Rich
		419	Poor
		6,248	Middle Class
	Summary	6,747	
Summary		13,089	
	Female	50	Poor
		196	Rich

# Click to edit title



# Click to edit title

Level of Education by Age(Years) colored by Gender

