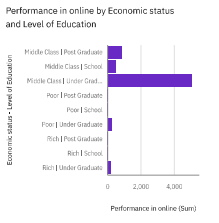
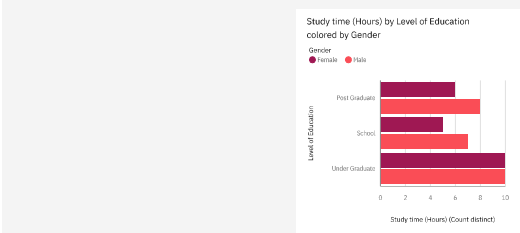
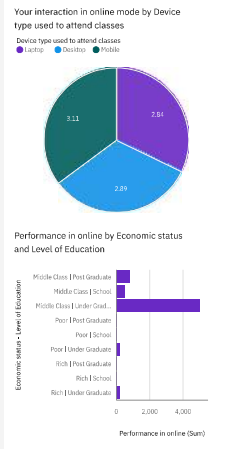


Tab 1



Family size for Level of Education and Home Location

Family size	Post Graduate	School	Ur
Rural	115	28	
Urban	127	47	
Summary	242	75	

Tab 2

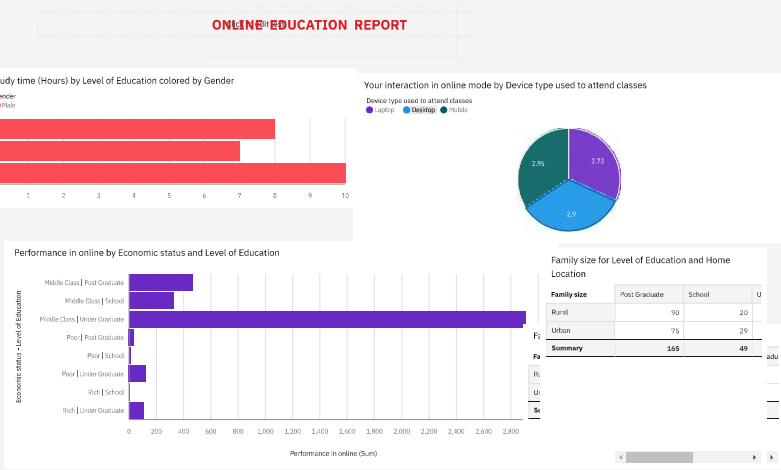
Average marks scored before pandemic in traditional classroom

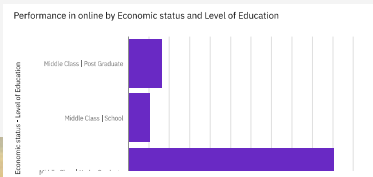
9

Average marks scored before pandemic in traditional classroom

Your Interactivity in Action: Power by Data's "Non-Linear" Dashboard

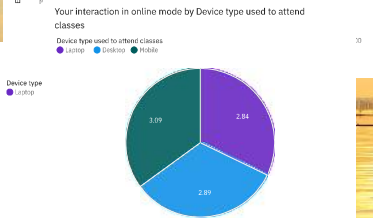






Study time (Hours) by Level of Education colored by Gender

Gender
Female Male



Family size for Level of Education and Home Location

Family size	Post Graduate	School	Under Graduate	Summary
Rural	106	24	570	700
Urban	120	47	467	634
Summary	226	71	1,037	1,334

